El Paso County, Colorado

Summary Report: Felony and Misdemeanor Cases

District Court and County Court

Project Overview

The goal of the ECCM project is to discover, document, and disseminate effective criminal case management practices in state trial courts to help reduce delay and cost and improve the quality of justice. More than 90 courts are participating. Case-level information from the most recent 12-month period available was collected from each court for disposed felony and/or misdemeanor cases.

Case Types

Cases were classified into a set of case types determined by the most serious charge at filing. In order of severity, the case types are:

- Homicide (e.g., murder, manslaughter)
- Person offense (e.g., assault, robbery)
- Property offense (e.g., burglary, larceny)
- Drugs (e.g., manufacture, sale, use)
- Weapons (e.g., illegal possession)
- Driving While Intoxicated (e.g., DUI)
- Other motor vehicle (e.g., reckless driving)
- Legal process (e.g., bail, probation violation)
- Public order (e.g., disorderly conduct, vagrancy)
- Other felony/other misdemeanor

Case Counting Rules

A case is defined as a single defendant and all charges arising from a single incident. The data set includes a single record for each case. For cases involving multiple charges against a single defendant, the data was condensed to produce a single record based on the most serious charge at filing and disposition.

Active Time to Disposition

The recommended measure of case processing time excludes those time periods over the life of a case where the case is out of court control and no progress can be made (inactive time). For criminal cases this typically arises when a defendant fails to appear in court. When possible, we show active time to disposition, calculated by subtracting the inactive time from the total case processing time.

El Paso Court Description

Population of County (2015): 674,471

Population Rank: 98th largest by population of the 3,142 U.S. counties Type of Court & Data Available: Two-tier/Felony and Misdemeanor data Judge Selection: Gubernatorial appointment - Retention election (both tiers)

Measuring Case Processing Time using the National Model Time Standards

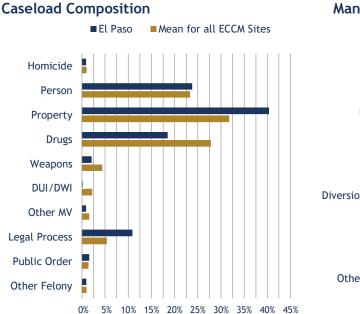
Felonies 90% within 180 days 98% within 365 days Misdemeanors 90% within 90 days 98% within 180 days Time standards set expectations for timely case processing and provide a benchmark for assessing court performance. The **National Model Time Standards** (NCSC, 2011) for felony and misdemeanor cases are used here to provide time goals for resolving 90% and 98% of cases. In addition, the *mean* (average) and *median* (midpoint) days to disposition give insight into the more typical time taken to resolve cases. The *overall mean* for all ECCM sites is also included for comparison. When the % of cases within 90/180/365 days are the same, only one value is shown.

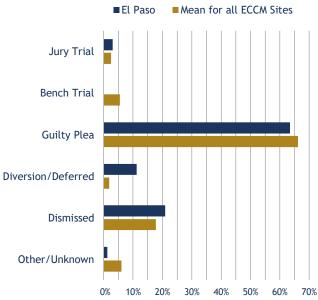


El Paso County, Colorado District Court - Felony Cases



Total Felony Cases: 5,801

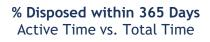


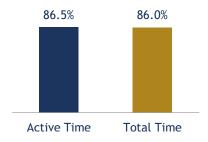


Manner of Disposition

Active Time from Filing to Disposition All ECCM Sites in Colorado

County/Site	<u>Total Cases</u>	% within <u>180 days</u>	% within <u>365 days</u>	Mean # <u>of days</u>	Median # <u>of days</u>
Adams	3,713	58 %	85 %	225	148
Arapahoe	2,979	41%	73%	351	223
Boulder	1,789	70%	91 %	213	112
Douglas	705	48 %	80%	306	188
El Paso	5,801	61%	87 %	236	138
Jefferson	3,428	54%	87 %	287	168
Larimer	1,795	73%	93 %	174	109
Mean for all ECCM Sites	3,676	63 %	86%	213	135





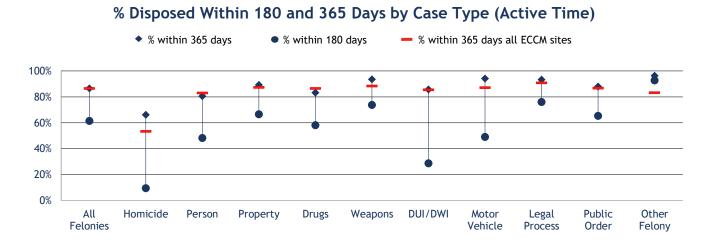




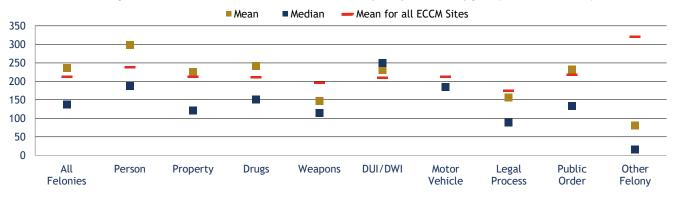
El Paso County, Colorado District Court - Felony Cases



Total Felony Cases: 5,801

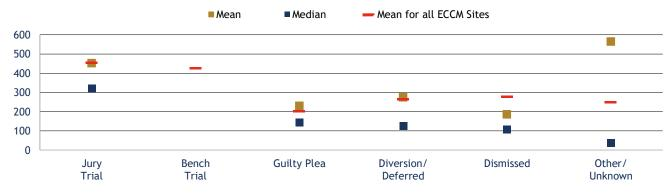


Disposed Cases: Mean and Median Days by Case Type (Active Time)



Note: Homicide mean = 383; median = 304. Mean for all ECCM sites = 468.

Mean and Median Days by Manner of Disposition (Active Time)



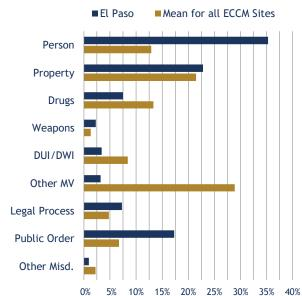


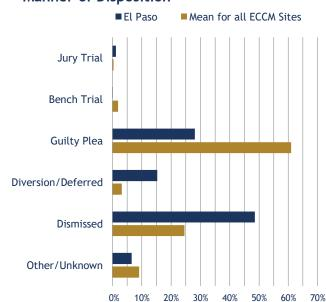
El Paso County, Colorado County Court - Misdemeanor Cases



Total Misdemeanor Cases: 7,710

Caseload Composition

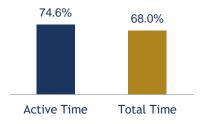




Active Time from Filing to Disposition All ECCM Sites in Colorado

County/Site	<u>Total Cases</u>	% within <u>90 days</u>	% within <u>180 days</u>	Mean # <u>of days</u>	Median # <u>of days</u>
Adams	5,977	50%	72 %	192	91
Arapahoe	3,669	37%	67 %	181	123
Boulder	2,079	55%	84%	118	75
Douglas	2,147	52 %	80%	127	84
El Paso	7,710	41 %	75%	150	110
Jefferson	5,714	56 %	85 %	118	79
Larimer	3,311	58 %	87 %	110	74
Mean for all ECCM Sites	12,186	52 %	75%	158	91

% Disposed within 180 Days Active Time vs. Total Time





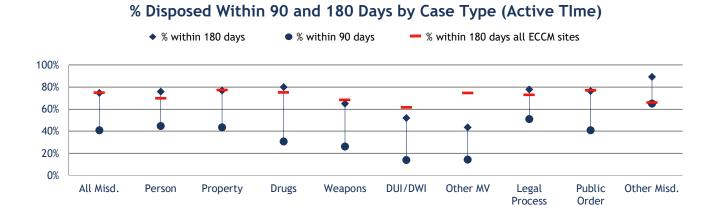


Manner of Disposition

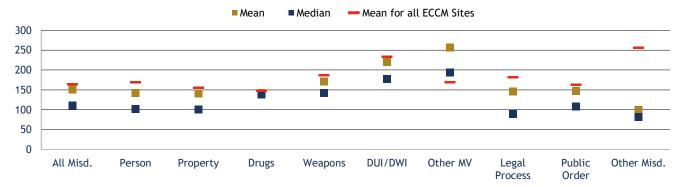
El Paso County, Colorado County Court - Misdemeanor Cases



Total Misdemeanor Cases: 7,710



Disposed Cases: Mean and Median Days by Case Type (Active Time)



Mean and Median Days by Manner of Disposition (Active Time)

