State Court Caseload Statistics, 2004

Supplement to Examining the Work of State Courts, 2004

Compiled by Shauna M. Strickland

Court Statistics Project Staff

Richard Y. Schauffler Director, Court Statistics Project

Nicole L. Waters Research Associate

Fred Cheesman Senior Research Associate Shauna M. Strickland Research Analyst

Neal B. Kauder Consultant, VisualResearch, Inc.

Brenda G. Otto Program Specialist

Robert C. LaFountain Court Management Consultant

A joint project of the Conference of State Court Administrators, the Bureau of Justice Statistics, and the National Center for State Courts' Court Statistics Project. Copyright 2005 National Center for State Courts ISBN 0-89656-254-9

Suggested Citation: Court Statistics Project, *State Court Caseload Statistics*, 2004 (National Center for State Courts 2005)

This report was developed under Grant 2003-BJ-CX-K103 from the the Bureau of Justice Statistics. Points of view are those of the authors and do not necessarily represent the official position or policies of the Bureau of Justice Statistics.

Conference of State Court Administrators' Court Statistics Committee

Howard P. Schwartz, Chairman, (1992 to present), Judicial Administrator, Kansas
Hugh M. Collins (1982 to present), Judicial Administrator, Supreme Court of Louisiana
Debra Dailey (2005 to present), Manager of Research and Evaluation, State Court Administrator's Office, Minnesota
Thomas B. Darr (2005 to present), Deputy Court Administrator, Administrative Office of the Pennsylvania Courts
Theodore Eisenberg (2002 to present), Professor, Cornell Law School, New York
James D. Gingerich (2003 to present), Director, Supreme Court of Arkansas
Donald D. Goodnow (2000 to present), Director, Administrator Office of the Courts, New Hampshire
Collins Ijoma (2005 to present), Senior Judge, Supreme Court of Connecticut
John T. Olivier (1991 to present), Clerk, Supreme Court of Louisiana
William C. Vickrey (2003 to present), Administrative Director, Administrative Office of the Courts, California
Robert Wessels (1995 to present), Court Manager, County Criminal Courts at Law, Houston, Texas

National Center for State Courts' Board of Directors

Chief Justice Shirley S. Abrahamson, Chair, Supreme Court of Wisconsin Daniel Becker, Vice-Chair, State Court Administrator, Utah Chief Justice Randall T. Shepard, Chair Elect, Supreme Court of Indiana Chief Administrative Judge Jonathan Lippman, Vice-Chair Elect, New York Curtis (Hank) Barnette, Of Counsel, Skadden, Arp, Slate, Meagher & Flom LLP, Washington, DC Chief Judge Robert M. Bell, Court of Appeals, Maryland Michael L. Buenger, Immediate Past Vice-Chair, State Court Administrator, Missouri Reuben O. Carrerou, Court Administrator, 11th Judicial Circuit, Miami, Florida Judge Charles Riley Cloud, Norfolk, Virginia Zelda M. DeBoyes, Court Administrator, Aurora Municipal Court, Aurora, Colorado Judge Gerald T. Elliott, Division 4, 10th Judicial District of Kansas, Olathe, Kansas Judge Hilda R. Gage, Court of Appeals, Michigan Chief Justice Ronald M. George, Immediate Past Chair, Supreme Court of California James D. Gingerich, Director, Supreme Court of Arkansas Thomas A. Gottschalk, Executive Vice-President and General Counsel, General Motors Corporation, Detroit, Michigan Chief Judge Judith S. Kaye, Court of Appeals, New York Judge Elizabeth Keever, 12th Judicial District, Fayetteville, North Carolina Judge Brenda S. Loftin, Division 33, St. Louis County Circuit Court, Missouri Judge Gary L. Lumpkin, Court of Criminal Appeals, Oklahoma City, Oklahoma Mary McCormick, President, Fund for the City of New York Jack B. Middleton, McLane, Graf, Rauleron, & Middleton, New York, New York E. Leo Milonas, Pillsbury Winthrop LLP, New York, New York Lawrence G. Myers, Municipal Court Administrator, Joplin, Missouri Judge Gayle A. Nachtigal, Circuit Court of Washington County, Hillsboro, Oregon Charles B. Renfrew, Attorney, San Francisco, California Judge Michael S. Spearman, King County Superior Court, Seattle, Washington Patricia Tobias, Administrative Director of the Courts, Idaho Mary C. McQueen, President, National Center for State Courts, Williamsburg, Virginia

Acknowledgments

The members of the Court Statistics Project (CSP) gratefully acknowledge assistance and guidance from throughout the state court community. At the heart of this national effort is the strong and continuing support of the state and trial court administrators, the appellate court clerks, and their staffs, who have provided most of the information included in *Examining the Work of State Courts, 2004* and *State Court Caseload Statistics, 2004*. They have been consistently patient and helpful in answering written and telephone inquiries for additional data or for explanations of the data provided. We owe a special debt of gratitude to the staff members of the administrative office of the courts and of the appellate courts who serve as liaisons between their offices and the Court Statistics Project.

The content and design of all products produced by the CSP benefit greatly from the guidance of the members of the Court Statistics Committee of the Conference of State Court Administrators (COSCA). The committee members have given generously of their time, talent, and expertise, and their participation has been invaluable to project staff.

The Court Statistics Project is funded through the generous support of the Bureau of Justice Statistics (BJS). The authors wish to acknowledge the guidance and constructive advice provided by Steven Smith and Thomas Cohen of BJS. Nevertheless, the points of view stated in this document are those of the authors and do not necessarily represent the policies of that agency. The more general responsibility for developing the CSP products and promoting improvements to court statistics is shared with the National Center for State Courts management, working under the policy direction of the COSCA Court Statistics Committee.

The staff of the CSP wishes also to acknowledge the contributions of several of our National Center for State Court colleagues. Paula Hannaford-Agor contributed to both the Appellate and Civil sections of *Examining the Work of State Courts, 2004*; and Brian Ostrom, former director of the Project, provided comments and insight that helped significantly with the creation of that publication. William Raftery and Cynthia Lee contributed to the compilation of this edition of *State Court Caseload Statistics, 2004*, and their help in that effort is greatly appreciated.

The publications of the Court Statistics Project offer a detailed picture of the work of the nation's state courts.

State Court Caseload Statistics, 2004 is designed to provide specific information about particular court systems. This volume offers all interested parties high-quality, baseline information on state court structure, jurisdiction, reporting practices, and caseload volume and trends. The information assembled in this product will be especially helpful to people interested in doing their own cross-state comparisons or in examining the implications of caseload volume on the work and resource needs of specific state courts. For those wishing to brush up on the uses of these data, the Introduction provides an overview of applications, ingredients, and interpretation of state court caseload statistics. This information is also available through the Inter-University Consortium or to anyone who requests a copy of the publication from the Court Statistics Project.

A second publication, *Examining the Work of State Courts, 2004*, provides a comprehensive analysis of the business of state trial and appellate courts in a non-technical fashion. Accurate, objective, and comparable data across states provide a yardstick against which states can consider their caseload, identify emerging trends, and measure the possible impact of legislation. Without baseline data from each state, many of the most important questions facing state courts will go unanswered. This volume facilitates a better understanding of the state courts by making use of closely integrated text and graphics to plainly and succinctly describe the work of state trial and appellate courts.

A third publication, the *Caseload Highlights* series, targets specific and significant issues and disseminates the findings in short reports. The Court Statistics Project (CSP) recognizes that informed judges and court managers want comparative information on a range of policy-relevant topics, but they want it in a timely fashion and in a condensed, readable format. *Caseload Highlights* fills the gap in distribution cycles between the two annual reports and is also timely in terms of the data and subject matter covered. Past and current issues are available at www.ncsconline.org/d_research/csp/highlights/highlights_main_page.html.

Detailed descriptive information on court structure is provided in another National Center for State Courts (NCSC) and Bureau of Justice Statistics (BJS) joint project, *State Court Organization*. The latest volume, the fourth in the series, complements, and extends the information on court jurisdiction and reporting practices provided here. The 1998 edition covers most of the topics included in the 1993 edition, but also covers new topics as well. Notable additions are tables on court automation, specialized courts, the administrative authority of presiding trial court judges, and the processing of domestic violence cases. A table of contents for *State Court Organization, 1998* is reprinted at the back of this volume, and the edition is available through BJS and at www.ojp.usdoj.gov/bjs/abstract/sco98.htm. A new, updated edition is scheduled for publication in late 2005.

Finally, the CSP, supported by the State Justice Institute, and with close guidance from the Conference of State Court Administrators' (COSCA) Court Statistics Committee, created the recent *State Court Guide to Statistical Reporting*. The *Guide* is a tool for improving court administration by providing new and more accurate case types and case filing and disposition categories. Among other improvements, the *Guide* helps courts account for the significant amount of judicial and staff time and effort required in the post-judgment activities associated with some types of cases, such as juvenile and domestic relations cases. The Guide is available on the NCSC Web site at www.ncsconline.org/d_research/statistical_reporting.

Taken together, these publications constitute the most complete research and reference sources available on the work of the nation's state courts. The Court Statistics Project produces this information and analysis in the hope that it will inform local, state, and national policy and management discussions.

Using State Court Caseload Statistics

This introduction provides an overview of the uses, ingredients, and interpretation of state court caseload statistics. This examination is offered at a time of significant improvements in the quality of court statistics in general and in the comparability of those statistics across the states in particular. To help realize the potential of caseload statistics, this document considers three main questions: Why are caseload statistics useful? What are their ingredients? How can they address practical problems?

This is not a "technical" document. Although it is assumed that the reader has an interest in what courts are doing, there is no expectation of statistical expertise. Moreover, virtually all courts and states currently possess the information required to use caseload statistics. A count of the number of incoming and outgoing cases by month, quarter, or year is all that is needed to get started. Part of the message, however, is that with a small additional investment in effort, the potential exists to appreciably enhance a court's capacity to identify and solve emerging problems and to present the case for the court system's achievements and resource needs authoritatively.

Why Are Caseload Statistics Useful?

Argued in abstract, caseload statistics are important because they are analogous to the financial information business firms use to organize their operations. Because a court case is the one common unit of measurement available to all court managers, caseload statistics are the single best way to describe what courts are doing currently and to predict what they will do.

The pragmatic justification for caseload statistics is more compelling. Few would argue that the state courts are currently funded at a generous level. State budget offices routinely cast a cold eye on requests for additional judgeships, court support staff, or court facilities. Because the executive and legislative branches of the government are sophisticated producers and consumers of statistics, comparable expertise is needed by the judicial branch. Skillfully deployed caseload statistics provide powerful evidence for justifying claims to needed resources.

In response to perceived difficulties in using caseload statistics, it must be noted that they are simply counts of court activity. They are not inherently complex or obscure. The day-to-day activities of most court systems can generate the basic information that translates into caseload statistics. No extraordinary effort is required.

Like other statistics, however, caseload statistics are susceptible to twists and turns that can mislead or distort. Those twists and turns become particularly troublesome when comparisons are made across courts in any one state or among states. Yet, valid comparisons are potentially powerful tools for managing a court system, for determining and justifying the need for additional resources, and for planning.

Frequent reference is made throughout this report to a model approach for collecting and using caseload information.² The Conference of State Court Administrators (COSCA) and the National Center for State Courts (NCSC) jointly developed that

For the rational study of the law the blackletter man may be the man of the present, but the man of the future is the man of statistics and the master of economics.¹

¹ Oliver Wendell Holmes, Jr., "The Path of the Law," *Harvard Law Review* 10 (1897), 457, 469. approach over the last 29 years. The key to the approach is comparison: comparison among states and comparison over time. The COSCA/NCSC approach makes comparison possible, although at times it highlights some aspects that remain problematic when building a comprehensive statistical profile of the work of state appellate and trial courts nationally.

What Are the Ingredients of Caseload Statistics?

The State Court Guide to Statistical Reporting has necessitated a change in some of the terminology used in this volume. Caseloads formerly referred to as "filed" and "disposed" will hereafter be called "incoming" and "outgoing," respectively, but these terms are not necessarily synonymous. Incoming cases are the sum of the three Guide "Caseload Summary" categories of newly filed (comparable to filed in previous volumes), reopened, and reactivated. Outgoing caseloads are the sum of entries of judgment (comparable to disposed in previous volumes), reopened dispositions, and cases that were placed on inactive status.

Although every state was asked to report caseloads in each of these six categories (as well as an additional four categories of *pending* caseloads), many states were understandably unable to do so this first year. For these states, the caseloads reported in this volume are generally comparable to those reported previously. However, caseloads for states able to report in three or more of these new categories are likely less comparable (but more representative of court workload) than those previously reported to the CSP.

Five types of information are required for efficient caseload statistics: (1) counts of pending, incoming, and outgoing cases; (2) the method by which the count is taken (i.e., the unit of count that constitutes a case and the point at which the count is taken); (3) the composition of the counting categories (the specific case types that are included); (4) court structure and jurisdiction to decide cases; and (5) statistical adjustments that enhance the comparability and usefulness of case counts.

Counts are taken of the number of cases that are pending at the start of a reporting period, the number of incoming cases during the period, the number of outgoing cases during the period, and the number of cases left pending at the end of the period. Counts of caseloads are typically organized according to the major case categories (civil, domestic relations, criminal, juvenile, traffic/other ordinance violations). However, there is still only limited uniformity among the states in the degree of detail or the specific case types used despite the direction offered by the *State Court Guide to Statistical Reporting*.

Methods for taking counts vary. The greatest variation occurs in what, precisely, a court counts as a case. Some courts actually count the number of a particular kind of document, such as an indictment in a criminal case. There is also variation in the point in the litigation process when the count is taken. For example, some appellate courts count cases when the notice of appeal is filed, others when the trial court record is filed, and still others when both the trial record and briefs are filed with the court.

Composition refers to the construction of caseload reporting categories that contain similar case types for which counts are taken of pending, incoming, or outgoing

² The current status of that approach is elaborated in the *State Court Guide to Statistical Reporting*. cases. Once a standard is defined for the types of cases that belong in a category, it becomes possible to compare court caseloads. The standard adopted by the Court Statistics Project is defined in the *State Court Guide to Statistical Reporting*. A count can be complete, meaning that it includes all of the case types in the definition; incomplete in that it omits some case types that should be included; overinclusive in that it includes some case types that should not be included; or both incomplete and overinclusive. For instance, the model approach treats an accusation of driving while intoxicated (DWI/DUI) as part of a court's criminal caseload. If a state includes such offenses with traffic cases rather than criminal cases, the criminal caseload statistics will be incomplete and the traffic caseload statistics will be overinclusive.

Court structure and jurisdiction to decide cases indicate whether a count includes all of the relevant cases for a given locality or state. Two or more courts in a jurisdiction may share the authority to decide a particular type of case. Thus, in many states, both a court of general jurisdiction and a court of limited jurisdiction may hear misdemeanor cases. Similarly, complaints in torts or contracts below a set maximum dollar amount can often be filed in either court.

In some courts, jurisdiction is restricted to specific proceedings. An example is a preliminary hearing in a lower court to determine whether a defendant should be bound over for trial in the court of general jurisdiction.

Information on court structure and jurisdiction is therefore essential to the use of any state's caseload statistics. Each state has established various levels and types of courts. The lack of uniformity in court structure and jurisdiction even extends to the names given to the courts of various levels. The supreme court in most states is the court of last resort, the appellate court with final jurisdiction over all appeals within the state. In New York, however, the title supreme court denotes the main general jurisdiction trial court. A knowledge of court structure and jurisdiction is necessary before one can determine whether like is being compared to like.

Adjustments help make counts of cases more interpretable. Incoming cases per 100,000 population provide a standard measure of caseload levels that adjusts for differences in population among the states. The number of outgoing cases as a percentage of incoming cases in a given time period offers a clearance rate, a summary measure of whether a court or state is keeping up with its incoming caseload. The number of incoming or outgoing cases per judge is a useful expression of the workload confronting a court.

Such simple adjustments transform counts of cases into comparable measures of court activity. It is also possible to make adjustments to counts of cases to estimate the impact of missing information or to make allowances for differences in methods of count used by state courts. Other calculations reveal important aspects of court activity. For example, the percentage of petitions granted by an appellate court indicates how many cases will be heard on the merits, which require briefing and oral arguments or other steps that create substantial demands on court time and resources.

How Should Caseload Statistics Be Used to Solve Problems?

Caseload statistics can form a response to certain types of problems that courts

Introduction

face. One set of problems relates to the volume of cases that a court must hear and to the composition of that caseload. Drug cases offer an example. Have incoming drug cases risen more rapidly than other types of criminal cases? Are drug cases more likely to be disposed at trial than other felonies? Do they take longer to resolve in the trial court? How common is it for drug cases to be appealed? How does the trend in incoming drug cases in one section of the country compare with trends in other regions?

A related set of problems revolves around the adequacy of court resources. How many cases are typically handled by a judge in the state courts? As caseloads continue to rise, have judicial resources kept pace? Is the provision of judicial support staff in one state adequate when compared to the staff in another state with comparable incoming or outgoing cases per judge?

A third set of problems relates to the pace of litigation. Are there more incoming than outgoing cases annually, thus increasing the size of the pending caseload? How long do cases take to be resolved in the trial court? In the appellate court? What proportion of cases are disposed of within the court's or American Bar Association's time standards?

The model approach developed by COSCA and the NCSC answers such questions. Virtually all states, as well as many individual trial courts, publish their caseload statistics in annual reports. Yet the diverse methods that states employ to collect information on caseloads restrict the usefulness of the resulting information. It may seem as if courts in one state use the euro, others the yen, and still others the dollar. This approach looks at how caseload information can be organized nationally to address problems facing state court systems and individual courts.

Comparability

The caseload statistics from each state are collated into a coherent, comprehensive summary of all state court activity and published annually by the Court Statistics Project (CSP). The report contains tables, charts, and figures that are often lengthy and crowded with symbols and explanatory matter. This does not negate the underlying simplicity or usefulness of caseload statistics as counts of court activity.

The available statistics reflect the varied responses individual trial courts and states have made to practical problems such as what constitutes a case, whether to count a reopened case as a new filing, and whether a preliminary hearing binding a defendant over to a court of general jurisdiction is a case or merely an event equivalent to a motion.

Comparability is a more substantial issue than completeness. Seven reporting categories are used by the Court Statistics Project. Appellate caseloads are divided into mandatory and discretionary cases. Trial court caseloads are divided into civil, domestic relations, criminal, juvenile, and traffic/other violation cases.

The *State Court Guide to Statistical Reporting* identifies civil and domestic relations as individual case categories. In previous volumes of *State Court Caseload Statistics* domestic relations caseloads were included with each state's civil caseload. The implementation of the *Guide* has necessitated a change in that practice. Beginning with this volume, each state's domestic relations caseload is

reported separately from its civil caseload.

In order to affect this change, a new table (Table 9a) has been added to *State Court Caseload Statistics*. Table 9 of this volume still contains the total civil caseload of each state, but the numbers reported will be lower than that shown in previous volumes due to the subtraction of domestic relations cases. Domestic relations caseloads for each state are now shown in Table 9a. This separation of civil and domestic relations cases allows for more accurate comparisons of these caseloads.

Abbreviated definitions of the CSP's reporting categories appear below.

APPELLATE COURT

mandatory case: appeals of right that the court must hear and decide on the merits

discretionary case: petitions requesting court review that, if granted, will result in the case being heard and decided on its merits

TRIAL COURT

civil case: requests for an enforcement or protection of a right or the redress or prevention of a wrong (examples include medical malpractice, fraud, eminent domain, and small claims cases)

domestic relations: cases involving actions between family members (or others considered to be involved in a domestic relationship) such as adoption, divorce, custody, paternity, and support

criminal case: charges of a state law violation

juvenile petition: cases processed through the special procedures that a state established to handle matters relating to individuals defined as juvenile

traffic/other violation: charges that a traffic ordinance or city, town, or village ordinance was violated

These categories represent the lowest common denominator: what one can reasonably expect most states to provide.

The advent of automated information systems means that states increasingly collect more detailed information, distinguishing tort cases from other civil cases and medical malpractice cases from other tort cases. Similarly, some states distinguish between various types of felonies and misdemeanors within their criminal caseloads, including the separation of drug cases from others.

Another aspect of comparability is whether the caseload count from a particular court includes all the relevant cases for a given locality or state. In some states, one court may have complete jurisdiction over a particular type of case, while in others the jurisdiction is shared between two or more courts. For example, to get a complete count of discretionary filings at the appellate level, one may have to check the count only in the court of last resort (COLR) (states without an intermediate appellate court [IAC] or states where the IAC has only mandatory jurisdiction), or it may be neces-

sary to examine both the COLR and the IAC (states that allocate discretionary jurisdiction to both the COLR and IAC). Therefore, when making comparisons with state court caseload statistics, one must have an awareness of the variation in court structure and jurisdiction.

The court structure charts summarize, in one-page diagrams, the key features of each state's court organization. The format meets two objectives: (1) it is comprehensive, indicating all court systems in the state and their interrelationship, and (2) it describes the jurisdiction of the court systems using a comparable set of terminology and symbols. The court structure charts employ the common terminology developed by the NCSC Court Statistics Project for reporting court statistics.

The charts identify all of the state courts in operation during the year and describe each court system's geographic and subject matter jurisdiction. The charts also provide basic descriptive information, such as the number of authorized judicial posts and whether funding is primarily local or state. Routes of appeal are indicated by lines, with an arrow showing which court receives the appeal or petition.

Conclusion

Caseload statistics are less complex and more practical than often imagined. By following relatively simple steps, courts, state court administrative offices, trial court administrators, and others can more effectively use the statistics that they currently produce. A useful point of reference when considering an upgrade to the quality and quantity of information currently being collected is the *State Court Guide to Statistical Reporting*.

The flexibility and power of automated record systems mean that the information compiled nationally to describe state court caseloads is becoming more comparable year by year. Caseload data available in the new millennium will be significantly more comparable across the states than what has been published in the past. Differences among states in the criminal and juvenile unit of count will continue to make comparisons tentative for those cases. Still, those differences do not affect comparisons of clearance rates or of trends.

What can be done to realize the potential that caseload statistics offer for planning and policymaking? There are three priorities. First, reliable statistics on the size of the active pending caseload are needed. Unless courts routinely review their records to identify inactive cases, an accurate picture of their backlogs is not possible. Second, information on the number of cases that reach key stages in the adjudication process would be an important addition. How many "trial notes of issue" are filed in civil cases? In what proportion of civil cases is no answer ever filed by the defendant? Third, revisions to court record systems should consider the feasibility of including information on the workload burden being imposed on the court through pretrial conferences, hearings, and trial settings.

Accurate and comprehensive statistics are ultimately important because they form part of the currency when public policy is debated and decided in a "fact-minded culture." Those organizations and interests that master the statistics that describe their work and output are at an advantage in the competition for scarce public resources. The Court Statistics Project offers the state court community a resource for both examining itself and representing its case to the larger commonwealth.

Contents

v	Acknowledgm	ents	
vii	Preface		
i x	Introduction		
i x	Using Stat	e Court Caseload Statistics	
i x	Why Are Caseload Statistics Useful?		
х	What Are the Ingredients of Caseload Statistics?		
xi	How Should Caseload Statistics Be Used to Solve Problems?		
xii	Comparability		
xiv	Conclusion	n	
1	State Court Structure Charts		
3	Understanding the Court Structure Charts		
3	Appellate Courts		
4	Trial Courts		
5	Symbols and Abbreviations		
61	Jurisdiction and State Court Reporting Practices		
63	Figure A:Reporting Periods for All State Courts, 2003		
65	Figure B: Methods of Counting Cases in State Appellate Courts, 2003		
72	Figure C: Dollar Amount Jurisdiction for Original Tort, Contract, Real Property		
70		nd Small Claims Filings in State Trial Courts, 2003	
78 84	Figure D: Criminal Case Unit of Count Used by State Trial Courts, 2003		
84 89	Figure E: Juvenile Unit of Count Used in State Trial Courts, 2003		
89 95	Figure F: State Trial Courts with Incidental Appellate Jurisdiction, 2003		
95 97	Figure G: Number of Authorized Justices/Judges in State Courts, 2003 Figure H: Method of Counting Civil Cases in State Trial Courts, 2003		
103	State Court Caseload Tables		
105	Table 1:	Reported National Caseload for State Appellate Courts, 2003. Mandatory jurisdiction cases and discretionary jurisdiction petitions in courts of last resort and intermediate appellate courts.	
106	Table 2:	Reported Total Caseload for All State Appellate Courts, 2003. Total mandatory cases, total discretionary petitions, and total discretionary petitions granted that are filed and disposed. The number of filed-per-judge figures for both the sum of mandatory cases and discretionary petitions, and the sum of mandatory cases and discretionary petitions granted. Court type and the point at which cases are counted.	
117	Table 3:	Selected Caseload and Processing Measures for Mandatory Cases in State Appellate Courts, 2003. Court type. Filed and disposed cases. Disposed as a percent of filed. Number of judges. Filed per judge. Filed per 100,000 total population.	
122	Table 4:	Selected Caseload and Processing Measures for Discretionary Petitions in State Appellate Courts, 2003. Court type. Filed and disposed cases. Disposed as a percent of filed. Number of judges. Filed per judge. Filed per 100,000 total population.	

Contents -

127	Table 5:	Selected Caseload and Processing Measures for Discretionary Petitions Granted in State Appellate Courts, 2003. Court type. Filed, filed granted, and granted disposed cases. Granted as a percent of filed. Disposed as a percent of granted. Number of judges. Filed granted per judge.
132	Table 6:	Opinions Reported by State Appellate Courts, 2003. Opinion unit of count. Composition of opinion count. Signed opinions. Number of justices/judges. Number of opinions/judge. Number of lawyer support personnel.
137	Table 7:	Reported National Civil and Criminal Caseloads for State Trial Courts, 2003. Civil and criminal cases in general jurisdiction and limited jurisdiction courts.
139	Table 8:	Reported Grand Total State Trial Court Caseload, 2003. Jurisdiction, parking, criminal unit of count, and support/custody codes. Incoming and outgoing cases. Outgoing cases/Incoming cases. Incoming cases per 100,000 total population.
147	Table 9:	Reported Total State Trial Court Civil Caseload, 2003. Jurisdiction, civil unit of count, and point of filing codes. Incoming and outgoing cases. Outgoing cases/incoming cases. Incoming cases per 100,000 total population.
154	Table 9a:	Reported Total State Trial Court Domestic Relations Caseload, 2003. Jurisdiction, support/custody codes. Incoming and outgoing cases. Outgoing cases/ incoming cases. Incoming cases per 100,000 total population.
159	Table 10:	Reported Total State Trial Court Criminal Caseload, 2003. Jurisdiction, criminal unit of count, and point of filing codes. Incoming and outgoing cases. Outgoing cases/incoming cases. Incoming cases per 100,000 adult population.
166	Table 11:	Reported Total State Trial Court Traffic/Other Violation Caseload, 2003. Jurisdiction, parking codes. Incoming and outgoing cases. Outgoing cases/incoming cases. Incoming cases per 100,000 total population.
172	Table 12:	Reported Total State Trial Court Juvenile Caseload, 2003. Jurisdiction, point of filing codes. Incoming and outgoing cases. Ougoing cases/ incoming cases. Incoming cases per 100,000 juvenile population.
176	Table 13:	Mandatory Caseload in State Appellate Courts, 1994-2003. Case filings and dispositions, 1994-2003.
186	Table 14:	Discretionary Petitions in State Appellate Courts, 1994-2003. Case filings and dispositions, 1994-2003.
194	Table 15:	Felony Caseload in State Trial Courts of General Jurisdiction, 1994-2003. Incoming cases, 1994-2003.
198	Table 16:	Tort Caseload in State Trial Courts of General Jurisdiction, 1994-2003. Incoming cases, 1994-2003.

201 Appendix 1. Methodology 203 Court Statistics Project: Goals and Organization 203 Evolution of the Court Statistics Project 204 Sources of Data 205 Data Collection Procedures 206 Ongoing Data Collection 207 Supplementary Data Collection 208 Completeness Comparability 208 209 Footnotes 210 Variations in Reporting Periods 210 Final Note 211 Appendix 2. Sources of 2003 State Court Caseload Statistics 217 Appendix 3. **State Populations**

219Resident Population, 2003221Total State Population for Trend Tables, 1994-2003



The court structure charts summarize in one-page diagrams the key features of each state's court organization. The format meets two objectives: (1) it is comprehensive, indicating all court systems in the state and their interrelationship, and (2) it describes the jurisdiction of the court systems, using a standard set of terminology and symbols. The court structure charts employ the common terminology developed by the National Center for State Courts' Court Statistics Project (CSP) for reporting caseload statistics.

The first chart is a prototype. It represents a state court organization in which there is one of each of the four court system levels recognized by the Court Statistics Project: courts of last resort, intermediate appellate courts, general jurisdiction trial courts, and limited jurisdiction trial courts. Routes of appeal from one court to another are indicated by lines, with an arrow showing which court receives the appeal or petition.

The charts also provide basic descriptive information, such as the number of authorized justices, judges, and magistrates (or other judicial officers). Each court system's subject matter jurisdiction is indicated using the Court Statistics Project case types. Information is also provided on the use of districts, circuits, or divisions in organizing the courts within the system and the number of courts.

CSP Case Types

The *State Court Guide to Statistical Reporting* organizes cases into a three-level hierarchy. The first, and broadest, level is the case *category*, which consists of civil, domestic relations, criminal, juvenile, and traffic/other violations cases. The second level, the case *sub-category*, refers to classes of cases within the case category. For example, tort cases are a sub-category of civil cases and felony cases are a sub-category of criminal cases. The third level of the organizational hierarchy is the *case type*. The case type is the most precise descriptor of the case in question. Case types can further refine the cases within a sub-category (e.g., DWI/DUI is a case type within the sub-categories of both felony and misdemeanor cases) or they can describe a case within a case category (e.g., adoption is a case type within the domestic relations case category).

For the purposes of both simplicity and consistency with previous volumes of this publication, the court structure charts use the term "case type" to refer to each court system's subject matter jurisdiction, even if the jurisdiction listed is actually a case category or a case sub-category. In most instances, the case category is listed when the court in question has jurisdiction over all of the case types within the category. In turn, the case sub-category is listed when the court has jurisdiction over all of the case types within the case sub-category. Case types are listed individually when (1) the case type does not fall under a case sub-category, (2) the court has jurisdiction only over that specific case type, or (3) specific attention is being drawn to the case type (such as DWI/DUI and domestic violence jurisdiction).

Appellate Courts

The rectangle representing each appellate court contains information on the number of authorized justices; the number of geographic divisions, if any; whether court decisions are made en banc, in panels, or both; and the Court Statistics Project case types that are heard by the court. The case types are shown separately for mandatory and discretionary cases. The case types themselves are defined in other Court Statistics Project publications, specifically the *State Court Guide to Statistical Reporting*.

An appellate court can have both mandatory and discretionary jurisdiction over the same Court Statistics Project case type. This arises, in part, because the Court Statistics Project case types are defined broadly to be applicable to every state's courts. There are, for example, only two appellate Court Statistics Project case types for

criminal appeals: capital and noncapital. A court may have mandatory jurisdiction over felony cases, but discretionary jurisdiction over misdemeanors. The list of case types would include "criminal" for both mandatory and discretionary jurisdiction. The duplication of a case type under both headings can also occur if appeals from one lower court for that case type are mandatory while appeals from another lower court are discretionary. Also, statutory provisions or court rules in some states automatically convert a mandatory appeal into a discretionary petition—for example, when an appeal is not filed within a specified time limit. A more comprehensive description of each appellate court's subject matter jurisdiction can be found in *Appellate Court Procedures*, 1998.

Trial Courts

The rectangle representing each trial court also lists the applicable Court Statistics Project case types. These include civil, domestic relations, criminal, traffic/other violation, and juvenile. If a case type is simply listed, the court system shares jurisdiction over it with other courts. The presence of exclusive jurisdiction is always explicitly stated.

The absence of a case type from a list means that the court does not have that subject matter jurisdiction. The dollar amount jurisdiction is shown when there is an upper or a lower limit to the cases that can be filed in a court. A dollar limit is not listed if a court does not have a minimum or maximum dollar amount jurisdiction for general civil cases. In criminal cases, jurisdiction is distinguished between "felony," which means the court can try a felony case to verdict and sentencing, and "preliminary hearings," which applies to those limited jurisdiction courts that can conduct preliminary hearings that bind a defendant over for trial in a higher court.

Trial courts can have what is termed incidental appellate jurisdiction. The presence of such jurisdiction over the decisions of other courts is noted in the list of case types as either "civil appeals," "criminal appeals," or "administrative agency appeals." A trial court that hears appeals directly from an administrative agency has an "A" in the upper-right corner of the rectangle.

For each trial court, the chart states the authorized number of judges and whether the court can impanel a jury. The rectangle representing the court also indicates the number of districts, divisions, or circuits into which the court system is divided. These subdivisions are stated using the court system's own terminology. The descriptions, therefore, are not standardized across states or court systems.

Some trial courts are totally funded from local sources; others receive some form of state funds. Locally funded court systems are drawn with broken lines. A solid line indicates that some or all of the funding is derived from state funds.

Symbols and Abbreviations

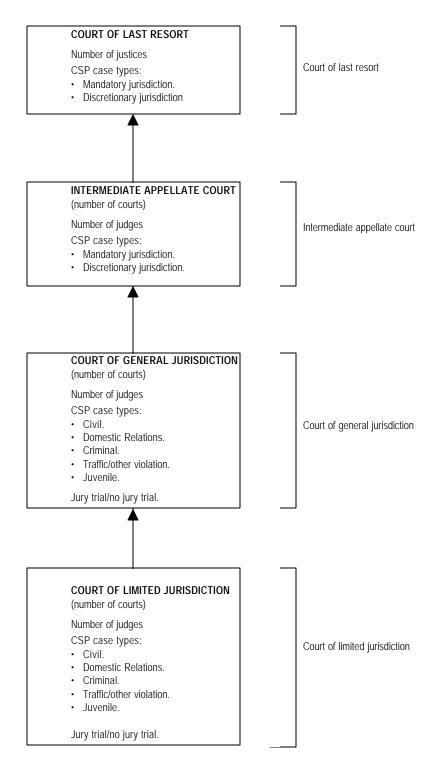
An "A" in the upper-right corner of a rectangle, representing either an appellate court or a trial court, indicates that the court receives appeals directly from the decision of an administrative agency. If "administrative agency appeals" is listed as a case type, the court hears appeals from decisions of another court on an administrative agency's actions. It is possible for a court to have both an "A" designation and to have "administrative agency appeals" listed as a case type. Such a court hears appeals directly from an administrative agency ("A") and has appellate jurisdiction over the decision of a lower court that has already reviewed the decision of the administrative agency.

The number of justices or judges is sometimes stated as "FTE." This represents "full-time equivalent" authorized judicial positions. "DWI/DUI" stands for "driving while intoxicated/driving under the influence." The dollar

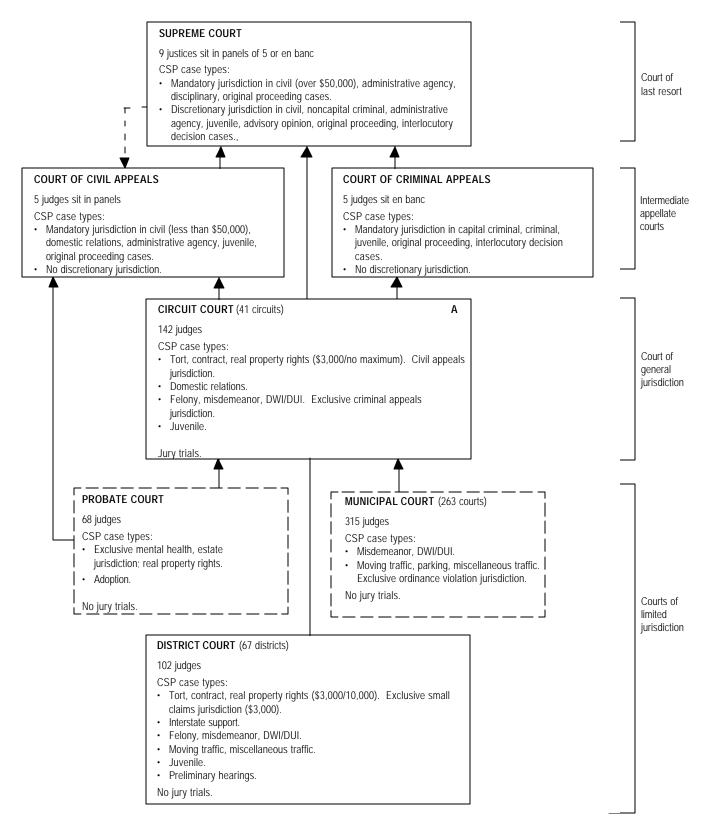
amount jurisdiction for civil cases is indicated in parentheses with a dollar sign. Where the small claims dollar amount jurisdiction is different, it is noted.

The court structure charts are convenient summaries. They do not substitute for the detailed descriptive material contained in the tables of *State Court Organization*, *1998*. Moreover, they are based on the Court Statistics Project's terminology and categories. This means that a state may have established courts that are not included in these charts. Some states have courts of special jurisdiction to receive complaints on matters that are more typically directed to administrative boards and agencies. Since these courts adjudicate matters that do not fall within the Court Statistics Project case types, they are not included in the charts. The existence of such courts, however, is recognized in a footnote to the state's court structure chart.

STATE COURT STRUCTURE PROTOTYPE, 2003

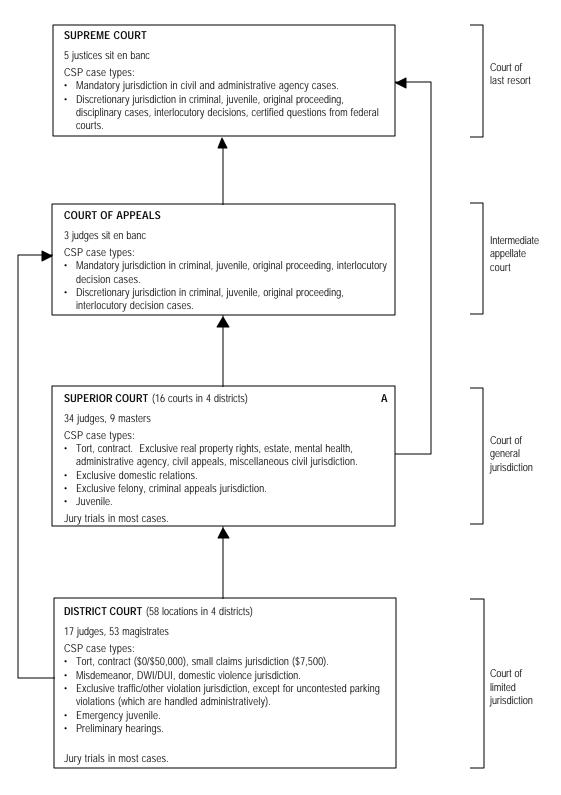


ALABAMA COURT STRUCTURE, 2003

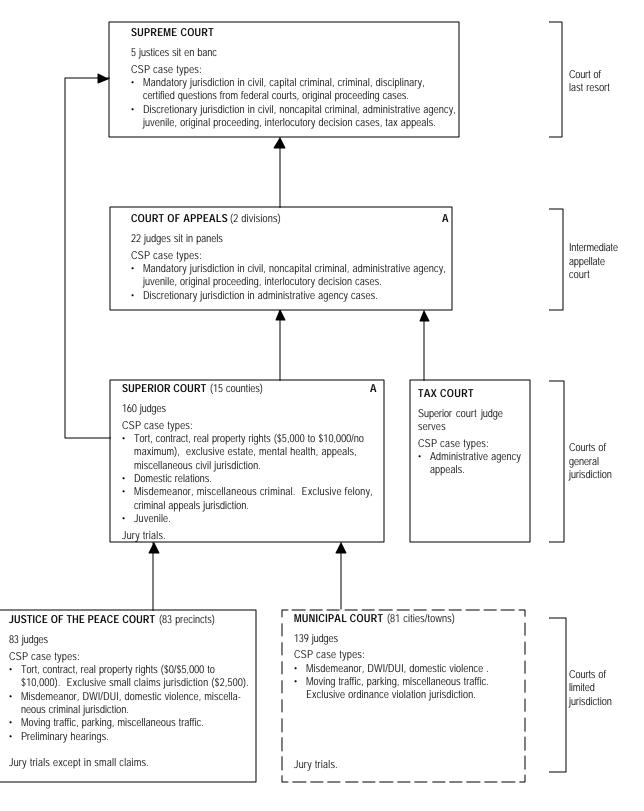


- - - Indicates assignment of cases.

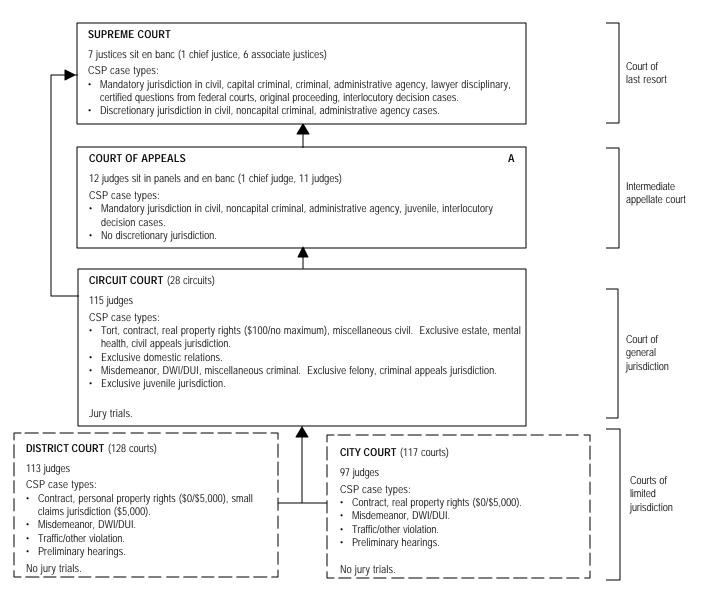
ALASKA COURT STRUCTURE, 2003



ARIZONA COURT STRUCTURE, 2003

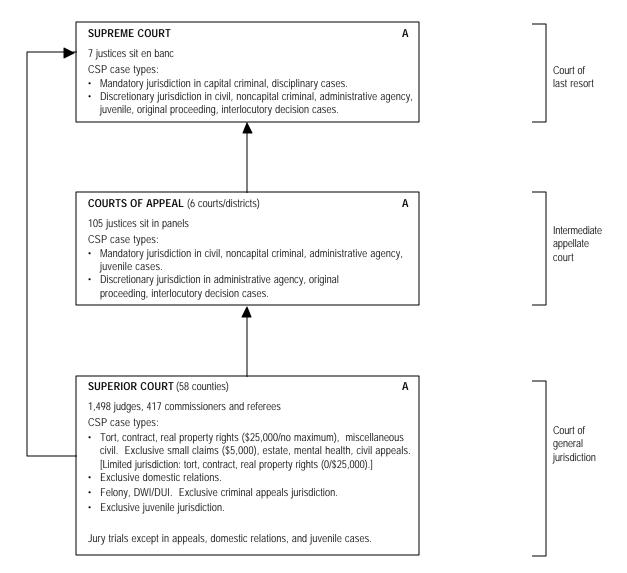


ARKANSAS COURT STRUCTURE, 2003



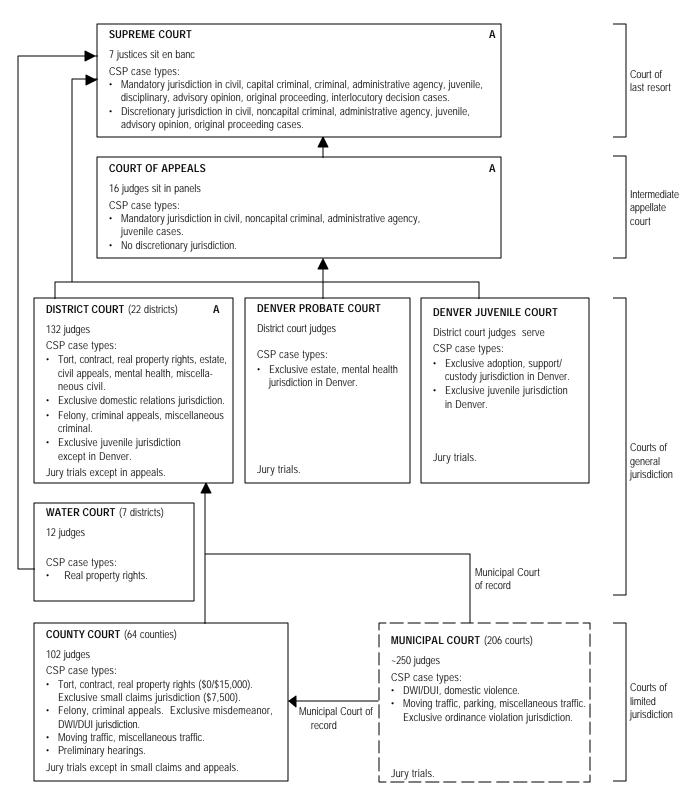
Note: In 2001, Arkansas combined the Chancery and Probate Court with the Circuit Court and reduced the number of limited jurisdiction courts from six to two by combining the County, Police, Common Pleas, and Justice of the Peace Courts into the Municipal Court which was renamed and is now the District Court.

CALIFORNIA COURT STRUCTURE, 2003

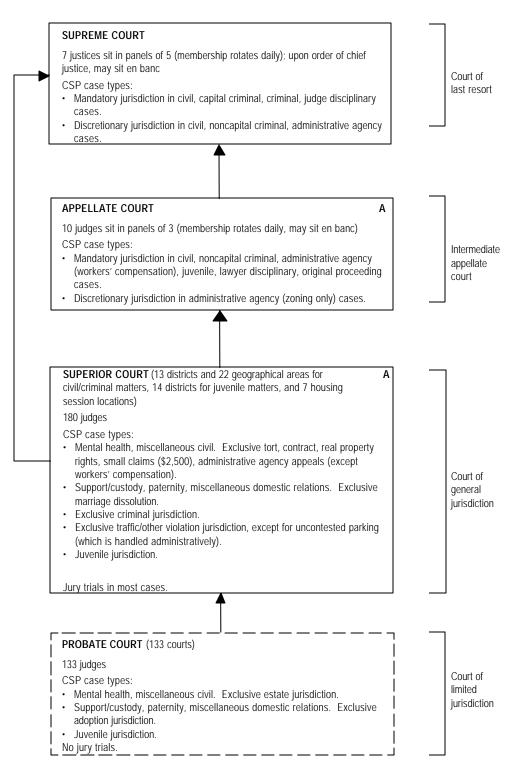


Note: All trial courts were unified as of 7/1/00.

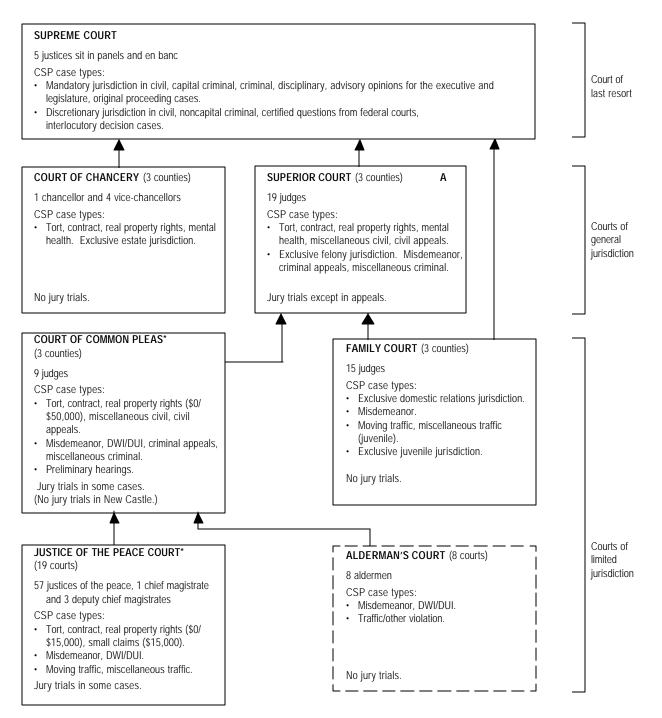
COLORADO COURT STRUCTURE, 2003



CONNECTICUT COURT STRUCTURE, 2003

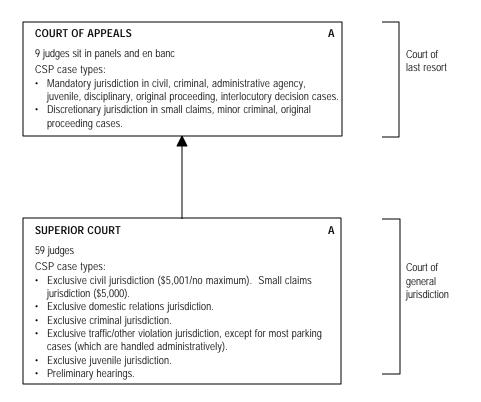


DELAWARE COURT STRUCTURE, 2003

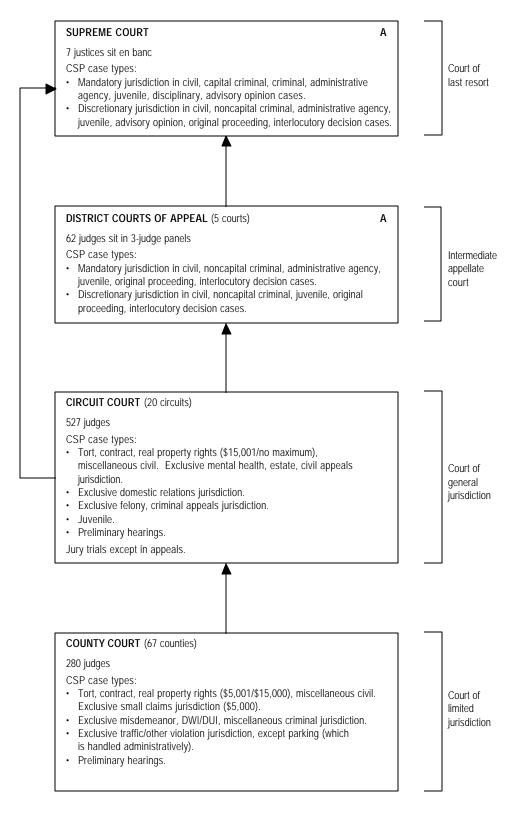


^{*} The Municipal Court of Wilmington was eliminated effective May 1, 1998, and a new Justice of the Peace Court was created in Wilmington.

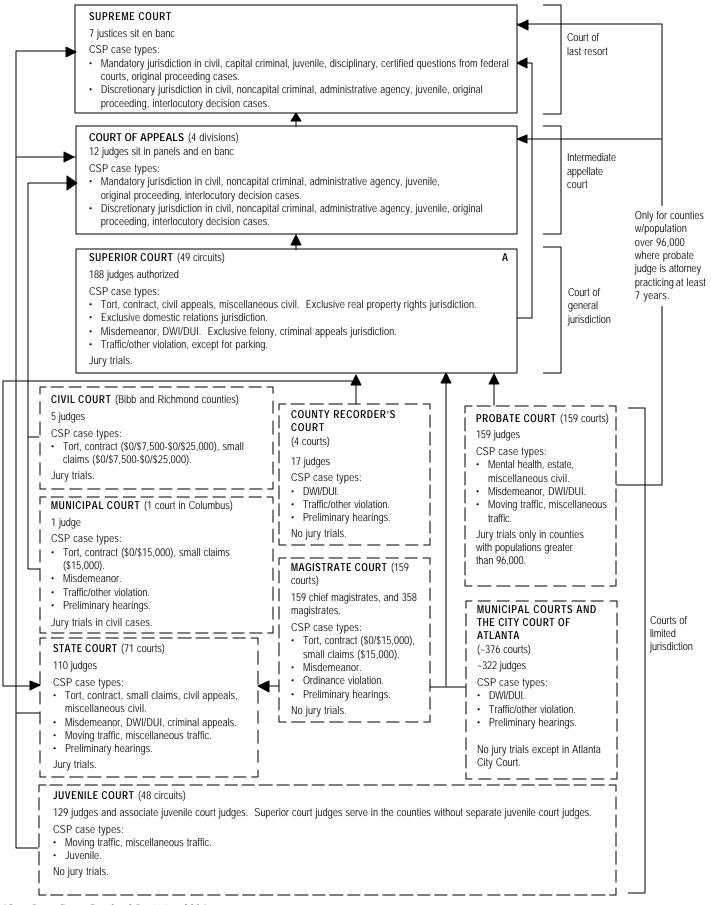
DISTRICT OF COLUMBIA COURT STRUCTURE, 2003



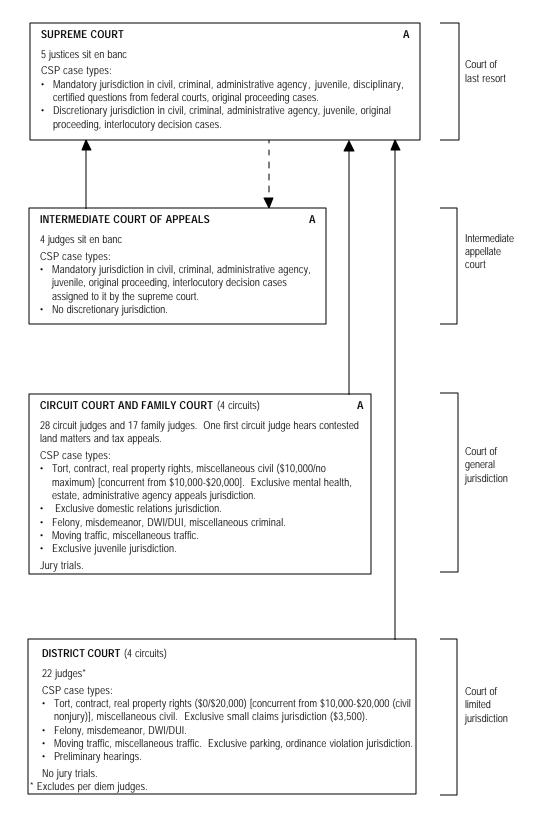
FLORIDA COURT STRUCTURE, 2003



GEORGIA COURT STRUCTURE, 2003

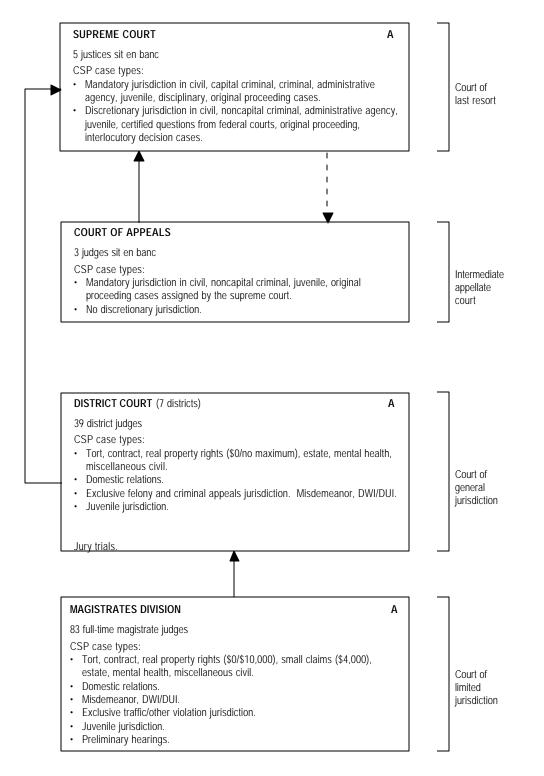


HAWAII COURT STRUCTURE, 2003



— Indicates assignment of cases.

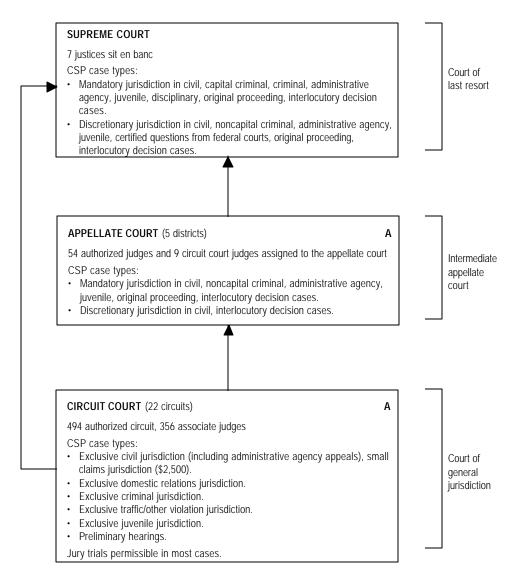
IDAHO COURT STRUCTURE, 2003



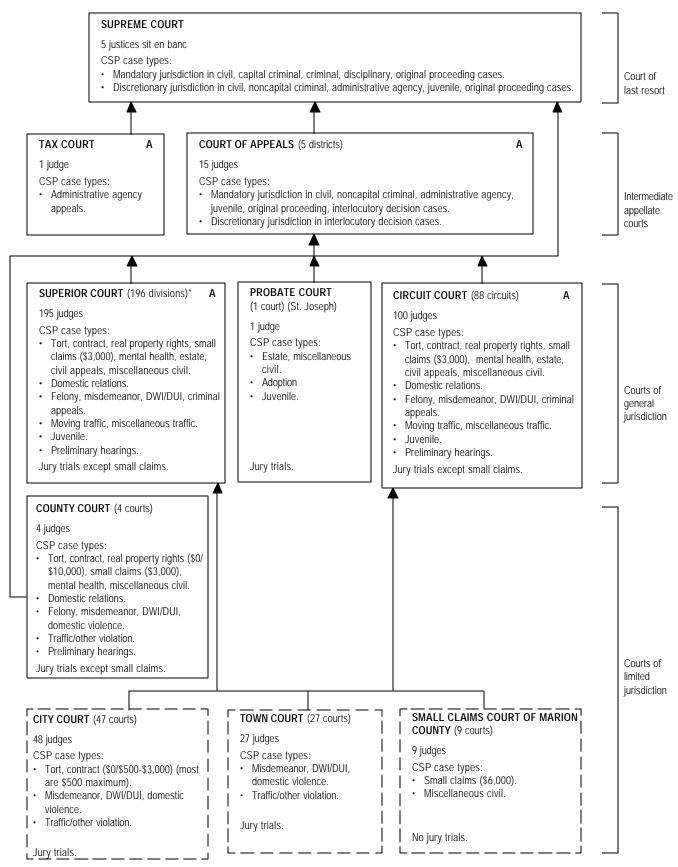
— Indicates assignment of cases.

Note: The Magistrates Division of the District Court functions as a limited jurisdiction court.

ILLINOIS COURT STRUCTURE, 2003

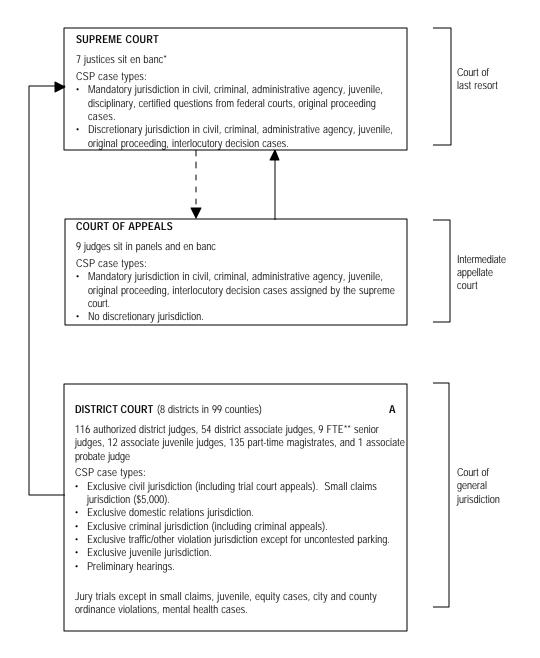


INDIANA COURT STRUCTURE, 2003



* Effective January 1, 1996, all Municipal Courts became Superior Courts.

IOWA COURT STRUCTURE, 2003

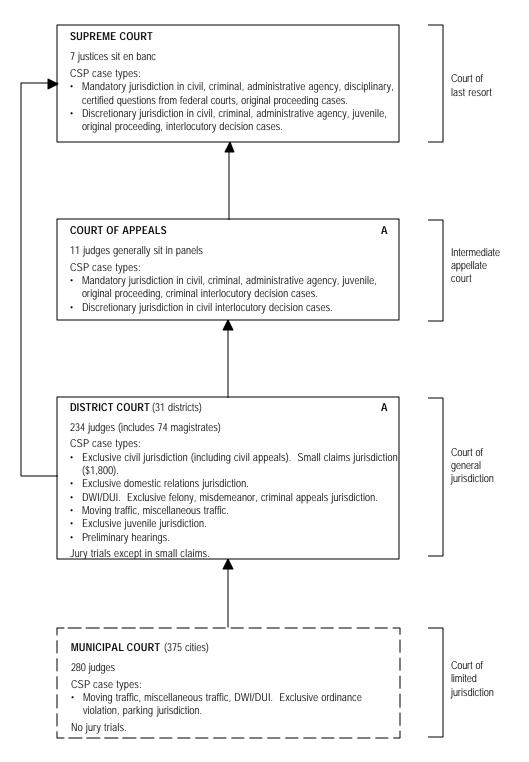


* As of January, 2000 the court no longer sits in panels; it decides en banc.

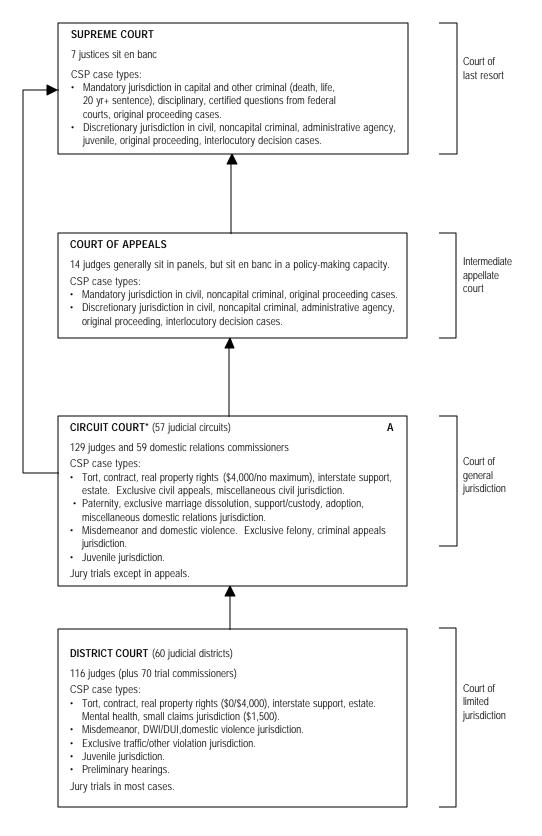
** Includes 37 senior judges who work 1/4 time (13 weeks/year).

Indicates assignment of cases.

KANSAS COURT STRUCTURE, 2003

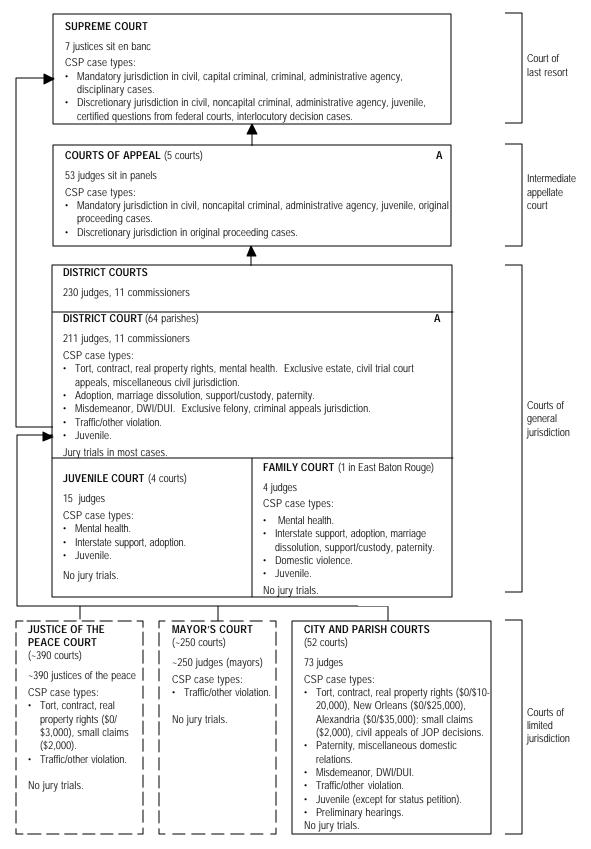


KENTUCKY COURT STRUCTURE, 2003

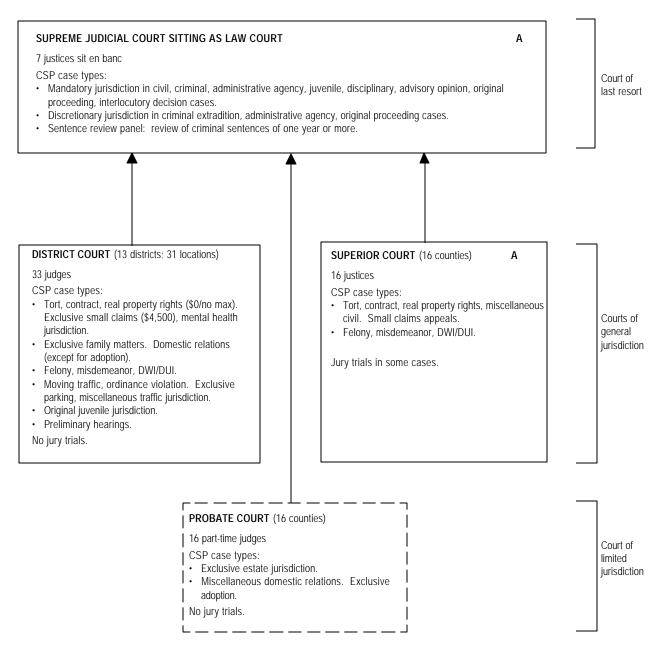


* The Family Court was created in November 2002 as a division of the Circuit Court. The Family Court has 33 judges and is located in 42 counties.

LOUISIANA COURT STRUCTURE, 2003

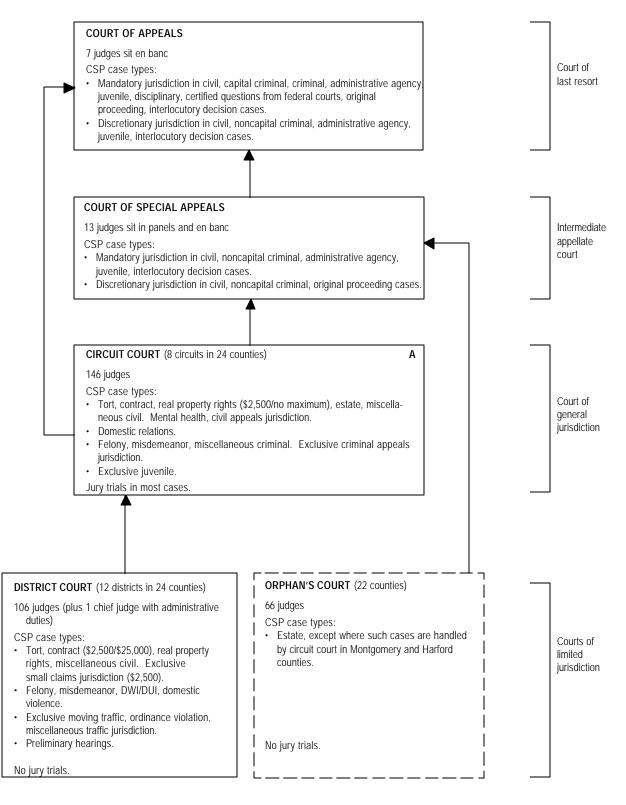


MAINE COURT STRUCTURE, 2003

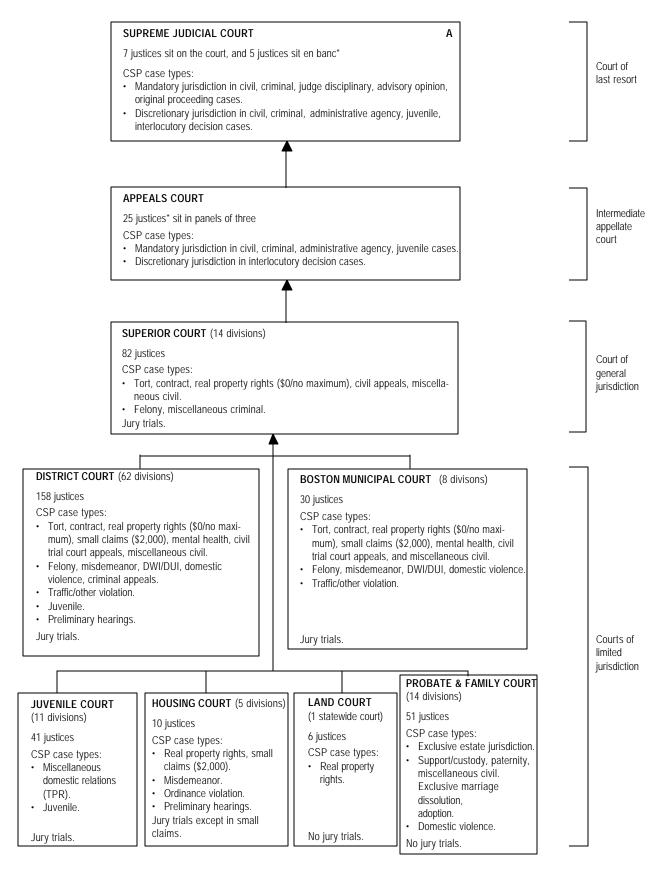


*The Administrative Court was eliminated effective March 15, 2001, with the caseload absorbed by District Court.

MARYLAND COURT STRUCTURE, 2003

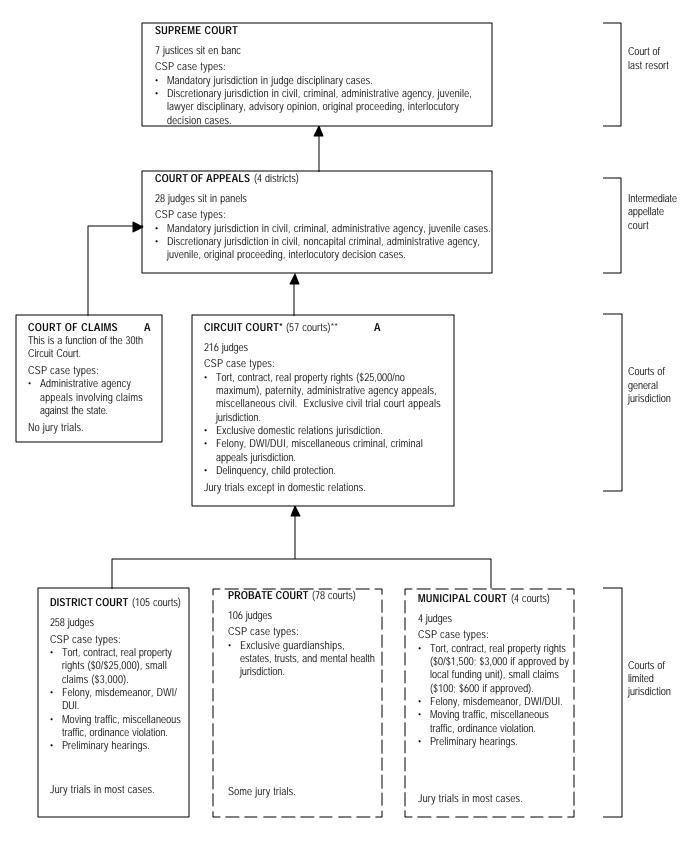


MASSACHUSETTS COURT STRUCTURE, 2003



* The justices also sit individually in the "single justice" side of the court, on a rotating basis.

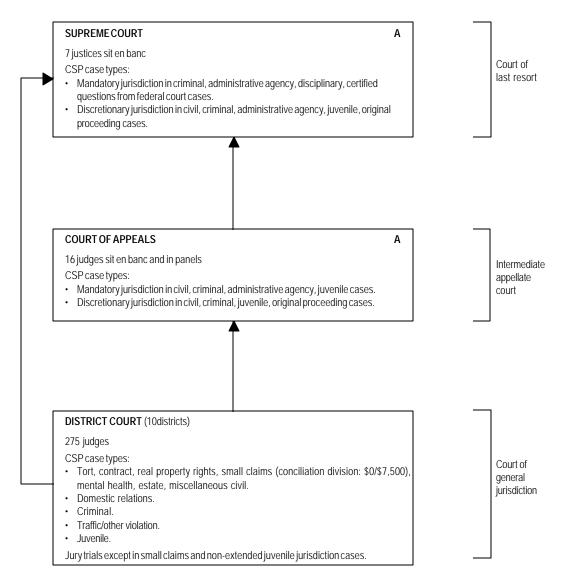
MICHIGAN COURT STRUCTURE, 2003



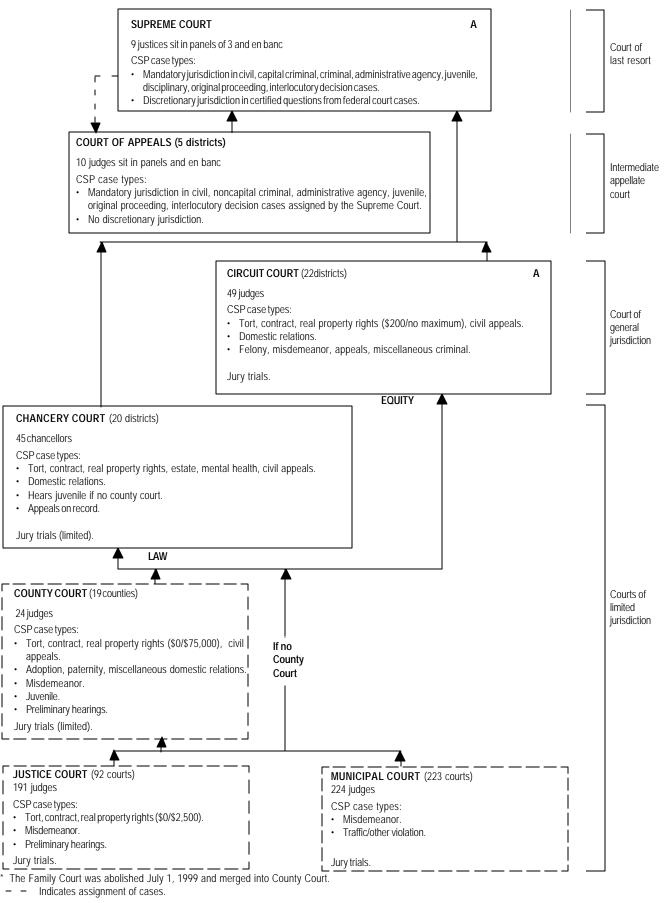
* The Recorder's Court of Detroit merged with the Circuit Court effective October 1, 1997.

** A Family Division of Circuit Court became operational on January 1, 1998.

MINNESOTA COURT STRUCTURE, 2003

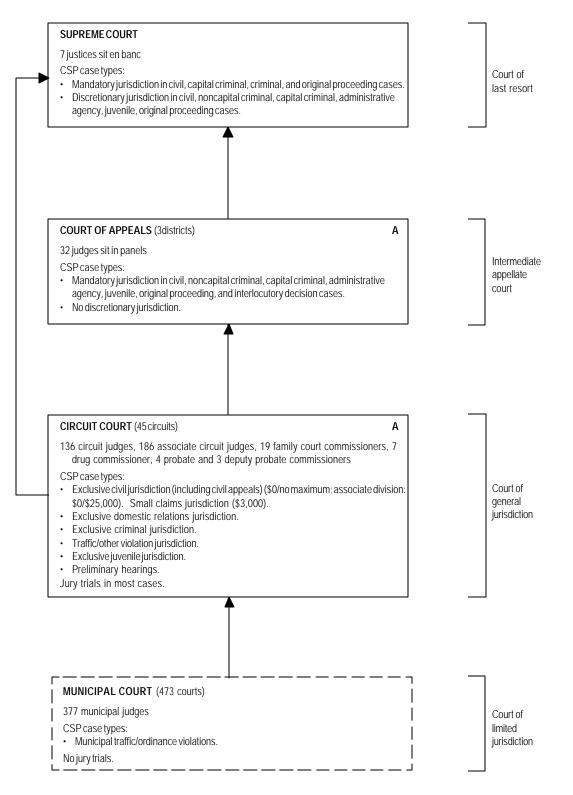


MISSISSIPPI COURT STRUCTURE, 2003

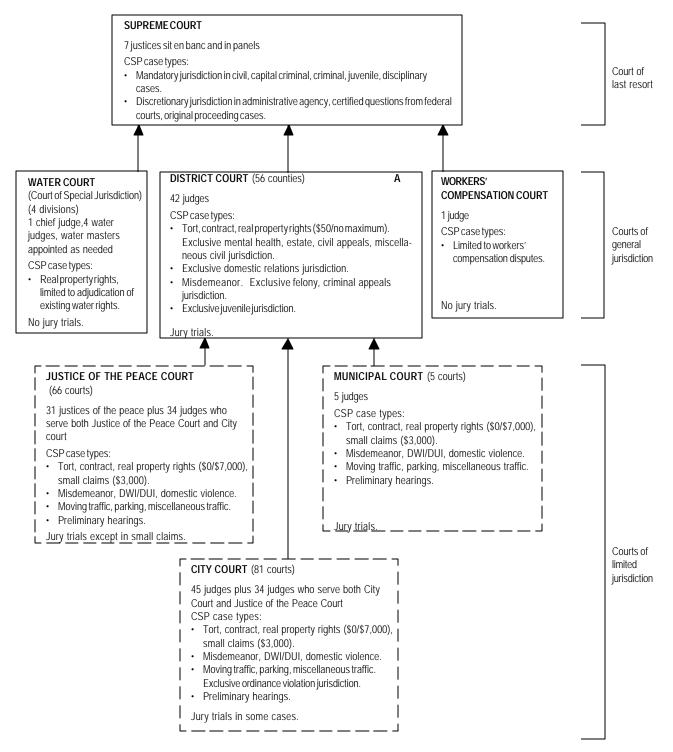


32 • State Court Caseload Statistics, 2004

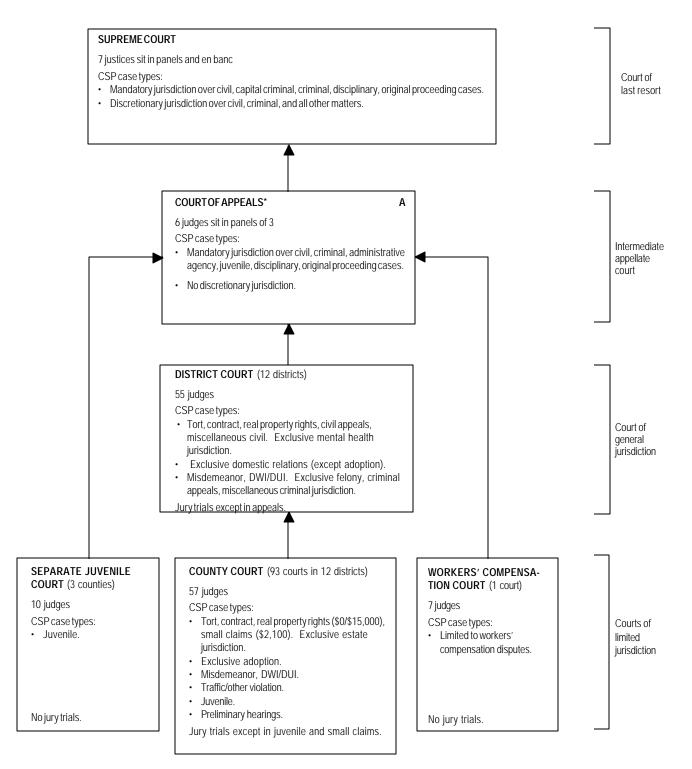
MISSOURI COURT STRUCTURE, 2003



MONTANA COURT STRUCTURE, 2003

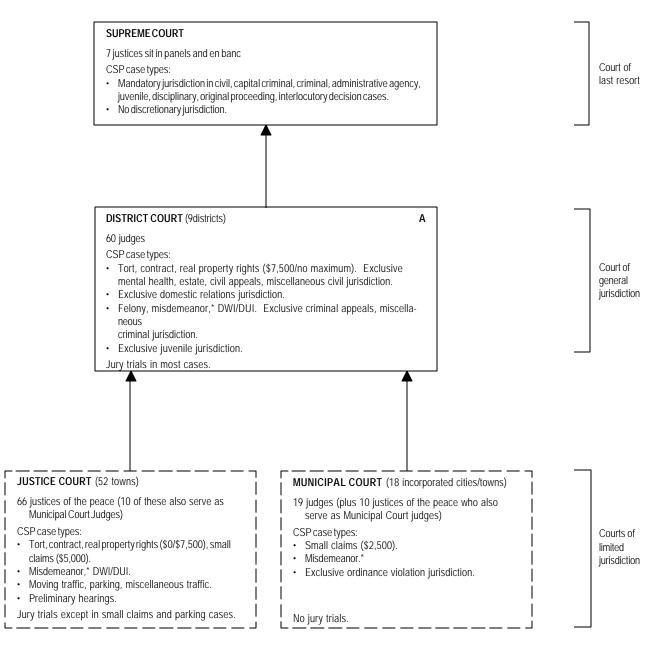


NEBRASKA COURT STRUCTURE, 2003



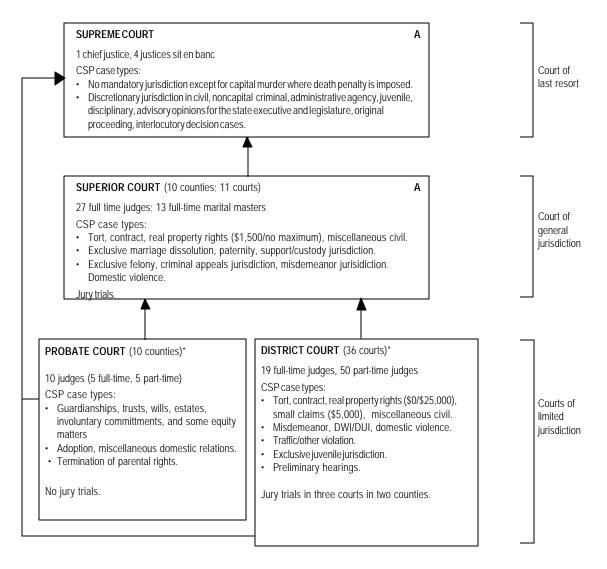
* The Nebraska Court of Appeals was established September 6, 1991.

NEVADA COURT STRUCTURE, 2003



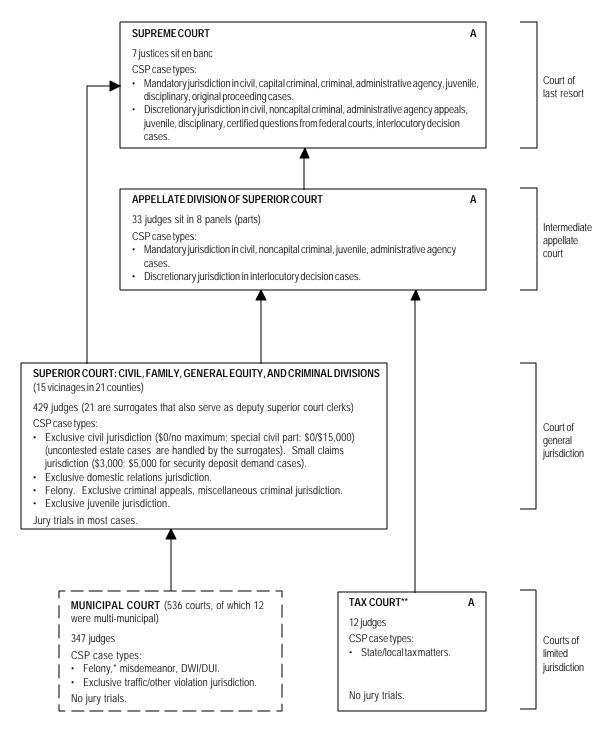
* District Court hears gross misdemeanor cases; Justice & Municipal Courts hear misdemeanors with fines under \$1,000 and/or sentence of less than six months.

NEW HAMPSHIRE COURT STRUCTURE, 2003



* A Family Division Pilot Program was created by the Legislature in 1995 and operates in six district courts and two probate courts. The Family Division Pilot Program includes domestic violence, juvenile, marital matters, termination of parental rights, adoptions, and guardianships over minors in two counties. The municipal court merged with the District Court in May, 2000.

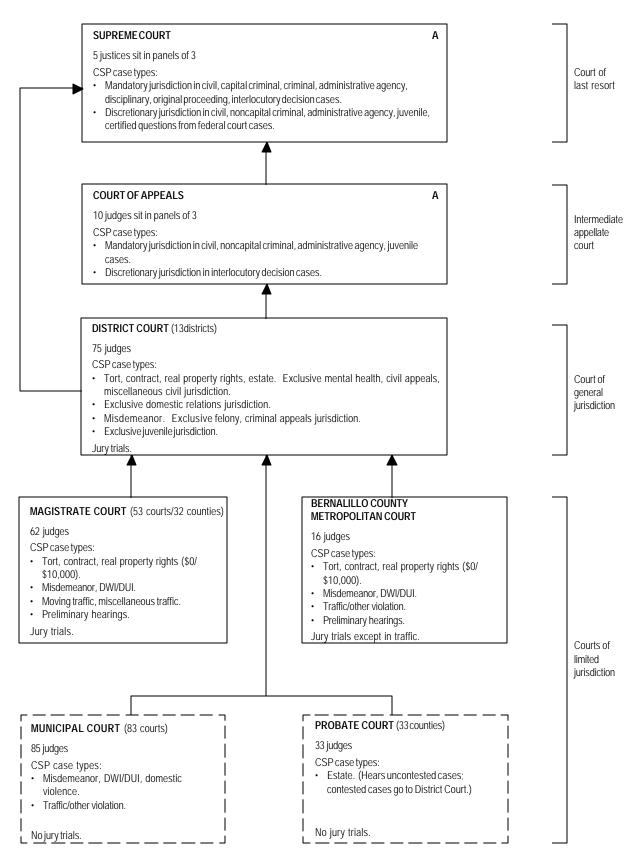
NEW JERSEY COURT STRUCTURE, 2003



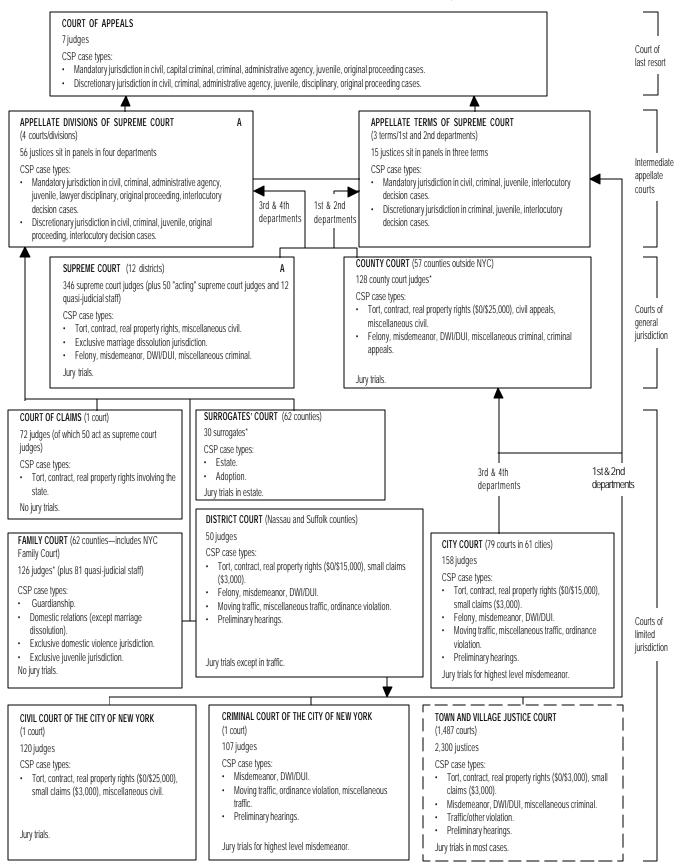
* Felony cases are handled on first appearance in the Municipal Courts and then are transferred through the county Prosecutor's office to the Superior Court.

** Tax court is considered a limited jurisdiction court because of its specialized subject matter. Nevertheless, it receives appeals from administrative bodies and its cases are appealed to the intermediate appellate court. Tax court judges have the same general qualifications and terms of service as superior court judges and can be cross assigned.

NEW MEXICO COURT STRUCTURE, 2003

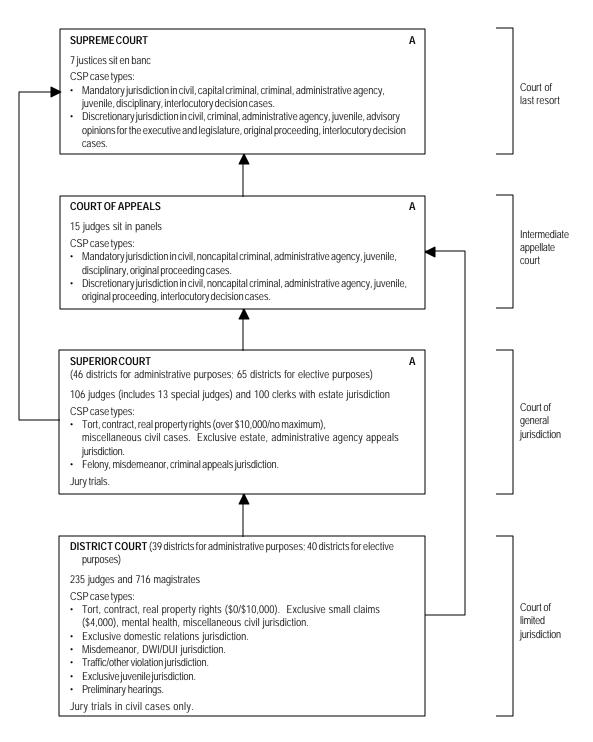


NEW YORK COURT STRUCTURE, 2003*

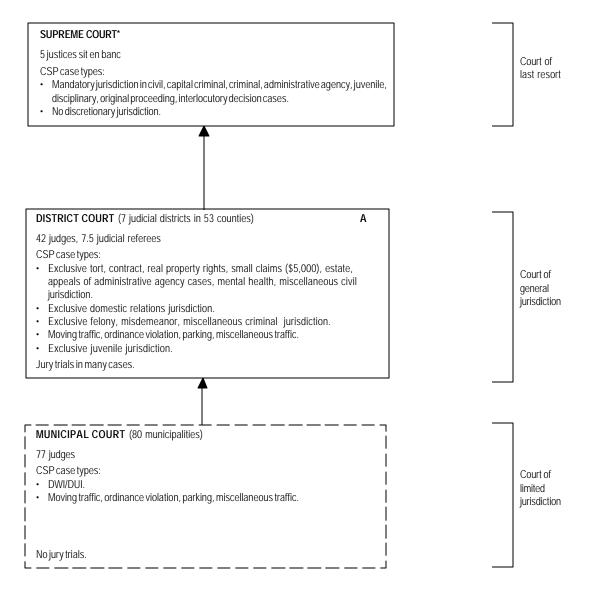


* Unless otherwise noted, numbers reflect statutory authorization. Many judges sit in more than one court so the number of judgeships indicated in this chart does not reflect the actual number of judges in the system. Fifty County Court judges also serve Surrogates' Court and six County Court judges also serve Family Court.

NORTH CAROLINA COURT STRUCTURE, 2003

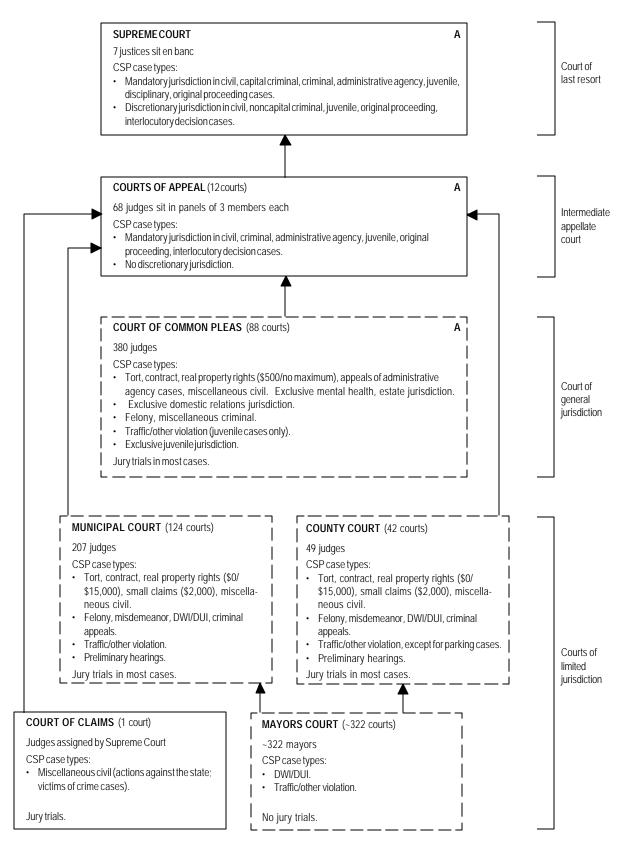


NORTH DAKOTA COURT STRUCTURE, 2003

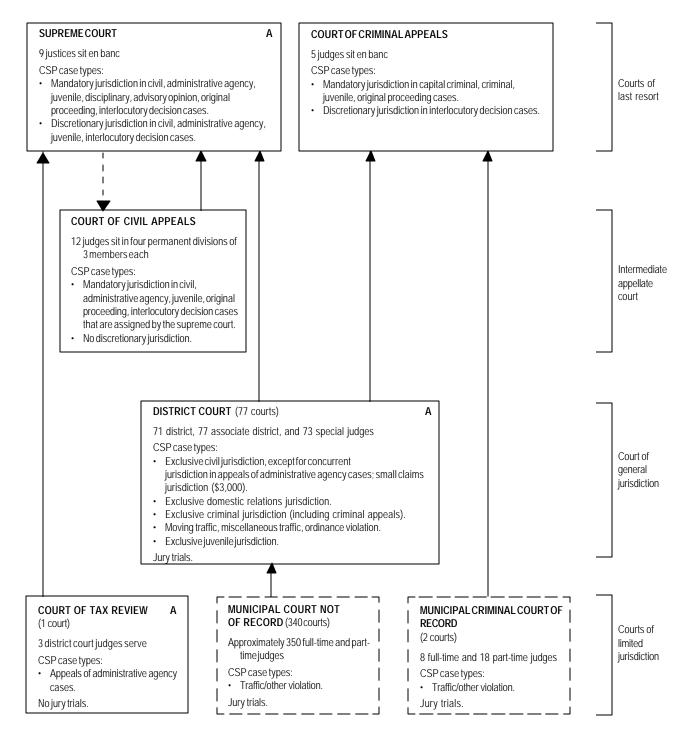


* A temporary court of appeals was established July 1, 1987, to exercise appellate and original jurisdiction as delegated by the supreme court. This court does not sit, has no assigned judges, and has heard no appeals. It is currently unfunded.

OHIO COURT STRUCTURE, 2003



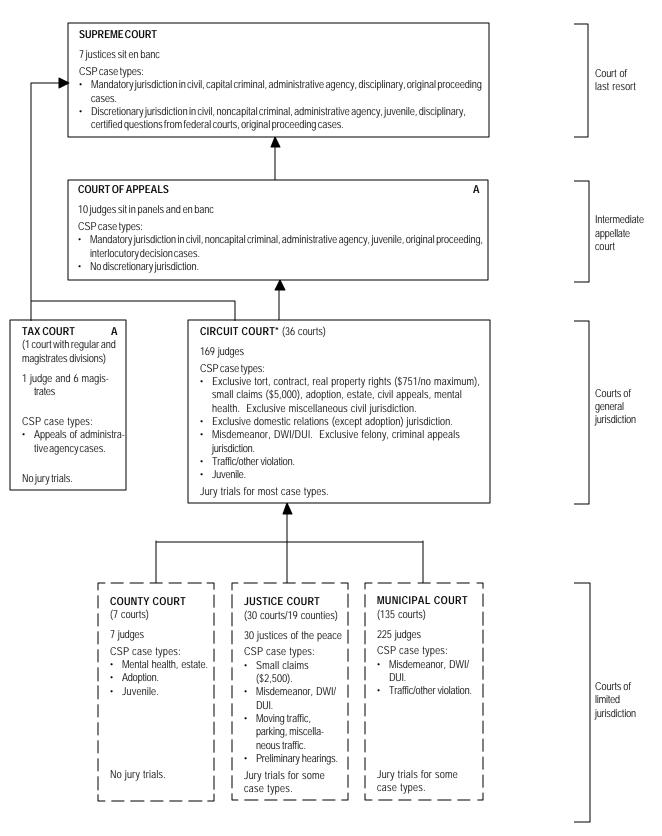
OKLAHOMA COURT STRUCTURE, 2003



- - Indicates assignment of cases.

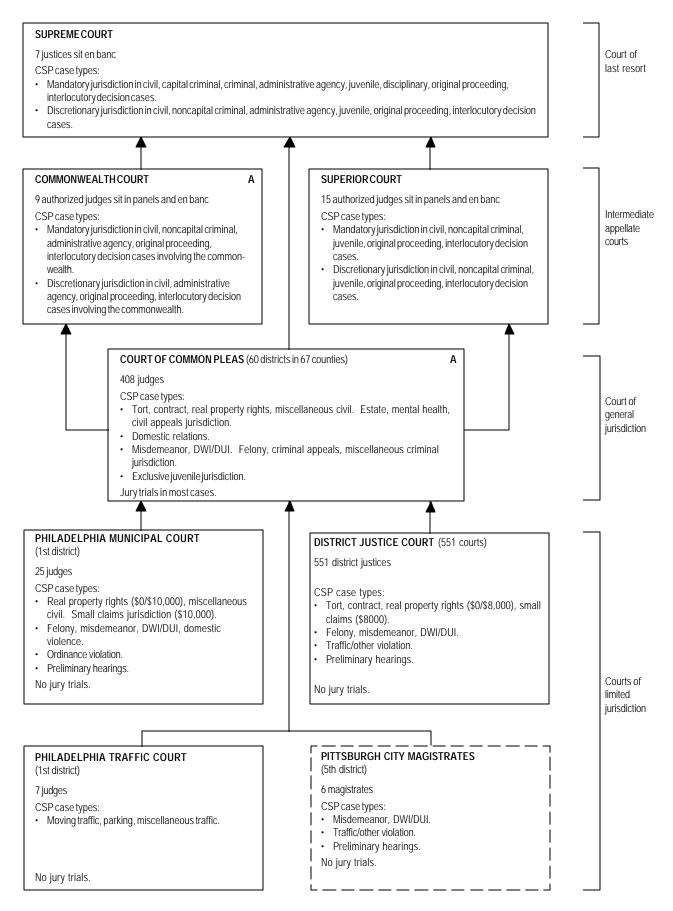
Note: Oklahoma has a workers' compensation court, which hears complaints that are handled exclusively by administrative agencies in other states.

OREGON COURT STRUCTURE, 2003

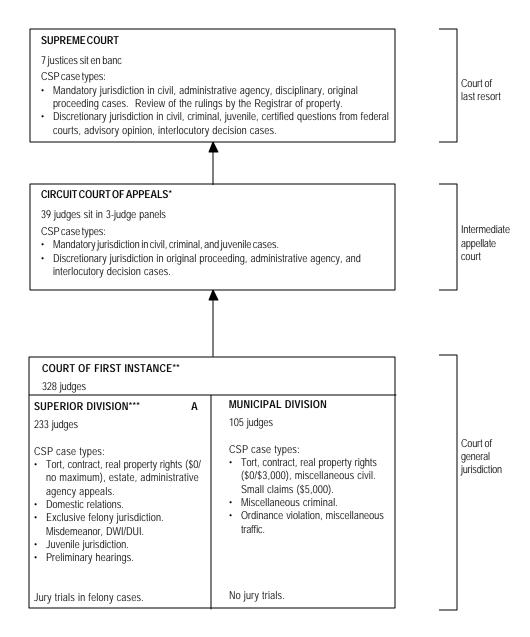


* Effective January 15, 1998, all District Courts were eliminated and District judges became Circuit judges.

PENNSYLVANIA COURT STRUCTURE, 2003



PUERTO RICO COURT STRUCTURE, 2003



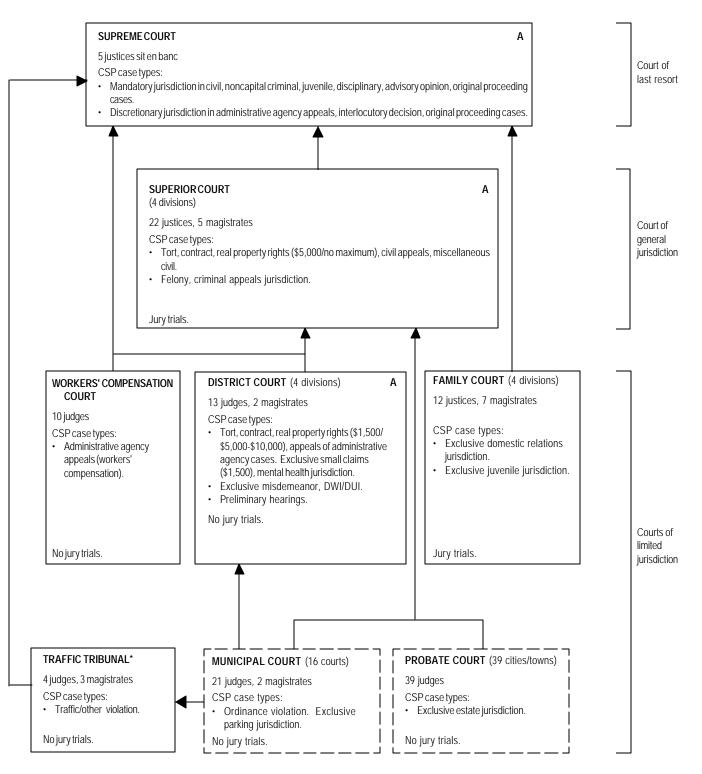
*Created July 28, 1994; operational January 1, 1995.

** Created in 1994; operational in 1995.

*** The Judicial Reform Act of 1994 established the abolition of the District Subsection. The District

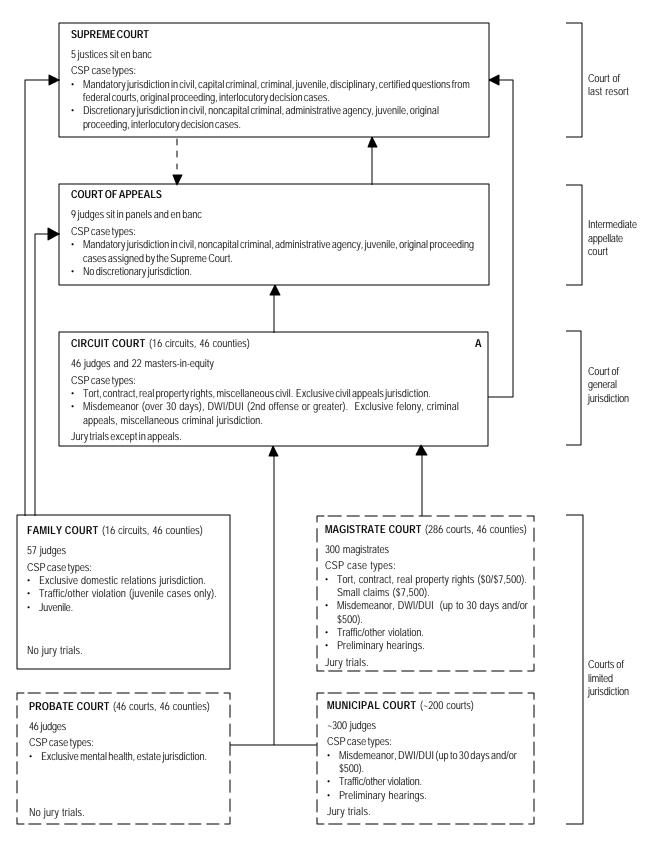
Subsection was abolished in 2002, and its functions were transferred to the Superior Division.

RHODE ISLAND COURT STRUCTURE, 2003

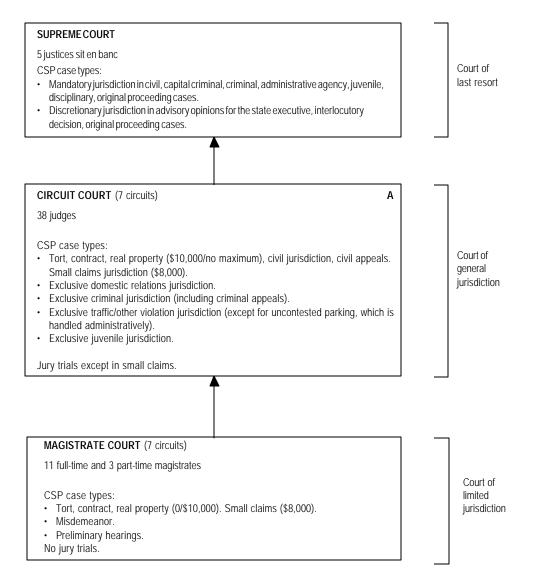


* This court was formerly known as the Rhode Island Administrative Adjudication Court.

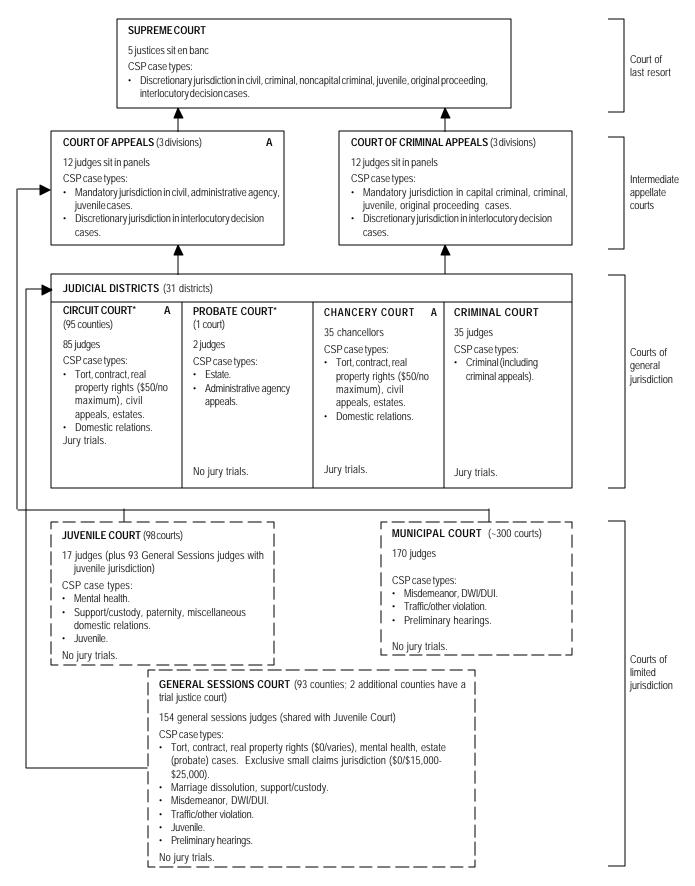
SOUTH CAROLINA COURT STRUCTURE, 2003



SOUTH DAKOTA COURT STRUCTURE, 2003

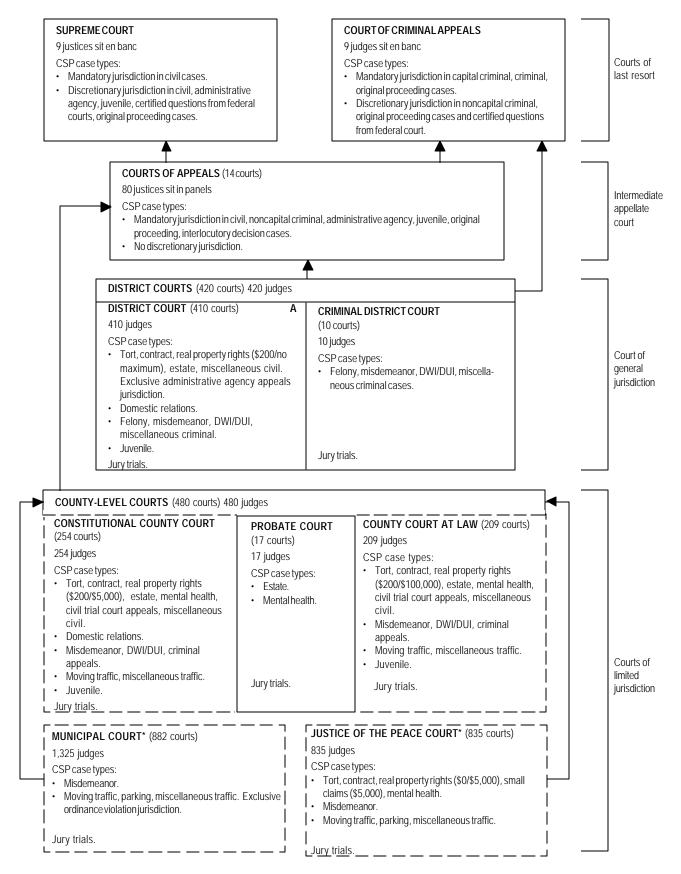


TENNESSEE COURT STRUCTURE, 2003



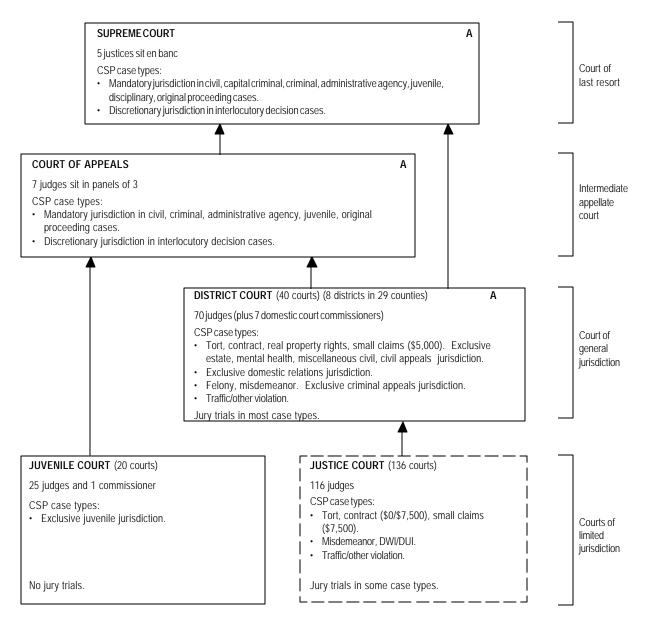
* Effective September 1, 1998 Davidson County Probate Court became a Circuit Court with Probate jurisdiction.

TEXAS COURT STRUCTURE, 2003

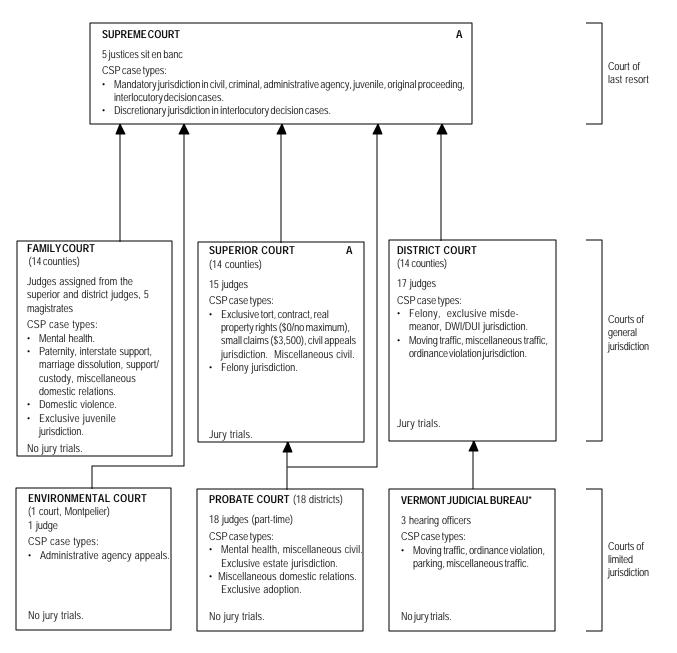


* Some municipal and justice of the peace courts may appeal to the district court.

UTAH COURT STRUCTURE, 2003



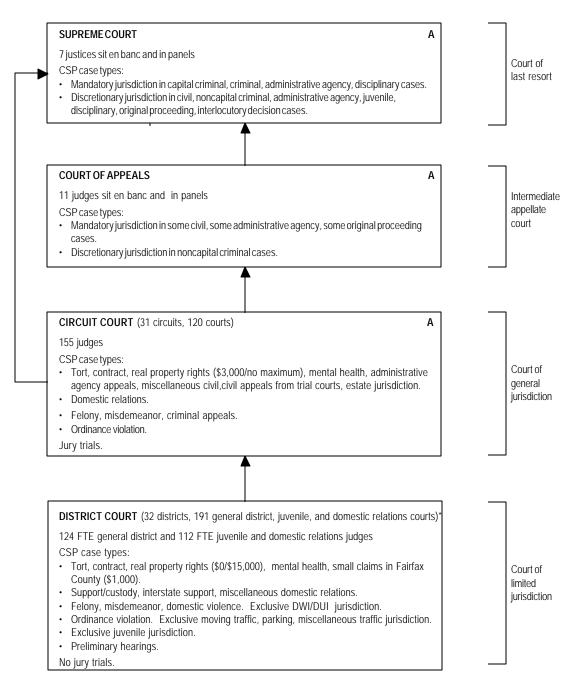
VERMONT COURT STRUCTURE, 2003



* Renamed VERMONT JUDICIAL BUREAU as of 7/1/98, this court was formerly known as the Vermont Traffic and Municipal Ordinance Bureau.

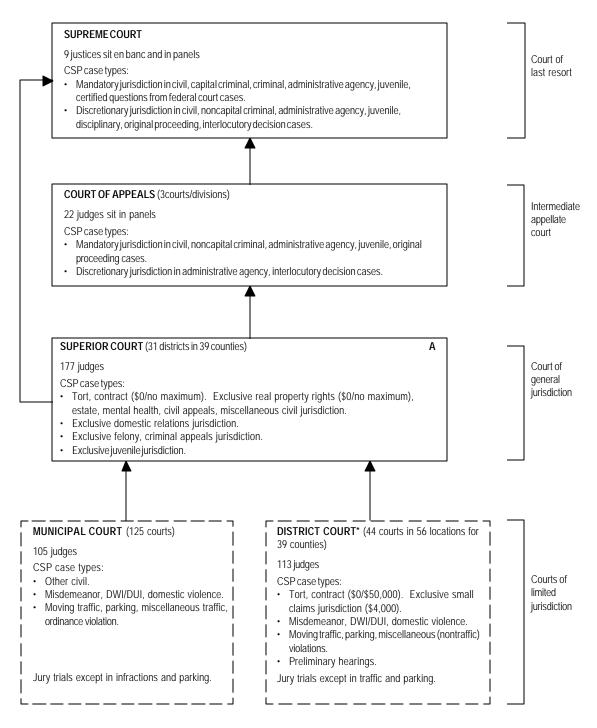
Note: An additional 28 assistant judges participate in findings of fact in Superior and Family Court cases. Some assistant judges, after special training, may hear small claims cases and traffic complaints, conduct criminal arraignments, and decide child support, parentage, and uncontested divorce proceedings. These assistant judges (who need not be attorneys) are elected to four-year terms by voters in Vermont's 14 counties.

VIRGINIA COURT STRUCTURE, 2003



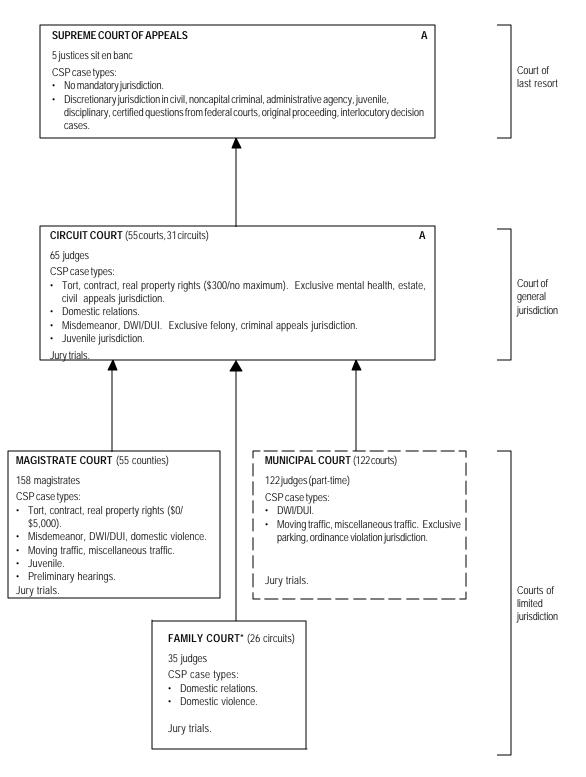
* The district court is referred to as the juvenile and domestic relations court when hearing juvenile and domestic relations cases and as the general district court for the balance of the cases.

WASHINGTON COURT STRUCTURE, 2003



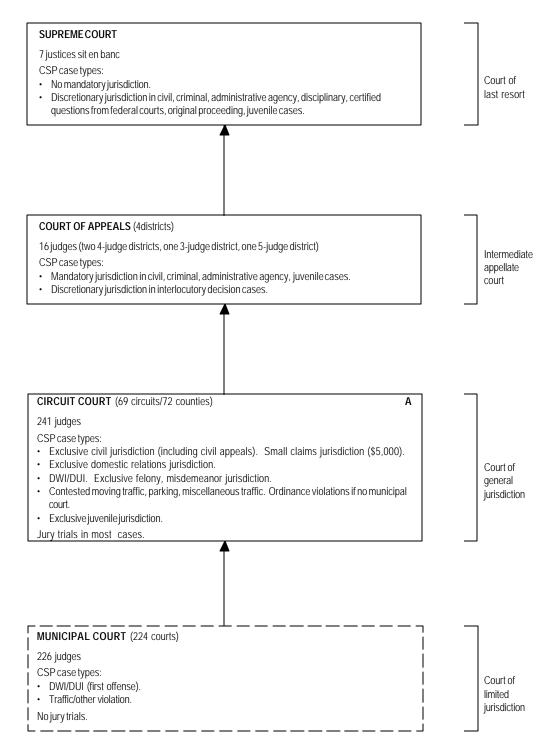
* District court provides services to municipalities that do not have a municipal court.

WEST VIRGINIA COURT STRUCTURE, 2003

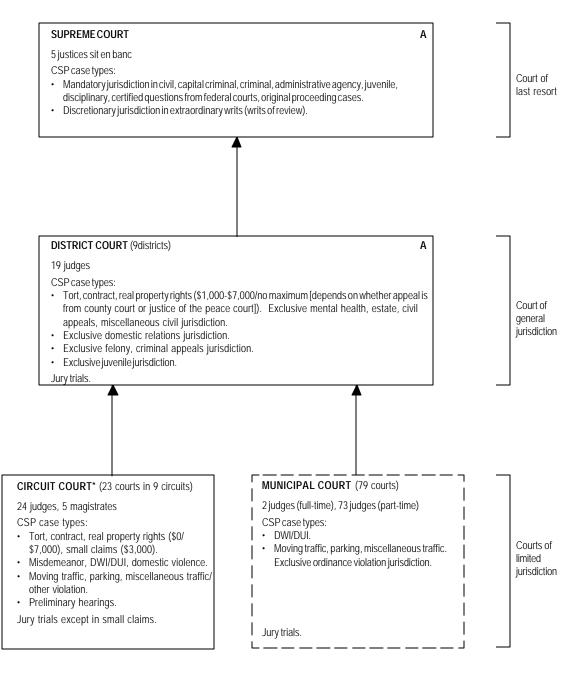


*The Family Court was created in 2002.

WISCONSIN COURT STRUCTURE, 2003



WYOMING COURT STRUCTURE, 2003



* County Courts were renamed Circuit Courts. Justice of the Peace courts were combined with the Circuit Courts in January 2003.

Jurisdiction and State Court Reporting Practices

		Reporting periods		
State	January 1, 2003 to December 31, 2003	July 1, 2002 to June 30, 2003	September 1, 2002 to August 31, 2003	October 1, 2002 to September 30, 2003
Alabama				х
Alaska		Х		Λ
Arizona		X		
Arkansas	Х	X		
California		Х		
Colorado		X		
Connecticut	Х	X		
Connecticut	A Probate Court	~		
Delaware	Probate Court	Х		
	V			
District of Columbia	Х			
Florida	X	Х		
Georgia	Х	X		
Hawaii		Х		
Idaho	Х			
Illinois	Х			
Indiana	Х	Х		
		Supreme Court		
Iowa	Х			
Kansas		Х		
Kentucky		Х		
Louisiana	Х			
Maine		Х		
Maryland		Х		
Massachusetts		Х	Х	
			Supreme Judicial Co	urt
Michigan	Х			
Minnesota	Х			
Mississippi		Х		
Missouri		X		
Montana	х			
Nebraska	×	Х		
	Supreme Court	Workers'		
	Court of Appeals	Compensation Court		
	District Court	P		
	County Court			
	Separate Juvenile			

FIGURE A: Reporting Periods for All State Courts, 2003

(continued on next page)

		Reporting periods		
State	January 1, 2003 to December 31, 2003	July 1, 2002 to June 30, 2003	September 1, 2002 to August 31, 2003	October 1, 2002 to September 30, 2003
	200011201 011 2000	04110 007 2000	, lagaet e 1, 2000	000000000000000000000000000000000000000
Nevada		X	X Supreme Court	
New Hampshire	Х			
New Jersey		Х		
New Mexico		Х		
New York	Х			
North Carolina		Х		
North Dakota	Х			
Ohio	Х			
Oklahoma		х		
Oregon	Х	~		
Pennsylvania	X			
Puerto Rico	~	Х		
Rhode Island	Х			
South Carolina	~	Х		
South Dakota		X		
Tennessee	X	X		
	Juvenile Court	~		
	Probate Court			
Texas			Х	
Utah	Х	Х	^	
otari	م Juvenile Court	~		
Vermont		Х		
Virginia	Х			
Washington	Х			
West Virginia	Х			
Wisconsin	X			
Wyoming	Х			

FIGURE A: Reporting Periods for All State Courts, 2003 (continued)

Note: Unless otherwise indicated, an "X" means that all of the trial and appellate courts in that state report data for the time period indicated by the column.

Source: State administrative offices of the courts.

		Case counted at:				Case	filed with:	reinsta	Does the court count reinstated/reopened cases in its count of new filings?		
State/Court name:	Court type	Notice of appeal	Filing of The trial record	Record plus briefs	Other point	Trial court	Appellate court	No	Rarely	Yes, or frequently as new case	
ALABAMA: Supreme Court Court of Civil Appeals Court of Criminal Appeals	COLR IAC IAC	X X X	0 0 0	0 0 0	0 0 0	X X X	0 0 0	X X X	0 0 0	0 0 0	
ALASKA: Supreme Court Court of Appeals	COLR IAC	X X	0 0	0 0	0 0	X X	0 0			EPARATELY EPARATELY	
ARIZONA: Supreme Court Court of Appeals	COLR IAC	X-CR X-CR*	O X*	0 X*	X* X	O (except indus- trial cases & civil petition for special action)	O X (only indus- trial cases & civil petition for special action)	IDE		EPARATELY EPARATELY	
ARKANSAS: Supreme Court Court of Appeals	COLR IAC	0 0	X X	0 0	0 0	X X	0 0	0 0	X X	0 0	
CALIFORNIA: Supreme Court	COLR	Χ*	Х	0	0	X (death penalty only)	COLR (if petition for review of IAC)	Х	0	0	
Courts of Appeal	IAC	Х	Х	0	0	X	0	Х	0	0	
COLORADO: Supreme Court Court of Appeals	COLR IAC	x x	0 0	0 0	0 0	0 0	X X			PARATELY PARATELY	
CONNECTICUT: Supreme Court	COLR	Х	0	0	0	х	0	X (if motion to open)	0	0	
Appellate Court	IAC	Х	0	0	Ο	Х	0	(if motion to open or if remand by COLR)	Ο	Ο	
DELAWARE: Supreme Court	COLR	х	0	0	0	0	х	х	0	0	
DISTRICT OF COLUMBIA: Court of Appeals	COLR	Х	0	0	0	Х	0	IDENT	IFIED SEF	PARATELY	

FIGURE B:	Methods of Count	ing Cases ir	State Appellate	Courts, 2003	(continued)

			Case counted at:				Case filed with:		Does the court count reinstated/reopened cases in its count of new filings?		
State/Court name:	Court type	Notice of appeal	Filing of The trial record	Record plus briefs	Other point	Trial court	Appellate court	No	Rarely	Yes, or frequently as new case	
FLORIDA: Supreme Court District Courts of Appeal	COLR IAC	X X	0 0	0 0	0 0	X X (.	IAC ADM. AGY. and Workers' Comp.)	X X	0 0	0 0	
GEORGIA: Supreme Court	COLR	0	Х	0	х	O (no	X tice of appea	0 I)	0	X (if new	
Court of Appeals	IAC	0	Х	0	Ο	Х	Х	Х	0	appeal) O	
HAWAII: Supreme Court	COLR	0	х	0	Ο	х	X (original proceedings	0	0	х	
Intermediate Court of Appe	eals IAC	Ο	Ο	0	X (when assigned by COLR)	0	0	" O	Ο	Х	
IDAHO: Supreme Court	COLR	х	0	Ο	X (appeal from trial	X (COLR i appeal		0	х	Ο	
Court of Appeals	IAC	Ο	0	0	court) X (when assigned by COLR)	from IAC O	c) O	0	Х	0	
ILLINOIS: Supreme Court Appellate Court	COLR IAC	X X	0 0	0 0	0 0	O X	X O	X X	0 0	0 0	
INDIANA: Supreme Court	COLR	0	0	0	X (any first filing, notice, record, brief, or motion)	X (only death penalty and/or sentence over 10 years)	X COLR (if petition for transfer from IAC)	0	0	X	
Court of Appeals	IAC	0	0	0	X (any first filing)	X (praecipe		0	0	X	
Tax Court	IAC	0	0	0	Х	0	0	0	0	Х	

-

			Case cou	untod at:		Casofi	iled with:	reinst		urt count ened cases new filings?
			Filing of	unieu al.		Casen	neu with.	111115	COUNTION	iew minys?
State/Court name:	Court type	Notice of appeal	The trial record	Record plus briefs	Other point	Trial court	Appellate court	No	Rarely	Yes, or frequently as new case
IOWA: Supreme Court	COLR	х	Ο	Ο	0	X (if appea from trial	X I (COLR I if appeal	Х	Ο	0
Court of Appeals	IAC	0	Ο	0	TRANSFE (if appeal from trial court)	court) ER X	from IAC) O	Х	0	0
KANSAS: Supreme Court Court of Appeals	COLR IAC	0 0	0 0	0 0	X* X*	X X	0 0	0 0	0 0	X X
KENTUCKY: Supreme Court	COLR	х	0	Ο	0	X (COLR if review is sough from IAC	t	х	0	0
Court of Appeals	IAC	Х	0	0	0	X	0	Х	0	Ο
LOUISIANA: Supreme Court Court of Appeals	COLR IAC	0 0	X X	0 0	0 0	0 0	x x	X X	0 0	0 0
MAINE: Supreme Judicial Court Sitting as Law Court	COLR	х	0	0	0	Х	0	X (if remand	O led)	X (if new appeal)
MARYLAND: Court of Appeals	COLR	0	Х	0	0	X (if direct appeal)	appeal	0	0	Х
Court of Special Appeals	IAC	0	Х	0	0	Х	from IAC) O	0	0	Х
MASSACHUSETTS: Supreme Judicial Court Appeals Court	COLR IAC	0 0	X X	0 0	0 0	X X	0 0	X O	O X (if origin dismisse prematu	ed as
								(c)	optipuod	n next nade

FIGURE B: Methods of Counting Cases i	in State Appellate Courts, 2003	(continued)
---------------------------------------	---------------------------------	-------------

			Case cou	unted at:		<u>Case f</u>	iled with:	reinsta	ated/reop	ourt count bened cases new filings?
State/Court name:	Court type	Notice of appeal	Filing of The trial record	Record plus briefs	Other point	Trial court	Appellate court	No	Rarely	Yes, or frequently is new case
MICHIGAN: Supreme Court	COLR	х	Ο	0	Ο	Ο	Х	X (if remande w/jurisdi tion	ic-	X (if new appeal)
Court of Appeals	IAC	Х	0	0	0	0	Х	retained O) 0	х
MINNESOTA: Supreme Court Court of Appeals	COLR IAC	X X	0 0	0 0	0 0	0 0	X X	X X	0 0	0 0
MISSISSIPPI: Supreme Court Court of Appeals	COLR IAC	X O	0 0		O X en assigne by COLR)	X O ed	0 0			PARATELY PARATELY
MISSOURI: Supreme Court Court of Appeals	COLR IAC	X X	0 0	0 0	0 0	X X	0 0	X X	0 0	0 0
MONTANA: Supreme Court	COLR	X (notice plus any other filing fee, record motion)		Ο	Ο	x	Ο	Х	0	0
NEBRASKA: Supreme Court Court of Appeals	COLR IAC	X X	0 0	0 0	0 0	X X	0 0	X X	0 0	0 0
NEVADA: Supreme Court	COLR	х	0	0	0	0	Х	IDENT	IFIED SEF	PARATELY
NEW HAMPSHIRE: Supreme Court	COLR	Х	0	0	0	Х	Х	X (if remande jurisdicti	ion	0
NEW JERSEY:	0015							retained		
Supreme Court Appellate Division of Superior Court	COLR IAC	x x	0 0	0 0	0 0	0 0	x x			PARATELY
								(00	ntinuada	n nevt nage)

-

Yes, or equently <u>new case</u> O RATELY
RATELY
Х
X emanded for a new trial)
0
0
Ο
х
0 0
X* X*
0 X*
_

			Case counted at:				filed with:	reinsta	Does the court count reinstated/reopened cases in its count of new filings?		
State/Court name:	Court type	Notice of appeal	Filing of The trial record	Record plus briefs	l Other point	Trial court	Appellate court	No	Rarely	Yes, or frequently as new case	
PENNSYLVANIA: Supreme Court	COLR	X (direct appeal only)	Ο	Ο	X (discre- tionary certiorari granted)	х	Х	X (if re- instated to enforce	X (if new appeal)	0 0	
Superior Court	IAC	0	Ο	0	X (when notice of appeal is filed in appellate court)	Х	Ο	order) X	Ο	Ο	
Commonwealth Court	IAC	Х	0	0	0	х	Х	O (ADM. AGY.)	0	Х	
PUERTO RICO: Supreme Court Circuit Court of Appeals	COLR IAC	X X	0 0	0 0	0 0	x x	X X			EPARATELY EPARATELY	
RHODE ISLAND: Supreme Court	COLR	О	х	0	Ο	0	х	0	0	Х	
SOUTH CAROLINA: Supreme Court Court of Appeals	COLR IAC	0 0	X O	0	0 TRANSFER	X O	X O	X X	0 0	0 0	
SOUTH DAKOTA: Supreme Court	COLR	Х	0	0	0	х	0	х	0	0	
TENNESSEE: Supreme Court Court of Appeals	COLR IAC	X X	0 0	0 0	0 0	0 0	X X (Court of		IFIED SEF		
Court of Criminal Appeals	IAC	×	0	0	0	0	Appeals) X (Court of Criminal Appeals)	IDENT	IFIED SEF	PARATELY	
TEXAS: Supreme Court Court of Criminal Appeals	COLR COLR	X O	0	0 0	O X	O X	X X			PARATELY PARATELY	
Court of Appeals	IAC	x	0	0	(any first filing) O	X	(Court of Crim. Ap O	peals)		PARATELY	

			Case cou	unted at:		Case filed with:		reinsta	Does the court count reinstated/reopened cases in its count of new filings?		
State/Court name:	Court type	Notice of appeal	Filing of The trial record	Record plus briefs	Other point	Trial court	Appellate court	e No	Rarely	Yes, or frequently as new case	
UTAH: Supreme Court	COLR	Х	0	0	0	0	X (ADM. AGY.)	0	0	0	
Court of Appeals	IAC	Х	0	0	Ο	Х	X	Ο	Х	0	
VERMONT: Supreme Court	COLR	X	Ο	0	Ο	Х	Ο	X (if dis- missed & reinstated	0	X (if after final decision or if statistical period has ended)	
VIRGINIA: Supreme Court Court of Appeals	COLR IAC	X X	0 0	0 0	0 0	O X	X O	x x	0 0	0 0	
WASHINGTON: Supreme Court Court of Appeals	COLR IAC	X X	0 0	0 0	0 0	X X	X O	X X	0 0	0 0	
WEST VIRGINIA: Supreme Court of Appeals	COLR	х	0	0	0	Х	0	X (counted as new filings as of 8/86)	0	0	
WISCONSIN: Supreme Court	COLR	0	0	0	X (when accepted by court)	0	Х	0	0	×	
Court of Appeals	IAC	Х	0	0	O O	Х	0	0	0	Х	
WYOMING: Supreme Court	COLR	Ο	х	0	Ο	0	Х	Х	0	0	

ADM. AGY. = Administrative agency cases only.

CR = Criminal cases only.

CV = Civil cases only.

DP = Death penalty cases only.

COLR = Court of last resort.

IAC = Intermediate appellate court.

- X = Yes
- 0 = No

FOOTNOTES*

Arizona-Supreme Court: Civil cases are counted when the fee is paid within 30 days after trial record is filed. Court of Appeals: Civil cases are counted when the fee is paid within 30 days after trial record is filed. Juvenile/industrial/habeas corpus cases are counted at receipt of notice or at receipt of the trial record. California-Supreme Court: Cases are counted at the notice of appeal for discretionary review cases from the IAC.

Kansas: Cases are counted at the docketing, which occurs 21 days after a notice of appeal is filed in the trial court.

Ohio-Court of Appeals: The clerk of the trial court is also the clerk of the Court of Appeals.

Oklahoma: The notice of appeal refers to the petition in error. The courts do not count reinstated cases as new filings, but do count any subsequent appeal of an earlier decided case as a new filing.

Source: State administrative offices of the courts.

		torts, contracts, real property	torts, contracts, real property		Small o	laims	
State/Court name:	Jurisdiction	Minimum/maximum	Minimum/maximum	Maximum dollar amount		Summary procedures	Lawyers permitted
ALABAMA: Circuit Court District Court	G L	\$3,000/No maximum -	- \$3,000/\$10,000	\$3,000	No	Yes	- Optional
ALASKA: Superior Court District Court	G L	0/No maximum -	0/\$50,000	\$7,500	No	Yes	Yes
ARIZONA: Superior Court Justice of the Peace	G\$ L	5,000-\$10,000/No maxim -	num - 0/ \$5,000-\$10,000	- \$2,500	- No	Yes	- No
ARKANSAS: Circuit Court	G	\$100/No maximum	-	-	-	-	-
District Court	L	-	0/\$5,000 (contract and personal property)	\$5,000	No	Yes	No
City Court	L	-	0/\$5,000 (contract and personal property)	-	-	-	-
CALIFORNIA: Superior Court	G	\$25,000/No maximum (lim	0/\$25,000 ited jurisdiction divisio	\$5,000 n)	No	Yes	No
COLORADO: District Court Water Court County Court	G G L	0/No maximum 0/No maximum -	- - 0/\$15,000	- \$7,500	- - No	- Yes	- - No
CONNECTICUT: Superior Court	G	0/No maximum	-	\$2,500	No	Yes	Yes
DELAWARE: Court of Chancery Superior Court Court of Common Ple Justice of the Peace	G G eas L L	0/No maximum 0/No maximum - -	- 0/\$50,000 0/\$15,000	- - \$15,000	- - No	- - Yes	- - Yes
DISTRICT OF COLUMBI Superior Court	A: G	\$5,001/No maximum (No minimum for real property)	-	\$5,000	Yes	Yes	Yes
FLORIDA: Circuit Court County Court	G L	\$15,001/No maximum -	- \$5,001/ \$15,000	\$5,000	Yes	- Yes	Yes

FIGURE C: Dollar Amount Jurisdiction for Original Tort, Contract, Real Property, and Small Claims Filings in State Trial Courts, 2003

		torts, contracts, real property	torts, contracts, real property		Small claims				
State/Court name:	Jurisdiction	Minimum/maximum	Minimum/maximum	Maximum dollar amount	Jury trials	Summary procedures	Lawyers permitted		
GEORGIA:									
Superior Court State Court	G L	0/No maximum 0/No maximum (No real property)	-	No max No max	Yes Yes	No No	Yes Yes		
Civil Court (Bibb & Richmond	L	-	0/\$7,500 - 0/\$25,000 (Bibb) - (Richmond)	\$25,000	Yes	Yes	Yes		
counties only) Magistrate Court	L	-	0/\$5,000	\$5,000	No	Yes	Yes		
Municipal Court (Columbus)	L	-	(No real property) 0/\$15,000	\$15,000	Yes	Yes	Yes		
HAWAII:									
Circuit Court	G	\$10,000/No maximum		-	-	-	-		
District Court	L	-	0/\$20,000 (No maximum in summary possession or ejectment)	\$3,500 (Except in residential security de- posit cases)	No	Yes	Yes		
IDAHO:									
District Court Magistrates Division	G L	0/No maximum -	0/\$10,000	\$4,000	No	Yes	No		
ILLINOIS: Circuit Court	G	0/No maximum	-	\$2,500	Yes	Yes	Yes		
INDIANA: Superior Court and Circuit Court County Court	G L	0/No maximum	0/\$10,000	\$3,000 \$3,000	No No	Yes Yes	Yes Yes		
Small Claims Court Marion County City Court	L L	-	- 0/\$500- \$3,000 (No real property)	\$6,000 -	No -	Yes -	Yes -		
IOWA:	G			¢E 000	Ne	Vac	Vac		
District Court	G	0/No maximum	-	\$5,000	No	Yes	Yes		
KANSAS: District Court	G	0/No maximum	-	\$1,800	No	Yes	No		
KENTUCKY: Circuit Court District Court	G L	\$4,000/No maximum -	- 0/\$4,000	,- \$1,500	No	Yes	- Yes		
LOUISIANA: District Court City Court, Parish C		0/No maximum -		\$2,000	No	Yes	Yes		
(New Orleans City Co (Alexandria City Cou		-	0/\$25,000 0/\$35,000	\$2,000 \$2,000	No No	Yes Yes	Yes Yes		
Justice of the Peace Court	L	_	0/\$3,000	\$2,000	No	Yes	Yes		

FIGURE C: Dollar Amount Jurisdiction for Original Tort, Contract, Real Property, and Small Claims Filings in State Trial Courts, 2003 (continued)

FIGURE C: Dollar Amount Jurisdiction for Original Tort, Contract, Real Property, and Small Claims Filings in State Trial Courts, 2003 (continued)

		torts, contracts, real property	torts, contracts, real property		Small o	laims	
State/Court name:	Jurisdiction	Minimum/maximum	Minimum/maximum	Maximum dollar amount	Jury trials	Summary procedures	Lawyers permitted
MAINE:							
Superior Court District Court	G G	0/No maximum 0/No maximum	-	- \$4,500	- No	Yes	Yes
MARYLAND:							
Circuit Court District Court	G L	\$2,500/No maximum 0/No maximum (only real property)	\$2,500/\$25,000 (only tort, contract)	\$2,500	No	Yes	Yes
MASSACHUSETTS:							
Superior Court	G	0/No maximum	-	-	-	-	-
Housing Court	L	0/No maximum	-	\$2,000	No	No	Yes
District Court Boston Municipal	L	0/No maximum	-	\$2,000	Yes	Yes	Yes
Court	L	0/No maximum	-	\$2,000	Yes	Yes	Yes
Land Court	L	0/No maximum	-	-	-	-	-
MICHIGAN:							
Circuit Court	G	\$25,000/No maximum	-	-	-	-	-
District Court	L	-	0/\$25,000	\$3,000	No	Yes	No
Municipal Court	L	-	0/\$1,500 (\$3,000 if approved by local funding unit)	\$100 (\$600 if approved)	No	Yes	No
MINNESOTA:	0	0/01-		¢7 500	N.L.) (
District Court	G	0/No maximum	-	\$7,500	No	Yes	Yes
MISSISSIPPI:							
Circuit Court	G	\$200/No maximum	-	-	-	-	-
Chancery Court County Court	L	0/No maximum	- 0/\$75,000	-	-	-	-
Justice Court			0/\$75,000	-	-	-	-
MISSOURI:	<u> </u>		0,42,000				
Circuit Court	G	0/No maximum	-	-	-	-	-
(Associate Division) L	-	0/\$25,000	\$3,000	No	Yes	Yes
MONTANA:							
District Court	G	\$50/No maximum	-	-	-	-	-
Justice of the Peac		-	0/\$7,000	\$3,000	No	Yes	No
Municipal Court City Court	L	-	0/\$7,000 0/\$7,000	\$3,000 \$3,000	No No	Yes Yes	No No
	L		0,47,000	\$3,000	110	165	NO
NEBRASKA:	C	0/No maximum					
District Court County Court	G L	0/No maximum -	0/\$15,000	- \$2,100	No	Yes	- No
NEVADA: District Court	G	\$7,500/No maximum	_	-	_	_	_
Justice Court	L		0/\$7,500	\$5,000	No	Yes	Yes
Municipal Court	L	-	0/\$2,500	-	-	-	-
NEW HAMPSHIRE:							
Superior Court	G	\$1,500/No maximum	-	-	-	-	-
District Court	Ĺ	-	0/\$25,000 (up to \$50,000 with Supreme Court approval)	\$5,000	No	Yes	Yes

FIGURE C: Dollar Amount Jurisdiction for Original Tort, Contract	, Real Property, and Small Claims Filings in State Trial Courts, 2003
(continued)	

		torts, contracts, real property	torts, contracts, real property		Small o	claims	
State/Court name: Ju	risdiction	Minimum/maximum	Minimum/maximum	Maximum dollar amount	Jury trials	Summary procedures	Lawyers permitted
NEW JERSEY: Superior Court (Law Divisio and Chancery Divisio (Law Division,		0/No maximum	-	-	-	-	-
Special Civil Part)	L	-	0/\$15,000	\$3,000 (\$5,000 for security deposit demand cases)		Yes	Yes
NEW MEXICO:							
District Court	G	0/No maximum	-	-	-	-	-
Magistrate Court	L	-	0/\$10,000	-	-	-	-
Metropolitan Court of Bernalillo County	L	-	0/\$10,000	-	-	-	-
NEW YORK:							
Supreme Court	G	0/No maximum	-	_	-	-	-
County Court	G	-	0/\$25,000	-	-	-	-
Civil Court of the City	0		0,420,000				
of New York	L	-	0/\$25,000	\$3,000	-	Yes	Yes
City Court	L	-	0/\$15,000	\$3,000	-	Yes	Yes
District Court	L	-	0/\$15,000	\$3,000	-	Yes	Yes
Court of Claims	L	0/No maximum	-	-	-	-	-
Town Court and Village			0/\$2,000	¢2.000		Mag	Vaa
Justice Court	L	-	0/\$3,000	\$3,000	-	Yes	Yes
NORTH CAROLINA:							
Superior Court	G	\$10,000/No maximum		-	-	-	-
District Court	L	-	0/\$10,000	\$4,000	No	Yes	Yes
NORTH DAKOTA: District Court	G	0/No maximum	-	\$5,000	No	Yes	Yes
OHIO: Court of Common Pleas	s G	\$500/No maximum	_	_	_	_	_
County Court	L	-	0/\$15,000	\$2,000	No	Yes	Yes
Municipal Court	L	-	0/\$15,000	\$2,000	No	Yes	Yes
OKLAHOMA:							
District Court	G	0/No maximum	-	\$3,000	Yes	Yes	Yes
OREGON:							
Circuit Court	G	\$751/No maximum	-	\$5,000	-	-	-
Justice Court	L	-	-	\$2,500	No	Yes	No
PENNSYLVANIA:							
Court of Common Pleas	s G	0/No maximum	-	-	-	-	-
District Justice	L	-	0/\$8,000	\$8,000	No	Yes	Yes
Philadelphia Municipal							
Court	L	-	0/\$10,000 (real property jurisdiction only)	\$10,000	No	Yes	Yes

FIGURE C: Dollar Amount Jurisdiction for Original Tort, Contract, Real Property, and Small Claims Filings in State Trial Courts, 2003 (continued)

		Unlimited dollar amount torts, contracts, real property	torts, contracts, real property		Small o	claims	
State/Court name:	Jurisdiction	Minimum/maximum		Maximum dollar amount		Summary	Lawyers permitted
PUERTO RICO: Court of First Instanc Superior Division Municipal Division	st Instance G Division \$0/No maximum -		0/\$3,000	- \$5,000	No	Yes	Yes
RHODE ISLAND: Superior Court District Court	G L	\$5,000/No maximum -	- \$1,500/\$5,000- \$10,000	\$1,500	- No	Yes	Yes
SOUTH CAROLINA: Circuit Court Magistrate Court	G L	\$7,500/No maximum - (No	0/\$7,500 max. in landlord-tenant	\$7,500	- Yes	- Yes	Yes
SOUTH DAKOTA: Circuit Court Magistrate Court	G L	0/No maximum	0/\$10,000	\$8,000 \$8,000	No No	Yes Yes	Yes Yes
TENNESSEE: Circuit Court, Chance Court General Sessions Co	G	actions to recover personal property)	0/\$15,000 (All civil actions in counties with population under 700,000); 0/\$25,000 (All civil actions in counties with popula- tion over 700,000)	- \$15,000- 25,000	No	Yes	Yes
TEXAS: District Court County Court at Law, tutional County Co Justice of the Peace		\$200/No maximum - -	- \$200/\$100,000 0/\$5,000	- \$5,000	- Yes	- Yes	- Yes
UTAH: District Court Justice Court	G L	0/No maximum -	- 0/\$7,500	- \$7,500	No	Yes	Yes
VERMONT: Superior Court	G	0/No maximum	-	\$3,500	Yes	Yes	Yes
VIRGINIA: Circuit Court District Court	G L	\$3,000/No maximum -	- 0/\$15,000	-	-	-	-
WASHINGTON: Superior Court District Court	G L	0/No maximum -	0/\$50,000	- \$4,000	- No	Yes	- No
WEST VIRGINIA: Circuit Court Magistrate Court	G L	\$300/No maximum -	- 0/\$5,000		-		-

FIGURE C: Dollar Amount Jurisdiction for Original Tort, Contract, Real Property, and Small Claims Filings in State Trial Courts, 2003 (continued)

		Unlimited dollar amount Limited dollar amoun torts, contracts, real property real property		t Small claims				
State/Court name:	Jurisdiction	Minimum/maximum	Minimum/maximum	Maximum dollar amount	Jury trials	Summary procedures	Lawyers permitted	
WISCONSIN: Circuit Court	G	0/No maximum	-	\$5,000	Yes	Yes	Yes	
WYOMING: District Court Circuit Court	G\$ L	1,000-\$7,000/No maximu -	um - 0/\$7,000	\$3,000	No	Yes	Yes	

JURISDICTION CODES:

- G = General jurisdiction court.L = Limited jurisdiction court.
- = Information not available.

Source: State administrative offices of the courts.

iction <u>a cri</u> i Informa Comp i In i Informa Comp i Informa	of counting minal case tion/Indictment omplaint laint/warrant dictment omplaint tion/indictment omplaint omplaint	One X X X X X X		Single charge Iltiple charg ultiple coun		Single incident (unlimited # of charges) X X X X X	One or more incidents
C Comp In C C C C C C C	omplaint diaint/warrant dictment omplaint tion/indictment omplaint	X X X X				× × ×	
C Comp In C C C C C C C	omplaint diaint/warrant dictment omplaint tion/indictment omplaint	X X X X				× × ×	
Comp In C Informa C C C	dictment omplaint tion/indictment omplaint	x x x				×	
i In Ci i Informa Ci Ci i Informa	dictment omplaint tion/indictment omplaint	X X				х	
C Informa C C	omplaint tion/indictment omplaint	Х					
C Informa C C	omplaint tion/indictment omplaint	Х					
i Informa C C C	tion/indictment omplaint		mı	ultiple coun	Its	Х	
C C i Informa	omplaint	х					
C C i Informa	omplaint	Х					
C Informa	•						Х
C Informa	•			Vari	es with jurisdie	ction*	
					es with jurisdie		
	tion/indictment	Х					Х
	omplaint	Х		Х			
С	omplaint	Х		Х			
i Compla	aint/indictment	Х				Х	
Informat	ion/advisement	X					Х
		x					X
i Informa	tion/indictment	Х				Х	
i Informa	tion/indictment	Х				Х	
С	omplaint	Х				Х	
		Х				Х	
		Х				Х	
С	omplaint	Х		Х			
		х				Х	
i Informa	tion/indictment	Х			(pro	osecutor decid	des)
		X			VI	Х	,
	Compla Informa Informa C C C C C C M Informa	Complaint/summons Information/indictment Information/indictment Complaint Complaint Complaint Complaint Complaint Complaint	Complaint/summonsXInformation/indictmentXInformation/indictmentXComplaintXComplaintXComplaintXComplaintXComplaint/information/XInformation/indictmentX	Complaint/summons X Information/indictment X Information/indictment X Complaint X Complaint X Complaint X Complaint X Complaint X Complaint X Complaint/information/ X Information/indictment X	Complaint/summons X Information/indictment X Information/indictment X Complaint X Complaint/information/ X Information/indictment X	Complaint/summons X Information/indictment X Information/indictment X Complaint X Information/information/ X Information/indictment X Information/indictment X	Complaint/summons X Information/indictment X Information/indictment X Information/indictment X Complaint X Complaint/information/ X Information/indictment X Information/indictment X

FIGURE D: Criminal Case Unit of Count Used by State Trial Courts, 2003

			Number	of defendants	С	ontents of cha	rging docur	nent
State/Court name: Jur	isdiction	Point of counting a criminal case	One	One or more	Single charge	Single incident (set # of charges per case)		
GEORGIA:								
Superior Court		ndictment/accusation		Х			Х	
State Court		Accusation/citation	V	Х			Х	
Magistrate Court	L	Accusation/citation	X X				X	
Probate Court Municipal Court	L L	Accusation/citation Accusation/citation	X				X X	
County Recorder's Court		Accusation/citation	X				X	
Municipal Courts and the City Court of Atlanta	L	Accusation/citation	x				Х	
HAWAII:								
Circuit Court		Complaint/indictment	Х				Х	most serious
District Court	LI	nformation/complaint	Х		Х			charge)
IDAHO:								
District Court	G	Citation		X				X
Magistrates Division	LI	nformation/complaint		Х				Х
ILLINOIS: Circuit Court	G li	nformation/indictment		Х			Х	
	GI	nonnation/indictment		^			^	
INDIANA:								
Superior Court and Circuit Court	G lı	nformation/indictment	Х				Х	(may not be consistent)
County Court	LI	nformation/complaint	х				Х	(may not be
City Court and Town Cour	t L II	nformation/complaint	Х				Х	consistent) (may not be consistent)
IOWA:								
District Court	G li	nformation/indictment	Х				Х	
KANSAS:								
District Court	G	First appearance	Х				Х	
Municipal Court	L	First appearance	Х				Х	
KENTUCKY:	-							
Circuit Court		nformation/indictment	Х				Х	
District Court	L	Complaint/citation	Х				Х	
LOUISIANA:	C	-f) (= n'					
District Court		nformation/indictment				Varies	V	
Family and Juvenile City and Parish Court		nformation/complaint nformation/complaint	X X				X X	
MAINE:		1						
Superior Court	G li	nformation/indictment	Х				Х	
District Court	G I	nformation/complaint	х				Х	

FIGURE D: Criminal Case Unit of Count Used by State Trial Courts, 2003 (continued)

			Number	of defendants	С	contents of charging c	locum	ent
State/Court name:	Jurisdictio	Point of counting n a criminal case	One	One or more	Single charge	# of charges (unlin	ngle dent nited # arges)	
MARYLAND:								
Circuit Court District Court	G L C	Information/indictment itation/information/docke	X et X				X X	
MASSACHUSETTS:								
Superior Court	G	Information/indictment	Х				Х	
Housing Court	L	Complaint	Х				Х	
District Court	L	Complaint	Х				X	
Boston Municipal Ct. Juvenile Court	L	Complaint Complaint	X X				X X	
MICHIGAN:		Complaint	~					
Circuit Court	G	Information	Х				х	
District Court	L	Complaint	×				^ X	
Municipal Court	L	Complaint	X				X	
MINNESOTA:	L	Compidint	Λ				~	
District Court	G	First appearance	Х			2	Κ*	
MISSISSIPPI:								
Circuit Court	G	Indictment	Х				Х	
County Court	L	Indictment	Х				Х	
Justice Court	L	Indictment	Х				Х	
Municipal Court	L	Indictment	Х				Х	
MISSOURI:								
Circuit Court	G	Information/indictment		Х			Х	
(Associate Division)	L	Complaint/Information		Х			Х	
MONTANA:								
District Court	G	Information/indictment		Х			Х	
Justice of Peace Court	L	Complaint	Х				Х	
Municipal Court	L	Complaint	Х				Х	
City Court	L	Complaint	Х				Х	
NEBRASKA:								
District Court	G	Information/indictment	Х				X c	(not consistently observed
County Court	L	Information/complaint	Х				Х	statewide)
NEVADA:								
District Court	G	Information/indictment	Х				Х	
Justice Court	Ĺ	Complaint	Х				Х	
Municipal Court	L	Complaint	Х				Х	
NEW HAMPSHIRE:								
Superior Court	G	Information/indictment	Х				Х	
District Court	L	Complaint	Х				Х	
NEW JERSEY: Superior Court (Law Divis	cion) C	Indictment/accusation	Х				Х	
Municipal Court	sion) G L	Complaint	X		Х		^	
municipal court	L	Complaint	~		~			

FIGURE D: Criminal Case Unit of Count Used by State Trial Courts, 2003 (continued)

State/Court name: Jun NEW MEXICO: District Court Magistrate Court Bernalillo County Metropolitan Court Municipal Court NEW YORK: Supreme Court County Court Criminal Court of the City of New York District Court and City Co	risdiction G L L G G L DurtL L	Point of counting a criminal case Complaint Complaint Complaint Complaint Indictment Indictment Indictment Docket Docket	One X X X X X X X X X	One or more	Varie: Varie:	per case)	(unlimited # of charges) X X X X x x x n prosecutor	One or more incidents
District Court Magistrate Court Bernalillo County Metropolitan Court Municipal Court NEW YORK: Supreme Court County Court Criminal Court of the City of New York	L L G G L DurtL	Complaint Complaint Compaint Indictment Indictment Docket Docket	× × ×		Varie: Varie:	s depending c	X X X on prosecutor	
Magistrate Court Bernalillo County Metropolitan Court Municipal Court NEW YORK: Supreme Court County Court Criminal Court of the City of New York	L L G G L DurtL	Complaint Complaint Compaint Indictment Indictment Docket Docket	× × ×		Varie: Varie:	s depending c	X X X on prosecutor	
Bernalillo County Metropolitan Court Municipal Court NEW YORK: Supreme Court County Court Criminal Court of the City of New York	G G L DurtL	Complaint Compaint Indictment Indictment Docket Docket	x x x x x		Varie: Varie:	s depending c	X X on prosecutor	
Metropolitan Court Municipal Court NEW YORK: Supreme Court County Court Criminal Court of the City of New York	L G G L DurtL	Compaint Indictment Indictment Docket Docket	× × × ×		Varie: Varie:	s depending c	X on prosecutor on prosecutor	
Municipal Court NEW YORK: Supreme Court County Court Criminal Court of the City of New York	L G G L DurtL	Compaint Indictment Indictment Docket Docket	× × × ×		Varie: Varie:	s depending c	X on prosecutor on prosecutor	
Supreme Court County Court Criminal Court of the City of New York	G L purtL	Indictment Docket Docket	x x		Varie: Varie:	s depending c	on prosecutor	
Supreme Court County Court Criminal Court of the City of New York	G L purtL	Indictment Docket Docket	x x		Varie: Varie:	s depending c	on prosecutor	
County Court Criminal Court of the City of New York	G L purtL	Docket Docket	х		Varie: Varie:	s depending c	on prosecutor	
Criminal Court of the City of New York	ourtL	Docket			Varie		-	
	ourtL	Docket				s depending c		
District Court and City Co			Х				on prosecutor	
	L	Docket			Varies	s depending c	on prosecutor	
Town Court and Village Justice Court	L	DUCKEL	\sim		Voria	c doponding a	n procesuter	
			Х		varies	s depending c	on prosecutor	
NORTH CAROLINA:								
Superior Court	G	Indictment/Transfer	Х			s depending c		
District Court	L	Warrant/summons	Х		Varies			
NORTH DAKOTA:								
District Court	G	Information	Х				х	
Municipal Court	L	Information	X				X	
OHIO:								
Court of Common Pleas	G	Arraignment	х				Х	
County Court	Ĺ	Warrant/summons	Х				X	
Municipal Court	L	Warrant/summons	Х				Х	
Mayor's Court	L	Warrant/summons	Х				Х	
OKLAHOMA:								
District Court	G I	nformation/indictment		Х				Х
OREGON:								
Circuit Court		Complaint/indictment	Х				Х	
Justice Court	L	Complaint	Х	(numbe		es not consiste	ent statewide)	
Municipal Court	L	Complaint	Х		Х			
PENNSYLVANIA:								
Court of Common Pleas	G	Information	Х				Х	
District Justice	L	Complaint	Х				X	
Philadelphia Municipal	L	Complaint	X				Х	
Pittsburgh City Magistrate	es L	Complaint	Х				Х	
PUERTO RICO:								
Court of First Instance	G	Accusation	Х		Х			
							continued on i	

FIGURE D: Criminal Case Unit of Count Used by State Trial Courts, 2003 (continued)

			Number of	of defendants	Contents of charging document				
State/Court name: Ju	risdiction	Point of counting a criminal case	One	One or more	Single charge	Single incident (set # of charges per case)	Single incident (unlimited # of charges)	One or more incidents	
RHODE ISLAND: Superior Court District Court	G li L	nformation/indictment Complaint	X X				Х	х	
SOUTH CAROLINA: Circuit Court	G	Warrant/summons/ direct indictment	х				х		
Magistrate Court Municipal Court	L L	Warrant/summons Warrant/summons	X X				X X		
SOUTH DAKOTA: Circuit Court	G	Complaint	Х				х		
Magistrate Court	L	Complaint	Х				Х		
TENNESSEE: Circuit and Criminal Cour General Sessions Court Municipal Court	rt G lı L L	nformation/indictment No data reported No data reported	х		х				
TEXAS: District Court County-level Courts		nformation/indictment Complaint/information	X X				X X		
Municipal Court Justice of the Peace Cou	L Irt L	Complaint Complaint	X X		X X				
UTAH: District Court Justice Court	G L	Information Citation	Х	Х			Х	Х	
VERMONT: District Court Superior Court	G G li	Arraignment nformation/indictment	x x				Х	х	
VIRGINIA: Circuit Court District Court	G li L	nformation/indictment Warrant/summons	X X		X X				
WASHINGTON: Superior Court District Court Municipal Court	G L L	Information Complaint/citation Complaint/citation	X X X				X ypically no m han 2 charge:		
WEST VIRGINIA: Circuit Court Magistrate Court Municipal Court	G li L L	nformation/indictment Complaint Complaint	X X X		X X			х	
WISCONSIN: Circuit Court Municipal Court	G L	Initial appearance Complaint/citation*	Х	Х	Х			Х	

FIGURE D: Criminal Case Unit of Count Used by State Trial Courts, 2003 (continued)

FIGURE D: Criminal Case Unit of Count Used by State Trial Courts, 2003 (continued)

			Number of defendants		Contents of charging document			
State/Court name:	Point of counting Jurisdiction a criminal case		One	One or more	Single charge	Single Single incident (set incident # of charges (unlimited # per case) of charges)		One or more incidents
WYOMING: District Court		nformation/indictment		X				X
Circuit Court Municipal Court	L Ir L	nformation/indictment Citation/complaint	Х	Х	Х			Х

JURISDICTION CODES:

- G = General jurisdiction court.
- L = Limited jurisdiction court.

FOOTNOTES*

- Arizona-Varies in limited jurisdiction courts. Prosecutor can file long form. Long form can involve one or more defendants and/or charges. Misdemeanors can also be included on citations.
- Minnesota-District Court-The unit of count for all gross misdemeanor and felony cases is single defendantsingle charge, but for misdemeanor cases the unit of count is single defendant-one/more charges.
- Wisconsin-Municipal Court-The disposition of the complaint/ citation is the point at which a criminal case is counted.

Source: State administrative offices of the courts.

	_	Filings are counted		Dispositio	on counted	
State/Court name:	Jurisdiction	At intake or referral	At filing of petition or complaint	At adjudication of petition	At disposition of juvenile	Age at which juvenile jurisdiction transfers to adult courts
ALABAMA: Circuit Court District Court	G L		x x	X X		18 18
ALASKA: Superior Court District Court	G L		x x	X X		18 18
ARIZONA: Superior Court	G		Х	Х		18
ARKANSAS: Circuit Court	G		х		Х	18*
CALIFORNIA: Superior Court	G		Х	Х		18
COLORADO: District Court (includes Denver Juv	G venile Court)		х		Х	18
CONNECTICUT: Superior Court Probate Court	G L	X X			X X	16 16
DELAWARE: Family Court	L (special)		х	Х		18
DISTRICT OF COLUMBI. Superior Court	A: G	х			х	18*
FLORIDA: Circuit Court	G		х	х		18
GEORGIA: Juvenile Court	L (special)		х		Х	17*
HAWAII: Circuit Court	G (Family Court Division	Х)		Х		18*
IDAHO: District Court Magistrates Division	G L		X X	X X		18 18
ILLINOIS: Circuit Court	G		Х		Х	17 (15 for first-degree murder, aggravated criminal sexual assault, armed robbery, robbery with a firearm, and unlawful use of weapons on school grounds)

FIGURE E: Juvenile Unit of Count Used in State Trial Courts, 2003

(continued on next page)

-

		Filings ar	e counted	Dispositio	on counted	_	
State/Court name:	Jurisdiction	At intake or referral	At filing of petition or complaint	At adjudication of petition	At disposition of juvenile	Age at which juvenile jurisdiction transfers to adult courts	
INDIANA: Superior Court and Circuit Probate Court	Court G L		× ×	××		18 18	
IOWA: District Court	G		х	Х		18	
KANSAS: District Court	G		Х		Х	18 14 (for traffic violation) 16 (for fish and game) 14 (if waived to adult status)	
KENTUCKY: Circuit Court District Court	G L		× ×	x x		18 18	
LOUISIANA: District Court Family and Juvenile Court City Court and Parish Court	G G t L		X X X	X X X		17 17* 17	
MAINE: District Court	G		Х	Х		18	
MARYLAND: Circuit Court	G		х		х	18	
MASSACHUSETTS: District Court Juvenile Court Probate and Family Court	L L L		X X X	X X X		17 17 17	
MICHIGAN: Circuit Court	G		Х		Х	17	
MINNESOTA: District Court	G		Х	Х		18	
MISSISSIPPI: County Court Chancery Court	L L		X X	X X		18 18	
MISSOURI: Circuit Court	G		Х	Х		17	
MONTANA: District Court	G		Х		Х	18	

FIGURE E: Juvenile Unit of Count Used in State Trial Courts, 2003 (continued)

		Filings are counted		Dispositi	on counted	
State/Court name:	Jurisdiction	At intake or referral	At filing of petition <u>or complaint</u>	At adjudication	At disposition <u>of juvenile</u> tra	Age at which juvenile jurisdiction ansfers to adult courts
NEBRASKA: Separate Juvenile Court County Court	L L		X X		X X	18 18
NEVADA: District Court	G		Х		Varies by district	18*
NEW HAMPSHIRE: District Court	L		Х		Х	17 16 (for traffic violation) 15 (for some felony charges)
Probate Court	L		Х		Х	17
NEW JERSEY:* Superior Court	G	Х			Х	18 complaint
NEW MEXICO: District Court	G		Х	Х		18
NEW YORK: Family Court	L		Х		Х	16 (except for specified felonies, 13, 14, 15)
NORTH CAROLINA: District Court	L		X	X		16 (age 13 or older may be transferred [after notice hear- ing and court finds probable cause] only as follows: if the offense is first degree murder, the court must transfer jurisdiction; for other felony-level offenses, the court may exercise dis- cretion to transfer jurisdiction.)
NORTH DAKOTA: District Court	G		х		Х	18
OHIO: Court of Common Pleas	G	X (warrant)			Х	18

FIGURE E: Juvenile Unit of Count Used in State Trial Courts, 2003 (continued)

(continued on next page)

-

		Filings are counted		Dispositio	n counted	-	
State/Court name:	Jurisdiction	At intake or referral	At filing of petition or complaint	At adjudication	At dispositior <u>of juvenil</u> e	Age at which juvenile jurisdiction transfers to adult courts	
OKLAHOMA: District Court	G		X (case number)	Х		18	
OREGON: Circuit Court	G		Х	Dispositions ar not counted	е	18*	
PENNSYVLANIA: Court of Common Pleas	G	X (delinguency	X) (dependency)	Х		18	
PUERTO RICO: Court of First Instance	G		X		X c pi	18 (but ourt keeps authority until rocessed minor turns 21)	
RHODE ISLAND: Family Court	L	Х		Х	ł	18 (court can keep jurisdiction until 21)	
SOUTH CAROLINA: Family Court	L		х	х		17*	
SOUTH DAKOTA: Circuit Court	G		х	х		18	
TENNESSEE: General Sessions Court Juvenile Court	L	х	(Data ar	e reported with Juv	venile Court da X	ata) 18	
TEXAS: District Court County-level Court	G L		X X		X X	17 17	
UTAH: Juvenile Court	L		Х		Х	18	
VERMONT: Family Court	G		Х		Х	16*	
VIRGINIA: District Court	L		Х		Х	18	
WASHINGTON: Superior Court	G		Х	Х		18	
WEST VIRGINIA: Circuit Court Magistrate Court	G L		X X		X X	18 18	
WISCONSIN: Circuit Court	G		Х	Х		17	
WYOMING: District Court	G		Х	Х		19	

FIGURE E: Juvenile Unit of Count Used in State Trial Courts, 2003 (continued)

JURISDICTION CODES:

- G = General jurisdiction court.
- L = Limited jurisdiction court.

FOOTNOTES*

- Arkansas-At 14, if certain offenses are committed or other factors are involved (e.g., if offense is a felony if committed by an adult and juvenile has been adjudicated delinquent three times within the last two years for acts that would have been felonies if committed by an adult.
- District of Columbia-Depending on the severity of the offense a juvenile between the ages of 16-18 can be charged as an adult.
- Georgia-Age 18 for deprived juveniles. If 13 and certain offenses are committed (7), Superior Court has jurisdiction unless transferred to Juvenile Court.
- Hawaii- At age 14, jurisdiction may be waived if certain offences are committed or other factors are involved (e.g. the offence would constitute a class A felony if committed by an adult, the offense resulted in serious bodily injury to the victim, or the juvenile has one or more prior adjudications for acts that would constitute a felony if committed by an adult). At age 16, jurisdiction may be waived if certain offenses are committed that would constitute a felony if committed by an adult.

- Louisiana- At age 14 for armed robbery with firearm, aggravated kidnapping, aggravated battery with discharge of firearm. At age 15 for armed robbery, 2nd degree kidnapping, second or subsequent aggravated battery or aggravated battery with firearm, aggravated burglary, second or subsequent aggravated burglary or burglary of inhabited dwelling, manslaughter, attempted 1st or 2nd degree murder, and simple or forcible rape.
- Nevada-Unless certified at a younger age because of felony charged.
- New Jersey-All signed juvenile delinquency complaints are filed with the court and are docketed upon receipt (and therefore counted). Once complaints have been docketed they are screened by Court Intake Services and decisions are made as to how complaints will be processed (e.g., diversion, court hearings, etc.).
- Oregon-At age 15, if certain felony offenses are alleged. Up to age 21 for certain status offenses.
- South Carolina-At age 16, if certain felony offenses are alleged.
- Vermont-At 10, if certain offenses are committed or other factors are involved.

Source: State administrative offices of the courts.

			Trial Cou	rt Appeals		
State/Court name:	Jurisdiction	Administrative Agency Appeals	Civil	Criminal	Type of Appeal	Source of Trial Court Appeal
ALABAMA: Circuit Court	G	х	Х	Х	de novo	District, Probate, Municipal Courts
ALASKA: Superior Court	G	Х	0	Ο	de novo	
		Х	Х	х	on the record	District Court
ARIZONA: Superior Court	G	Х	х	Х	de novo (if no record)	Justice of the Peace, Municipal Court
ARKANSAS: Circuit Court	G	0	Х	Х	de novo	Court of Common Pleas, County, Districtl, and City
CALIFORNIA: Superior Court	G	х	х	Х	de novo on the record	Limited Jurisdiction Division
COLORADO: District Court	G	Х	Х	0	on the record	County and Municipal Court of Record
County Court	L	0	Х	Х	de novo not of record	Municipal Court
CONNECTICUT: Superior Court	G	Х	Х	Ο	de novo or on the record	Probate Court
DELAWARE: Superior Court	G	0	X (arbitration)	Ο		Superior Court
		0 0 0	O X O	X X X	on the record de novo	Family Court Common Pleas Municipal Court of
Court of Common Pleas	L	0	х	Х	de novo	Wilmington Justice of the Peace, Alderman's Courts
DISTRICT OF COLUMBIA: Superior Court	G	Х	0	0	on the record	Office of Employee Appeals, Administra- tive Traffic Agency
FLORIDA: Circuit Court	G	Ο	х	Ο	de novo on the record	County Court
		0	0	х	on the record	County Court

FIGURE F: State Trial Courts with Incidental Appellate Jurisdiction, 2003

			Trial Court Appeals			
State/Court name:	Jurisdiction	Administrative Agency Appeals	Civil	Criminal	Type of Appeal	Source of Trial Court Appeal
GEORGIA: Superior Court	G	Х	Х	0	de novo or on the record	Probate Court, Magistrate Court
		Ο	0	Х	de novo, on the record, or certiorari	Probate Court, Municipal Court, Magistrate Court, County Recorder's Court
State Court	L	0 0	X O	O X	certiorari on the record	Magistrate Court County Recorder's Court
HAWAII: Circuit Court	G	Х	0	0	de novo	
IDAHO: District Court	G	X (small claims only)	Х	Х	de novo	Magistrates Division
		O	Х	Ο	on the record	Magistrates Division
ILLINOIS: Circuit Court	G	Х	Ο	О	on the record	
INDIANA: Superior Court and Circuit Court	G	х	x	х	de novo	City and Town Courts
IOWA: District Court	G	x	0	0	de novo	
		0	Х	Х	on the record	Magistrates Division
KANSAS: District Court	G	х	х	Х	criminal on the record civil on the record	Criminal (from Municipal Court) Civil (from limited jurisdiction judge)
KENTUCKY: Circuit Court	G	х	х	Х	on the record	District Court
LOUISIANA: District Court	G	Х	Х	Х	on the record de novo	City and Parish Justice of the Peace, Mayor's Courts
MAINE: Superior Court	G	Х	Х	х	on the record	District Court
MARYLAND: Circuit Court	G	Х	Х	Х	de novo, on the record	District Court

FIGURE F: State Trial Courts with Incidental Appellate Jurisdiction, 2003 (continued)

			Trial Co	urt Appeals		Course of
State/Court name:	Jurisdiction	Administrative Agency Appeals	Civil	Criminal	Type of Appeal	Source of Trial Court Appeal
MASSACHUSETTS: Superior Court	G	х	Х	0	de novo, on the record	Limited jurisdiction courts
MICHIGAN: Circuit Court	G	x	х	х	de novo	Municipal Court
					on the record	District, Municipal, and Probate Courts
MINNESOTA: District Court	G	0	х		de novo	Conciliation Division
MISSISSIPPI:						
Circuit Court	G	Х	Х	Х	on the record	County Court
		0	0	Х	de novo	Municipal Courts
		0	Х	Х	de novo	Justice Courts
Chancery Court	L	Х	Х	Х	on the record	Commission
MISSOURI: Circuit Court	G	х	Ο	Ο	on the record	
		Х	Х	Ο	de novo	Municipal Court, Associate Divisions
MONTANA:						
District Court	G	Х	Х	0	de novo and on the record	Justice of Peace, Municipal, City Crts, and State Boards
		Ο	0	Х	de novo	
NEBRASKA:						
District Court	G	Х	0	Ο	de novo on the record	
		0	Х	Х	on the record	County Court
NEVADA:						
District Court	G	Х	Х	Х	on the record	Justice Court
		0	0	Х	de novo	Municipal Court
		0	0	Х	on the record	If Municipal Court is designated court of record
NEW HAMPSHIRE:						
Superior Court	G	Х	0	Х	de novo	District
NEW JERSEY:						
Superior Court	G	0	0	Х	de novo on the record	Municipal Court
NEW MEXICO: District Court	G	х	Х	х	de novo	Magistrate, Probate, Municipal, Bernalillo County Metropolitan Courts

FIGURE F: State Trial Courts with Incidental Appellate Jurisdiction, 2003 (continued)

		A	Trial Co	urt Appeals		Course of
State/Court name:	Jurisdiction	Administrative Agency Appeals	Civil	Criminal	Type of Appeal	Source of Trial Court Appeal
NEW YORK:						
County Court	G	Ο	Х	Х	on the record	City, Town & Village Justice Courts
NORTH CAROLINA:						
Superior Court	G	X	0	X	de novo	District Court
		Х	0	0	de novo on the record	
		Х	0	Ο	on the record	
District Court	L	0	Х	Х	de novo	Magistrates
NORTH DAKOTA:						
District Court	G	Х	0	0	on the record	Municipal Court
					except for Municipal Cour	
					which is de nov	
OHIO:						
Court of Common Pleas	G	Х	0	0	de novo and	
					on the record	
County Court	L	0	0	Х	de novo	Mayor's Court
Municipal Court Court of Claims	L	O X	0	X O	de novo	Mayor's Court
	L	^	0	0	de novo	
OKLAHOMA:	-					
District Court	G	Х	0	Х	de novo on the record	Municipal Court Not of Record
Court of Tax Review	L	Х	0	Ο	de novo on	NOT OF RECORD
					the record	
OREGON:						
Circuit Court	G	Х	Х	Х	on the record	County Court,
						Municipal Court,
Tax Court	G	Х	0	0	on the record	Justice Court
	0	Λ	0	0	on the record	
PENNSYLVANIA: Court of Common Pleas	C	V	V	0	on the record	Dhilodolphio
Court of Common Pleas	G	Х	Х	0	on the record	Philadelphia Municipal, District
						Justice, Philadelphia
						Traffic, Pittsburgh
						City Magistrates
PUERTO RICO:	_		_	_		
Court of First Instance	G	Х	0	0	on the record	
RHODE ISLAND: Superior Court	G	Х	0	0	on the record	
	0	0	X	X	de novo	District, Municipal,
		X	0	0		Probate Courts
District Court	L	Х	0	0	on the record	
SOUTH CAROLINA: Circuit Court	G	Х	Х	Х	de novo on	Magistrate, Probate,
	5	~	~	Λ	the record	Municipal Courts

FIGURE F: State Trial Courts with Incidental Appellate Jurisdiction, 2003 (continued)

		Administrative	Trial C	ourt Appeals		Source of
State/Court name:	Jurisdiction	Administrative Agency Appeals	Civil	Criminal	Type of Appeal	Trial Court Appeal
SOUTH DAKOTA: Circuit Court	G	X	0	0	de novo and on the record	
		Ο	Х	Х	de novo	Magistrates Division
TENNESSEE: Circuit, Criminal and Chancery Courts	G	х	Х	Х	de novo	General Sessions, Municipal, and Juvenile Courts
TEXAS: District Court	G	Х	х	0	de novo	Municipal Court not of record, Justice of
County-level Courts	L	Ο	Х	Х	de novo	the Peace Courts Municipal Court not of record, Justice of the Peace Courts
					de novo on the record	Municipal Courts of record
UTAH: District Court	G	Х	Х	Х	de novo	Justice Courts
VERMONT: Superior Court	G	х	х	0	de novo or on the record	Probate Court; small claims appealed within Superior Court system
VIRGINIA: Circuit Court	G	X O	O X	O X	on the record de novo	District Court
WASHINGTON: Superior Court	G	х	Х	Х	de novo and de novo on the record	District, Municipal Courts
WEST VIRGINIA: Circuit Court	G	X O	O X	O X	on the record de novo	Municipal Court Magistrate Court (if
			Х	Х	on the record	no jury trial) Magistrate Court (jury trials and
			Х		on the record	preliminary hearings) Family Court
WISCONSIN: Circuit Court	G	x	Х	X (first offense DWI/DUI only)	de novo	Municipal Court
WYOMING: District Court	G	Х	Х	X	de novo on the record	Justice of the Peace, Municipal, County Courts

JURISDICTION CODES:

- G = General jurisdiction court.
- L = Limited jurisdiction court.
- = Information not available.
- X = Yes
- O = No

Definitions of types of appeal:

- certiorari: An appellate court case category in which a petition is presented to an appellate court asking the court to review the judgment of a trial court or administrative agency, or the decision of an intermediate appellate court.
- first instance: If dissatisfied with the de novo verdict of the judge, defendant can go before the jury.

- de novo: An appeal from one trial court to another trial court that results in a totally new set of proceedings and a new trial court judgment.
- de novo on the record: An appeal from one trial court to another trial court that is based on the record and results in a new trial court judgment.
- on the record: An appeal from one trial court to another trial court in which procedural challenges to the original trial proceedings are claimed, and an evaluation of those challenges are made-there is not a new trial court judgment on the case.

Source: State administrative offices of the courts.

FIGURE G:	Number of Authorized Justices/Judges in State Courts, 2003

State:	Court(s) of last resort	Intermediate appellate court(s)	General jurisdiction court(s)	Limited jurisdiction court(s)
ALABAMA	9	10	142	485
ALASKA ARIZONA	5 5	3 22	43 (includes 9 masters) 160	70 (includes 53 magistrates) 222 (includes 83 justices of the peace)
ARKANSAS CALIFORNIA	7 7	12 105	115 1,915 (includes 417 commissioners and referees)	210
COLORADO	7	16	144	352
CONNECTICUT DELAWARE	7 5	10 _	180 24 (includes 1 chancellor & 4 vice-chancellors)	13393 (includes 57 justices of the peace, 1 chief magistrate, 3 deputy chief magistrates and 8 aldermen)
DISTRICT OF COLUMBIA	9	-	59	_
FLORIDA	7	62	527	280
GEORGIA	7	12	188	1,260 (includes 159 chief magis- trates & 358 magistrates)
HAWAII	5	4	45 (includes 17 family court judges)	22 (excludes per diem judges)
IDAHO	5	3	39*	83* (magistrate judges)
ILLINOIS	7	45	850 (includes 356 associate judges)	_
INDIANA	5	16 (includes 1 tax court judge)	296	88
IOWA	7	9	327 (includes 37 senior judges who work 1/4 time and are counted as 9 FTE, 54 district associate judges, 135 part-time magistrates, 12 associate juvenile judges, & 1 associate probate judge)	_
KANSAS	7	11	234 (includes 74	280
KENTUCKY	7	14	district magistrates) 188 (includes 59 domestic relations commis-	186 (includes 70 trial commis- sioners)
LOUISIANA	7	53	sioners) 241 (includes 11 commissioners)	713 (includes 390 justices of the peace, 250 mayors)
MAINE	7	_	49	16 part-time judges
MARYLAND	7	13	146	172 (includes 66 Oprhan's Court judges)
MASSACHUSETTS	7	25	82	296
MICHIGAN	7	28	216	368
MINNESOTA MISSISSIPPI	7 9	16 10	275 49	 484 (includes 191 justices of the peace & 45 chancellors)
MISSOURI	7	32	355 (includes 33 commissioners)	377

e	Court(s) of	Intermediate	General	Limited
State:	last resort	appellate court(s)	jurisdiction court((s) jurisdiction court(s)
MONTANA	7	-	48	115 (includes 33 justices of the peace that also serve on the city court)
NEBRASKA	7	6	55	74
NEVADA	7	_	60	85 (includes 66 justices of the peace)
NEW HAMPSHIRE	5	_	40 (includes 13 full- marital masters)	1 ,
NEW JERSEY	7	33	429 (includes 21 surr	
NEW MEXICO	5	10	75	196
NEW YORK	7	71	536 (includes 50 "act	
NORTH CAROLINA	7	15	Supreme Court ju and 12 quasi-jud 206 (includes 100 cle	udges2,300 justices of the peacelicial staff)& 81 quasi-judicial staff)erks who951 (includes 716 magistrates)
NORTH DAKOTA	5*	_	hear uncontested 42	d probate) 77
OHIO	7	68	380	578 (includes 322 mayors)
OKLAHOMA	14	12	221 (includes 73 spec judges)	
OREGON	7	10	176 (includes 6 magi	strates) 262 (includes 30 justices of the peace)
PENNSYLVANIA	7	24	408	589 (includes 551 district justices & 6 magistrates)
PUERTO RICO	7	33	328	_
RHODE ISLAND	5	_	27 (includes 5 magi	strates) 113 (includes 14 magistrates)
SOUTH CAROLINA	5	9	68 (includes 22 mas equity)	
SOUTH DAKOTA	5	_	38	14 (includes 11 full time & 3 par time magistrates)
TENNESSEE	5	24	157 (includes 35 cha	
TEXAS	18	80	420	2,640 (includes 835 justices of the peace)
UTAH	5	7	77 (includes 7 dome court commission	estic 142 (includes 116 justices of the
VERMONT	5	-	37 (includes 5 magistrates)	22 (includes 18 part-time judges & 3 hearing officers)
VIRGINIA	7	11	155	236 (includes 112 FTE juvenile & domestic relations judges)
WASHINGTON	9	22	177	218
WEST VIRGINIA	5	_	65	315 (includes 158 magistrates & 122 part-time judges)
WISCONSIN	7	16	241	226
WYOMING	5	-	19	104 (includes 5 magistrates & 73 part-time judges)
Total	356	982	11,374	17,999

Note: This table identifies, in parentheses, all individuals who hear cases but are not titled judges/justices. Some states may have given the title "judge" to officials who are called magistrates, justices of the peace, etc., in other states.

- = The state does not have a court at the indicated level.

Source: State administrative offices of the courts.

FOOTNOTES*

Georgia - Court of Appeals judges increased to 12 effective July 1999.

Idaho-The Magistrates Division of the District Court functions as a limited jurisdiction court.

North Dakota-A temporary court of appeals was established July

1, 1987 to exercise appellate and original jurisdiction as delegated by the supreme court.

This court does not sit, has no assigned judges, has heard no appeals, and is currently unfunded.

FIGURE H: Method of Counting Civil Cases in State Trial Courts, 2003

State/Court name:	Jurisdiction	Are reopened cases counted as new filings, or identified separately as reopened cases?	Qualifications or Conditions	Are enforcement/ collection proceed- ings counted? If yes, are they counte separately from new case filings?	Are temporary injunc- tions counted? If dyes, are they counted separately from new case filings?
ALABAMA:					
Circuit Court	G	New filings		No	No
District Court	L	New filings		No	No
ALASKA:					
Superior Court	G	Reopened		No	No
District Court	L	Reopened		No	No
ARIZONA:					
Superior Court	G	New filings		No	No
Justice of the Peace Cou	urt L	New filings		No	No
ARKANSAS:					
Circuit Court	G	Reopened		No	No
CALIFORNIA:					
Superior Court	G	Reopened	Retried cases	No	No
COLORADO:					
District Court	G	Reopened	Post activities	No	No
Water Court	G	Reopened	Post activities	No	No
County Court	L	Reopened	Post activities	No	No
Municipal Court	L	NA		NA	NA
CONNECTICUT: Superior Court	G	Not counted as either new filing or reopened case; only pending caseload is adjusted		No	No If heard separately (rarely occurs)
DELAWARE:					
Court of Chancery	G	Reopened	16	No	No
Superior Court	G	New filings	If remanded	No	Yes/No
luctice of the Deces Co	unt I	reopened	Case rehearing	Ne	Vee/Ne
Justice of the Peace Cou	urt L L	New filings New filings	If part of original	No No	Yes/No No
Family Court	L	are heard	If part of original	NO	NO
		separately	proceeding		
		Reopened if			
		rehearing			
		of total case			
Court of Common Pleas	L	New filings	If remanded	No	No
	-	reopened	rehearing		
DISTRICT OF COLUMBIA:					
DISTRICT OF COLUMBIA: Superior Court	G	Reopened		Yes/No	Yes/No
	G	Reopened		Yes/No	Yes/No
Superior Court	G	Reopened		Yes/No Yes/No	Yes/No Yes/No

FIGURE H: Method of Counting Civil Cases in State Trial Courts, 2003 (con	tinued)
---	---------

State/Court name:	Jurisdiction	Are reopened cases counted as new filings, or identified separately as reopened cases?	Qualifications or Conditions	ings counted? If	Are temporary injunc- tions counted? If dyes, are they counted separately from new case filings?
GEORGIA:					
Superior Court	G	New filings		Yes	No
Civil Court	L	NC		NC	NC
State Court	L	New filings		Yes	No
Probate Court	L	New filings		NC	NC
Magistrate Court	L	New filings		Yes	No
Municipal Court	L	NC		NC	NC
HAWAII:					
Circuit Court	G	New filings		Yes/Yes Special proceedings	Yes/Yes Circuit Court: Special proceedings
Family Court	G	New filings			Yes/No
District Court	L	New filings		No	Yes/No
	_				(included as new case filing)
IDAHO:					
District Court	G	Reopened		Yes/No	No
Magistrates Division	L	Reopened		Yes/No	No
ILLINOIS:					
Circuit Court	G	Reopened		No	No
INDIANA:					
Superior Court	G	Reopened	Redocketed	No	No
Circuit Court	G	Reopened	Redocketed	No	No
County Court	L	Reopened	Redocketed	No	No
City Court	L	NA	NA	NA	N/Applicable
Small Claims Court of Marion County	L	NA	NA	NA	NA
	L	NA	NA NA	NA NA	NA
IOWA: District Court	G	New filings		Yes/Yes	No
		_			
KANSAS:					
District Court	G	Reopened		No	Yes/No
KENTUCKY:					
Circuit Court	G	Reopened		No	Yes/Yes
District Court	L	Reopened		No	Yes/Yes
LOUISIANA:					
District Court	G	New filings		Yes/No	Yes/No
Juvenile Court	G	New filings		Yes/No	No
Family Court	G	New filings		No	No
City & Parish Courts	L	New filings		Yes/Yes	No
MAINE:					
Superior Court	G	New filings		No	Yes/No
District Court	Ĺ	NC		Yes	No
Probate Court	L	NC		No	No

FIGURE H: Method of Counting Civil Cases in State Trial Courts, 2003 (cor	ntinued)
---	----------

		Are reopened cases counted as new filings, or identified separately as	Qualifications	ings counted? If yes, are they counted separately from	Are temporary injunc- tions counted? If lyes, are they counted separately from new
State/Court name:	Jurisdiction	reopened cases?	or Conditions	new case filings?	case filings?
MARYLAND:					
Circuit Court	G	Reopened, but includ	led	No	NA
District Court	L	with new filings NA		NA	Yes/No
MASSACHUSETTS:					
Superior Court	G	NC		NA	Yes/No
District Court	L	NC		Yes/Yes	NA
Boston Municipal Court	L	NC		Yes/Yes	NA
Housing Court	L	NC		Yes/Yes	NA
Land Court	L	NC		N/Applicable	NA
MICHIGAN:	C	Dea		N	N
Court of Claims	G	Reopened		No	No
Circuit Court	G	Reopened		No	No
District Court	L	New filings		NA	NA
Municipal Court	L	New filings		NA	NA
MINNESOTA:					
District Court	G	Identified separately	No	No	
MISSISSIPPI: Circuit Court	G	Reopened		Yes	Yes/No
Chancery Court	L	Reopened	agurt	Yes	Yes/No
County Court	L	Varies from court to		Varies	Yes/No
Justice Court	L	Varies from court to	Court	Varies	Varies
MISSOURI:					
Circuit Court	G	New filings		Yes/No	Yes/No
	9	New mings		165/110	163/110
MONTANA:	0				
District Court	G	New filings		Yes/Yes	Yes/No
Justice of the Peace Cou		NA		NA	NA
Municipal Court	L	NA		NA	NA
City Court	L	NA		NA	NA
NEBRASKA:					
District Court	G	Reopened		No	No
County Court	L	Reopened		No	No
NEVADA: District Court	G	Reopened	May not be reopened but refers back to original case	Varies/Varies	Varies
NEW HAMPSHIRE:					
Superior Court	G	Reopened		Yes/No	No
Subenor Court					

FIGURE H: Method of Counting Civil Cases in State Trial Courts, 2003 (continued)
--

State/Court name:	Jurisdiction	Are reopened cases counted as new filings, or identified separately as reopened cases?	Qualifications or Conditions	ings counted? If	Are temporary injunc- tions counted? If dyes, are they counted separately from new case filings?
NEW JERSEY:					
Superior Court: Family	G	Reopened		Yes/Yes	Yes/No (except for domestic
Civil, General Equity, and Criminal Divisions	G	Reopened		No	violence) No
NEW MEXICO:	_				
District Court	G	Reopened		Yes/Yes	No
Magistrate Court	L	Reopened		No	No
Metropolitan Court of Bernalillo County	L	Reopened		No	No
NEW YORK:					
Supreme Court	G	Reopened		Yes/No	Yes/No
County Court	L	NC		No	No
Court of Claims	L	NC		No	No
Family Court	L	Reopened		Yes/No	No
District Court	L	NC		No	No
City Court Civil Court of the	L	NC		No	No
City of New York Town & Village	L	NC		No	No
Justice Court	L	NC		No	No
NORTH CAROLINA:	2				
Superior Court	G	NC		No	No
District Court	L	NC		Yes/No	No
NORTH DAKOTA: District Court	G	Reopened		Yes/Yes	Yes/Yes
OHIO:					
Court of Common Pleas	G	Reopened		Yes/No (are counted separate domestic relations cas	
Municipal Court	L	Reopened		Yes	Yes
County Court	L	Reopened		Yes	Yes
Court of Claims	L	NA		NA	NA
OKLAHOMA:	2			• /	
District Court	G	Reopened		No	No
OREGON: Circuit Court	C	Reopened, not counted		Yes/No	Yes/No
Justice Court	G	NA		Yes/No NA	Yes/No NA
Municipal Court	L	NA		NA	NA
	L	INA		INA	NA
PENNSYLVANIA:	C	D			N.
Court of Common Pleas District Justice	G L	Reopened New filings		No NA	No NA
PUERTO RICO:		NI 611			
Court of First Instance	G	New filings		Yes/No	No

FIGURE H: Method of Counting Civil Cases in State Trial Courts, 2003 (cor	ntinued)
---	----------

State/Court name:	Jurisdiction	Are reopened cases counted as new filings, or identified separately as reopened cases?	Qualifications or Conditions	ings counted? If	Are temporary injunc- tions counted? If edyes, are they counted separately from new case filings?
RHODE ISLAND:					
Superior Court	G	Reopened		No	Yes/No
District Court	L	Reopened		No	Yes/Yes
Family Court	L	Reopened		No	Yes/Yes
Probate Court	L	NA		NA	NA
SOUTH CAROLINA:					
Circuit Court	G	Reopened		No	No (Permanent
Family Court	L	Reopened		No	No injunctions
Magistrate Court	L	Reopened		No	No are counted
Probate Court	L	Reopened		No	No as a new filing)
SOUTH DAKOTA:					
Circuit Court	G	NC		No	Yes/No
TENNESSEE:					
Circuit Court	G		s based on local pr		(varies based on local practice)
Chancery Court	G	Reopened (varie	s based on local pr	actice)	(varies based on local practice)
General Sessions Court	L	Reopened (varie	s based on local pr	actice)	(varies based on local practice)
TEXAS:					
District Court	G	Reopened		No	No
Constitutional County Cou	urt L	Reopened		No	No
County Court at Law	L	Reopened		No	No
Justice Court	L	New filings		No	No
UTAH:	_				
District Court	G	NC		No	Yes/No
Justice Court	L	NC		No	Yes/No
VERMONT:	_				
Superior Court	G	Reopened		No	Yes/No
District Court	G	Reopened		No	Yes/No
Family Court	G	Reopened		No	Yes/No
Probate Court	L	Reopened		No	N/Applicable
VIRGINIA:	<u> </u>	Deeperad	Doinctated ass		
Circuit Court District Court	G L	Reopened New filings	Reinstated cases	Yes/No	No
	-				
WASHINGTON:	C	Dooponed /hut n=+		No	Vac/Na
Superior Court	G	Reopened (but not identified separately)		No	Yes/No
Municipal Court	L	New filings		NA	NA
District Court	L	New filings		No	NA
WEST VIRGINIA:		•			
Circuit Court	G	NC		No	Yes/No
Magistrate Court	L	NC		No	N/Applicable
Family Court	L	NC		No	N/Applicable

FIGURE H: Method of Counting Civil Cases in State Trial Courts, 2003 (continued)

State/Court name:	Jurisdiction	Are reopened cases counted as new filings, or identified separately as reopened cases?	Qualifications or Conditions	Are enforcement/ collection proceed- ings counted? If yes, are they counte separately from new case filings?	Are temporary injunc- tions counted? If dyes, are they counted separately from new case filings?
WISCONSIN: Circuit Court	G	New filings	Identified with R (reopened) suffix, but included in total count		Yes/Yes
WYOMING: District Court Circuit Court	G L	Reopened Reopened		No No	No NA

JURISDICTION CODES:

G = General Jurisdiction Court

L = Limited Jurisdiction Court

NA = Information is not available

NC = Information is not collected/counted

N/Applicable= Civil case types heard by this court are not applicable to this figure.

Source: State administrative offices of the courts.



2003 State Court Caseload Tables

105	TABLE 1:	Reported National Caseload for State Appellate Courts, 2003. Mandatory jurisdiction cases and discretionary jurisdiction petitions in courts of last resort and intermediate appellate courts.
106	TABLE 2:	Reported Total Caseload for All State Appellate Courts, 2003. Total mandatory cases, total discretionary petitions, and total discretionary petitions granted that are filed and disposed. The number of and filed-per-judge figures for both the sum of mandatory cases and discretionary petitions, and the sum of mandatory cases and discretionary petitions granted. Court type and the point at which cases are counted.
117	TABLE 3:	Selected Caseload and Processing Measures for Mandatory Cases in State Appellate Courts, 2003. Court type. Filed and disposed cases. Disposed as a percent of filed. Number of judges. Filed per judge. Filed per 100,000 total population.
122	TABLE 4:	Selected Caseload and Processing Measures for Discretionary Petitions in State Appellate Courts, 2003. Court type. Filed and disposed cases. Disposed as a percent of filed. Number of judges. Filed per judge. Filed per 100,000 total population.
127	TABLE 5:	Selected Caseload and Processing Measures for Discretionary Petitions Granted in State Appellate Courts, 2003. Court type. Filed, filed granted, and granted disposed cases. Granted as a percent of filed. Disposed as a percent of granted. Number of judges. Filed granted per judge.
132	TABLE 6:	Opinions Reported by State Appellate Courts, 2003. Opinion unit of count. Composition of opinion count. Signed opinions. Number of justices/judges. Number of opinions/judge. Number of lawyer support personnel.
137	TABLE 7:	Reported National Civil and Criminal Caseloads for State Trial Courts, 2003. Civil and criminal cases in general jurisdiction and limited jurisdiction courts.
139	TABLE 8:	Reported Grand Total State Trial Court Caseload, 2003. Jurisdiction, parking, criminal unit of count, and support/custody codes. Incoming and outgoing cases. Outgoing cases/incoming cases. Incoming cases per 100,000 total population.
147	TABLE 9:	Reported Total State Trial Court Civil Caseload, 2003. Jurisdiction, civil unit of count, and point of filinf codes. Incoming and outgoing cases. Outgoing cases/incoming cases. Incoming cases per 100,000 total population.
154	TABLE 9a:	Reported Total State Trial Court Domestic Relations Caseload, 2003. Jurisdiction, support/custody codes. Incoming and outgoing cases. Outgoing cases/ incoming cases. Incoming cases per 100,000 total population.
159	TABLE 10:	Reported Total State Trial Court Criminal Caseload, 2003. Jurisdiction, criminal unit of count, and point of filing codes. Incoming and outgoing cases. Outgoing cases/incoming cases. Incoming cases per 100,000 adult population.
166	TABLE 11:	Reported Total State Trial Court Traffic/Other Violation Caseload, 2003. Jurisdiction, parking codes. Incoming and outgoing cases. Outgoing cases/incoming cases. Incoming cases per 100,000 total population.
172	TABLE 12:	Reported Total State Trial Court Juvenile Caseload, 2003. Jurisdiction, point of filing codes. Incoming and outgoing cases. Outgoing cases/incoming cases. Incoming cases per 100,000 juvenile population.
176	TABLE 13:	Mandatory Caseload in State Appellate Courts, 1994-2003. Case filings and dispositions, 1994-2003.
186	TABLE 14:	Discretionary Petitions in State Appellate Courts, 1994-2003. Case filings and dispositions, 1994-2003.
194	TABLE 15:	Felony Caseload in State Trial Courts of General Jurisdiction, 1994-2003. Incoming cases, 1994-2003.
198	TABLE 16:	Tort Caseload in State Trial Courts of General Jurisdiction, 1994-2003. Incoming cases, 1994-2003.

Reported Caseload Filed Disposed Courts of last resort: Ι. Mandatory jurisdiction appeals: 25.578 26,751 A Number of reported complete cases Number of courts reporting complete data 43 42 3,327 B Number of reported complete cases that include some discretionary petitions 1,361 Number of courts reporting complete data with some discretionary petitions 5 3 Number of reported cases that are incomplete 771 474 C. 3 2 Number of reported cases that are incomplete and include some discretionary petitions 568 570 D. Number of courts reporting incomplete data that include some discretionary petitions 1 1 Discretionary jurisdiction petitions: 11. 59,677 55,877 A. Number of courts reporting complete petitions..... 42 46 3,659 Number of reported complete petitions that include some mandatory cases 0 B. Number of courts reporting complete petitions that include some mandatory cases 0 4 1,674 1,531 C. Number of reported petitions that are incomplete Number of courts reporting incomplete petitions 3 2 Intermediate appellate courts: Mandatory jurisdiction appeals: Ι. 131,214 A. 124.646 Number of courts reporting complete data 37 36 29,129 37.299 B Number of reported complete cases that include some discretionary petitions..... Number of courts reporting complete data with some discretionary petitions 7 7 4,540 C. Number of reported cases that are incomplete 4,635 1 1 11 Discretionary jurisdiction petitions: 31,407 31,174 A. Number of courts reporting complete petitions..... 19 21 B. Number of reported complete petitions that include some mandatory cases 0 0 Number of courts reporting complete petitions that include some mandatory cases 0 0 С. 0 0 Number of reported petitions that are incomplete 0 0 Number of courts reporting incomplete petitions Summary section for all appellate courts: Reported Filinas COLR IAC Total A Number of reported complete cases/petitions 85,255 156,053 241,308 В. Number of reported complete cases/petitions that include other case types 3,373 29,129 32,502 C. Number of reported cases/petitions that are incomplete. 2,445 4,540 6,985 D Number of reported cases/petitions that are incomplete and include other case types 568 0 568 91.641 189.722 281.363 Total **Reported Dispositions** COLR IAC Total 82.628 162.388 245.016 A Number of reported complete cases/petitions..... Number of reported complete cases/petitions that include other case types 37,299 42,319 Β. 5.020 С. Number of reported cases/petitions that are incomplete. 2,005 4,635 6,640 D. Number of reported cases/petitions that are incomplete and include other case types 570 0 570 90.223 204.322 294.545 Total

TABLE 1: Reported National Caseload for State Appellate Courts, 2003

TABLE 2: Reported Total Caseload for All State Appellate Courts, 2003

TOTAL CASES FILED

			Total	Sum of m cases discret petition	and ionary	Sum of ma cases discretionary filed gra	and petitions
State/Court name:	Total mandatory cases filed	Total discretionary petitions filed	discretionary petitions filed granted	Number	Filed per judge	Number	Filed per judge
	St	ates with one or	more court of la	st resort and o	ne intermediate	appellate court	
ALASKA Supreme Court Court of Appeals State Total	270 202 472	189 40 229	19 1 20	459 242 701	92 81 88	289 203 492	58 68 62
ARIZONA Supreme Court Court of Appeals State Total	178 3,644 3,822	1,027 173 1,200	NA NA	1,205 3,817 5,022	241 174 186		
ARKANSAS Supreme Court Court of Appeals State Total	385 A 1,381 1,766 *	467 134 601	114 27 141	852 1,515 2,367	122 126 125	499 1,408 1,907	71 117 100
CALIFORNIA Supreme Court Courts of Appeal State Total	20 13,437 13,457	8,842 8,606 17,448	118 A NA	8,862 22,043 30,905	1,266 210 276	138	20
COLORADO Supreme Court Court of Appeals State Total	101 A 2,589 2,690 *	1,300 NJ 1,300	NA NJ	1,401 2,589 3,990	200 162 173	2,589	162
CONNECTICUT Supreme Court Appellate Court State Total	43 1,163 B 1,206 *	484 (B)	59 NA	527 1,163 1,690	75 116 99	102	15
FLORIDA Supreme Court District Courts of Appeal State Total	113 19,729 19,842	2,375 4,413 6,788	NA NA	2,488 24,142 26,630	355 389 386		
GEORGIA Supreme Court Court of Appeals State Total	610 2,991 3,601	1,272 453 1,725	NA NA	1,882 3,444 5,326	269 287 280		
HAWAII Supreme Court Intermediate Court of Appeals State Total	731 231 962	79 NJ 79	NA NJ	810 231 1,041	162 58 116	231	58
IDAHO Supreme Court Court of Appeals State Total	568 C 602 1,170 *	203 A NJ 203	NA NJ	771 602 1,373	154 201 172	602	201
ILLINOIS Supreme Court Appellate Court State Total	663 8,633 B 9,296 *	2,304 (B)	91 NA	2,967 8,633 11,600	424 160 190	754	108

Total mandatory cases disposed	Total discretionary pétitions disposed	Total discretionary petitions granted disposed	Sum of mandatory cases and discretionary petitions disposed	Sum of mandatory cases and discretionary petitions granted disposed	Court type	Point at which cases are counted
307 255	177 39	NA NA	484 294		COLR IAC	1 1
562 183	216 1,017	NA	778		COLR	6
3,313 3,496	145 1,162	NA	3,458 4,658		IAC	6
366 A 1,440 1,806 *	485 131 616	114 27 141	851 1,571 2,422	480 1,467 1,947	COLR IAC	2 2
27 16,768 16,795	8,625 8,407 17,032	66 A NA	8,652 25,175 33,827	93	COLR IAC	6 2
108 A 2,511 2,619 *	1,333 NJ 1,333	NA NJ	1,441 2,511 3,952	2,511	COLR IAC	1 1
(B) 1,199 B	548 B (B)	NA NA	1,199		COLR IAC	1 1
123 19,486 19,609	2,168 4,394 6,562	NA NA	2,291 23,880 26,171		COLR IAC	1 1
(B) 2,980	1,790 B 453 2,243 *	NA NA	1,790 3,433 5,223		COLR IAC	2 2
710 224 934	75 NJ 75	AN NJ	785 224 1,009	224	COLR IAC	2 2
570 C 609 1,179 *	195 A NJ 195	AN NJ	765 609 1,374	609	COLR IAC	1 4
812 9,037 B 9,849 *	2,516 (B)	0 NA	3,328 9,037 12,365	812	COLR IAC	1 1

TOTAL CASES FILE

	T	T	. Toțal	Sum of m cases discret petition	and ionary	Sum of ma cases discretionary filed gr	and petitions
State/Court name:	Total mandatory cases filed	Total discretionary petitions filed	discretionary petitions filed granted	Number	Filed per judge	Number	Filed per judge
IOWA							
Supreme Court	1,113 B	(B)	NA	1,113	159		
Court of Appeals State Total	1,008 2,121 *	NJ	NJ	1,008 2,121	112 133	1,008	112
KANSAS							
Supreme Court	124	748	NA	872	125		
Court of Appeals State Total	1,598 B 1,722 *	(B)	NA	1,598 2,470	145 137		
KENTUCKY							
Supreme Court	396	736	NA	1,132	162		
Court of Appeals State Total	2,690 3,086	101 837	NA	2,791 3,923	199 187		
LOUISIANA	0,000	007		0,720	107		
Supreme Court	238	3,312	294	3,550	507	532	76
Courts of Appeal	3,141	6,257	1,572	9,398	177	4,713	89
State Total	3,379	9,569	1,866	12,948	216	5,245	87
MARYLAND	205 4	700	100	005	141	207	
Court of Appeals Court of Special Appeals	285 A 1,978	700 423	102 2	985 2,401	141 185	387 1,980	55 152
State Total	2,263 *	1,123	104	3,386	169	2,367	118
MASSACHUSETTS							
Supreme Judicial Court**	290	752	NA	1,042	149		
Appeals Court State Total	1,630 1,920	693 1,445	NA	2,323 3,365	93 105		
	1,920	1,440		3,300	105		
MICHIGAN Supreme Court	5	2,276	NA	2,281	326		
Court of Appeals	4,345	3,100	NA	7,445	266		
State Total	4,350	5,376		9,726	278		
MINNESOTA	101	50/	74	-1	100	100	07
Supreme Court Court of Appeals	121 2,250	596 96	71 NA	717 2,346	102 147	192	27
State Total	2,230	692	NA NA	3,063	133		
MISSISSIPPI							
Supreme Court	1,163 B	344	82				
Court of Appeals State Total	NA 1,163 *	NJ 344	NJ 82	1,507	167	1,245	138
MISSOURI							
Supreme Court	242	563	65	805	115	307	44
Court of Appeals	3,776	NJ	NJ	3,776	118	3,776	118
State Total	4,018	563	65	4,581	117	4,083	105
NEBRASKA Supreme Court	65	356	52	421	60	117	17
Court of Appeals	1,401	NJ	NJ	1,401	234	1,401	234
State Total	1,466	356	52	1,822	140	1,518	117

Total mandatory cases disposed	Total discretionary petitions disposed	Total discretionary petitions granted disposed	Sum of mandatory cases and discretionary petitions disposed	Sum of mandatory cases and discretionary petitions granted disposed	Court type	Point at which cases are counted
176 1,097 1,273	1,966 NJ 1,966	NA NJ	2,142 1,097 3,239	1,097	COLR IAC	1 4
889 B 1,592 B 2,481 *	(B) (B)	NA NA	889 1,592 2,481		COLR IAC	5 5
397 2,700 3,097	752 80 832	NA NA	1,149 2,780 3,929		COLR IAC	6 3
182 3,530 3,712	3,172 6,678 9,850	201 1,552 1,753	3,354 10,208 13,562	383 5,082 5,465	COLR IAC	2 2
258 1,901 2,159	707 423 1,130	NA NA	965 2,324 3,289		COLR IAC	2 2
204 2,020 2,224	633 693 1,326	NA NA	837 2,713 3,550		COLR IAC	2 2
4 4,574 4,578	2,427 3,134 5,561	NA NA	2,431 7,708 10,139		COLR IAC	1 1
98 2,133 2,231	102 53 155	9 NA	200 2,186 2,386	107	COLR IAC	1 1
540 543 1,083	334 NJ 334	NA NJ	874 543 1,417	543	COLR IAC	2 2
291 3,660 3,951	598 NJ 598	65 NJ 65	889 3,660 4,549	356 3,660 4,016	COLR IAC	1 1
(B) 1,269	282 B NJ 282 *	NA NJ	282 1,269 1,551	1,269	COLR IAC	1 1

TOTAL CAS	ES FILE	D
-----------	---------	---

	T-1-1	al Total	Total al discretionary	case discre	nandatory es and etionary ons filed	Sum of mandatory cases and discretionary petitions filed granted	
State/Court name:	Total mandatory cases filed	l otal discretionary petitions filed	discretionary petitions filed granted	Number	Filed per judge	Number	Filed per judge
NEW JERSEY Supreme Court Appellate Div. of Super. Ct. State Total	411 7,120 7,531	3,108 0 3,108	100 NA	3,519 7,120 10,639	503 216 266	511	73
NEW MEXICO Supreme Court Court of Appeals State Total	59 780 839	535 76 611	NA NA	594 856 1,450	119 86 97		
NORTH CAROLINA Supreme Court Court of Appeals State Total	114 1,747 1,861	677 825 1,502	26 109 135	791 2,572 3,363	113 171 153	140 1,856 1,996	20 124 91
OHIO Supreme Court Courts of Appeals State Total	636 11,202 11,838	1,601 NJ 1,601	229 NJ 229	2,237 11,202 13,439	320 165 179	865 11,202 12,067	124 165 161
OKLAHOMA*** Supreme Court Court of Criminal Appeals Court of Appeals State Total	1,339 1,462 499 3,300	502 NJ NJ 502	NA NJ NJ	1,841 1,462 499 3,802	205 292 42 146	1,462 499	292 42
OREGON Supreme Court Court of Appeals State Total	223 3,314 3,537	805 NJ 805	57 NJ 57	1,028 3,314 4,342	147 331 255	280 3,314 3,594	40 331 211
PUERTO RICO Supreme Court Circuit Court of Appeals State Total	104 1,634 1,738	1,012 2,564 3,576	NA NA	1,116 4,198 5,314	159 108 116		
SOUTH CAROLINA Supreme Court Court of Appeals State Total	262 1,414 1,676	1,353 NJ 1,353	NA NJ	1,615 1,414 3,029	323 157 216	1,414	157
TEXAS Supreme Court Court of Criminal Appeals Courts of Appeals State Total	0 7,726 10,559 18,285	1,275 1,742 NJ 3,017	115 111 NJ 226	1,275 9,468 10,559 21,302	142 1,052 132 217	115 7,837 10,559 18,511	13 871 132 189
UTAH Supreme Court Court of Appeals State Total	594 B 830 1,424 *	(B) NJ	AA NJ	594 830 1,424	119 119 119	830	119
VIRGINIA Supreme Court Court of Appeals State Total	12 701 713	2,985 2,591 5,576	289 298 587	2,997 3,292 6,289	428 299 349	301 999 1,300	43 91 72

Total mandatory cases disposed	Total discretionary petitions disposed	Total discretionary petitions granted disposed	Sum of mandatory cases and discretionary petitions disposed	Sum of mandatory cases and discretionary petitions granted disposed	Court type	Point at which cases are counted
416 7,213 7,629	3,047 0 3,047	NA NA	3,463 7,213 10,676		COLR IAC	1 1
64 830 894	509 NA	NA NA	573		COLR IAC	5 5
118 1,748 1,866	718 748 1,466	24 NA	836 2,496 3,332	142	COLR IAC	2 2
636 10,652 11,288	1,569 NJ 1,569	NA NJ	2,205 10,652 12,857	10,652	COLR IAC	1 1
1,625 1,424 737 3,786	502 NJ NJ 502	NA NJ NJ	2,127 1,424 737 4,288	1,424 737	COLR COLR IAC	1 2 4
170 3,891 4,061	792 NJ 792	NA NJ	962 3,891 4,853	3,891	COLR IAC	1 1
101 1,460 1,561	925 2,431 3,356	NA NA	1,026 3,891 4,917		COLR IAC	1 1
267 1,494 1,761	1,236 NJ 1,236	AA NJ	1,503 1,494 2,997	1,494	COLR IAC	2 4
0 7,638 12,420 20,058	1,274 1,708 NJ 2,982	101 159 NJ 260	1,274 9,346 12,420 23,040	101 7,797 12,420 20,318	COLR COLR IAC	1 5 1
598 717 1,315	NA NJ	NA NJ	717	717	COLR IAC	1 1
0 747 747	3,006 2,649 5,655	0 NA	3,006 3,396 6,402	0	COLR IAC	1 1

TABLE 2: Reported Total Caseload for All State Appellate Courts, 2003 (continued)

	Total Total Total discretionary		Sum of mandatory cases and discretionary petitions filed		Sum of mai cases a discretionary filed gra	and petitions	
State/Court name:	l otal mandatory cases filed	l otal discretionary petitions filed	discretionary petitions filed granted	Number	Filed per judge	Number	Filed per judge
WASHINGTON Supreme Court Court of Appeals State Total	59 B 3,975 4,034 *	1,422 A 386 1,808 *	NA NA	1,481 4,361 5,842	165 198 188		
WISCONSIN Supreme Court Court of Appeals State Total	76 3,452 B 3,528 *	1,184 (B)	0 NA	1,260 3,452 4,712	180 216 205		
	Stat	es with no interr	nediate appellate	court			
DELAWARE Supreme Court	681	0	NA	681	136		
DISTRICT OF COLUMBIA Court of Appeals	1,644	52	NA	1,696	188		
MAINE Supreme Judicial Court	515	157	NA	672	96		
MONTANA Supreme Court	560	300	NA	860	123		
NEVADA Supreme Court	1,841	NJ	NJ	1,841	263	1,841	263
NEW HAMPSHIRE Supreme Court	NJ	842	NA	842	169		
NORTH DAKOTA Supreme Court	364	13	NA	377	75		
RHODE ISLAND Supreme Court	281	393	129	674	135	410	82
SOUTH DAKOTA Supreme Court	398 B	49 A	NA	447	89		
VERMONT Supreme Court	553	29	NA	582	116		
WEST VIRGINIA Supreme Court of Appeals	NJ	2,854	914	2,854	571	914	183
WYOMING Supreme Court	272	NJ	NJ	272	54	272	54

TOTAL CASES FILED

Total mandatory cases disposed	Total discretionary petitions disposed	Total discretionary petitions granted disposed	Sum of mandatory cases and discretionary petitions disposed	Sum of mandatory cases and discretionary petitions granted disposed	Court type	Point at which cases are counted
55 B 3,742 3,797 *	1,336 A 353 1,689 *	NA NA	1,391 4,095 5,486		COLR IAC	6 6
(B) 3,452 B	1,039 B (B)	125 NA	1,039 3,452 4,491	125	COLR IAC	6 6
726	0	NA	726		COLR	1
1,786	53	NA	1,839		COLR	1
536	147	NA	683		COLR	1
608	270	20	878	628	COLR	1
1,889	NJ	NJ	1,889	1,889	COLR	2
NJ	893	NA	893		COLR	1
333	13	NA	346		COLR	1
311	403	NA	714		COLR	1
417 B	(B)	NA	417		COLR	2
533	29	NA	562		COLR	1
NJ	2,285	1,188	2,285	1,188	COLR	1
299	NJ	NJ	299	299	COLR	1

TABLE 2: Reported Total Caseload for All State Appellate Courts, 2003 (continued)

TOTAL CASES FILED

	Total Total		Total discretionary	Sum of mandatory cases and discretionary petitions filed		Sum of mandatory cases and discretionary petitions filed granted	
State/Court name:	mandatory cases filed	discretionary petitions filed	petitions filed granted	Number	Filed per judge	Number	Filed per judge
	State	es with one court	t of last resort an	d two intermed	diate appellate cc	ourts	
ALABAMA							
Supreme Court	1,151	1,025	NA	2,176	242		
Court of Civil Appeals	1,182	NJ	NJ	1,182	236	1,182	236
Court of Criminal Appeals State Total	2,291	NJ	NJ	2,291	458 297	2,291	458
State Iotal	4,624	1,025		5,649	297		
INDIANA							
Supreme Court	183	902	NA	1,085	217		
Court of Appeals	2,299 B	(B)	290	2,299	153	2,589	173
Tax Court	60	NJ	NJ	60	60	60	60
State Total	2,542			3,444	164		
NEW YORK							
Court of Appeals	288	3,920	NA	4,208	601		
Appellate Div. of Sup. Ct.	9,967 B	(B)	NA	9,967	178		
Appellate Terms of Sup. Ct.	2,017 B	(B)	NA	2,017	134		
State Total	12,272 *			16,192	208		
PENNSYLVANIA							
Supreme Court	551	2,584	NA	3,135	448		
Superior Court	8,195	NJ	NJ	8,195	546	8,195	546
Commonwealth Court	4,540 A	95	NA	4,635	515		
State Total	13,286 *	2,679		15,965	515		
TENNESSEE							
Supreme Court	161	1,105	89	1,266	253	250	50
Court of Appeals	1,004	252	42	1,256	105	1,046	87
Court of Criminal Appeals	1,114	129	20	1,243	104	1,134	95
State Total	2,279	1,486	151	3,765	130	2,430	84

COURT TYPE:

COLR = Court of last resort

IAC = Intermediate appellate court

POINTS AT WHICH CASES ARE COUNTED:

- 1 = At the notice of appeal
- 2 = At the filing of trial record
- 3 = At the filing of trial record and complete briefs
- 4 = At transfer
- 5 = Other
- 6 = Varies

Total mandatory cases disposed	Total discretionary petitions disposed	Total discretionary petitions granted disposed	Sum of mandatory cases and discretionary petitions disposed	Sum of mandatory cases and discretionary petitions granted disposed	Court type	Point at which cases are counted
1,186 1,225 2,586 4,997	1,089 NJ NJ 1,089	NA NJ NJ	2,275 1,225 2,586 6,086	1,225 2,586	COLR IAC IAC	1 1 1
179 2,242 B 165 2,586	871 (B) NJ	NA 290 NJ	1,050 2,242 165 3,457	2,532 165	COLR IAC IAC	6 6 6
176 17,939 B 1,838 B 19,953 *	3,978 (B) (B)	123 NA NA	4,154 17,939 1,838 23,931	299	COLR IAC IAC	1 2 2
612 8,081 4,635 A 13,328 *	2,353 NJ NA	NA NJ NA	3,965 8,081 4,635 15,681	8,081	COLR IAC IAC	6 1 1
208 1,266 1,227 2,701	1,120 241 222 1,483	NA NA NA	1,328 1,507 1,349 4,184		COLR IAC IAC	1 1 1

NOTE:

NA = Indicates that the data are unavailable. Blank spaces indicate that a calculation is inappropriate.

NJ = This case type is not handled in this court.

(B) = Mandatory and discretionary jurisdiction cases cannot be separately identified. Data are reported within the jurisdiction where the court has the majority of its caseload.

QUALIFYING FOOTNOTES:

An absence of a qualifying footnote indicates that the data are complete.

* See the qualifying footnote for each court within the state. Each footnote has an effect on the state's total.

** Massachusetts Supreme Judicial Court data were not available for 2003. Data are repeated from 2002.

*** Oklahoma Supreme Court, Court of Criminal Appeals, and Court of Appeals data were not available for 2003. Data are repeated from 1998 for the Supreme Court and Court of Appeals, and from 2002 for the Court of Criminal Appeals.

- A: The following courts' data are incomplete:
 - Arkansas—Supreme Court—Total mandatory filed and disposed data do not include mandatory attorney disciplinary cases and certified questions from the federal courts.
 - California—Supreme Court—Total discretionary petitions granted filed and disposed data do not include original proceedings.
 - Colorado—Supreme Court—Total mandatory filed and disposed data do not include some disciplinary matters and some interlocutory decisions.
 - Idaho—Supreme Court—Total discretionary petitions filed and disposed data do not include original proceedings.
 - Maryland—Court of Appeals—Total mandatory filed data do not include some civil, criminal, and original proceedings.
 - Pennsylvania—Commonwealth Court—Total **mandatory** filed and disposed data do not include some **administrative agency** cases and some **original proceedings**.
 - South Dakota—Supreme Court—Total discretionary petitions filed data do not include some advisory opinions, which are reported with mandatory jurisdiction cases.
 - Washington—Supreme Court—Total **discretionary petitions** filed and disposed data do not include some civil and criminal **discretionary petitions** that are reported with mandatory jurisdiction cases.
- B: The following courts' data are overinclusive:
 - Connecticut—Supreme Court—Total discretionary petitions disposed data include all mandatory jurisdiction cases. —Appellate Court—Total mandatory filed and disposed data include discretionary petitions.
 - Georgia—Supreme Court—Total discretionary petitions disposed data include all mandatory jurisdiction cases.
 - Illinois—Appellate Court—Total mandatory filed and disposed data include all discretionary petitions.
 - Indiana—Court of Appeals—Total mandatory filed and disposed data include all discretionary petitions.
 - Iowa—Supreme Court—Total mandatory filed data include all discretionary petitions.
 - Kansas—Supreme Court—Total mandatory disposed data include discretionary petitions that were disposed.
 - —Court of Appeals—Total mandatory filed and disposed data include all discretionary petitions.
 - Mississippi—Supreme Court—Total mandatory filed data include all mandatory cases filed for the state.

- Nebraska—Supreme Court—Total discretionary petitions disposed data include all mandatory jurisdiction cases.
- New York—Appellate Divisions of Supreme Court—Total mandatory filed and disposed data include all discretionary petitions. —Appellate Terms of Supreme Court—Total mandatory filed and disposed data include discretionary petitions.
- South Dakota—Supreme Court—Total mandatory filed data include discretionary advisory opinions. Totalmandatorydisposed data include all discretionary petitions that were disposed.
- Utah—Supreme Court— Total mandatory filed data include all discretionary petitions.
- Washington—Supreme Court—Total mandatory filed and disposed data include some discretionary petitions.
- Wisconsin—Supreme Court Court—Total discretionary disposed data include all mandatory jurisdiction cases. —Court of Appeals—Total mandatory filed and disposed data include all discretionary petitions.
- C: The following courts' data are both incomplete and overinclusive:
 - Idaho—Supreme Court—Total mandatory filed and disposed data include discretionary original proceedings, but do not include mandatory interlocutory decisions or advisory opinions.

TABLE 3: Selected Caseload and Processing Measures for Mandatory Cases in State Appellate Courts, 2003

State/Court name:	Court type	Filed	Disposed	Disposed as a percent of filed	Number of judges	Filed per judge	Filed per 100,000 population
	States v	with one or mor	e court of last	resort and one ir	ntermediate app	ellate court	
ALASKA Supreme Court Court of Appeals State Total	COLR IAC	270 202 472	307 255 562	114 126 119	5 3 8	54 67 59	42 31 73
ARIZONA Supreme Court Court of Appeals State Total	COLR IAC	178 3,644 3,822	183 3,313 3,496	103 91 91	5 22 27	36 166 142	3 65 68
ARKANSAS Supreme Court Court of Appeals State Total	COLR IAC	385 A 1,381 1,766 *	366 A 1,440 1,806 *	95 104 102	7 12 19	55 115 93	14 51 65
CALIFORNIA Supreme Court Courts of Appeal State Total	COLR IAC	20 13,437 13,457	27 16,768 16,795	135 125 125	7 105 112	3 128 120	1 38 38
COLORADO Supreme Court Court of Appeals State Total	COLR IAC	101 A 2,589 2,690 *	108 A 2,511 2,619 *	107 97 97	7 16 23	14 162 117	2 57 59
CONNECTICUT Supreme Court Appellate Court State Total	COLR IAC	43 1,163 B 1,206 *	(B) 1,199 B	103	7 10 17	6 116 71	1 33 35
FLORIDA Supreme Court District Courts of Appeal State Total	COLR IAC	113 19,729 19,842	123 19,486 19,609	109 99 99	7 62 69	16 318 288	1 116 117
GEORGIA Supreme Court Court of Appeals State Total	COLR IAC	610 2,991 3,601	(B) 2,980	7 100	87 12 19	7 249 190	35 42
HAWAII Supreme Court Intermediate Court of Appeals State Total	COLR IAC	731 231 962	710 224 934	97 97 97	5 4 9	146 58 107	58 18 76
IDAHO Supreme Court Court of Appeals State Total	COLR IAC	568 C 602 1,170 *	570 C 609 1,179 *	100 101 101	5 3 8	114 201 146	42 44 86
ILLINOIS Supreme Court Appellate Court State Total	COLR IAC	663 8,633 B 9,296 *	812 9,037 B 9,849 *	122 105 106	7 54 61	95 160 152	5 68 73

State/Court name:	Court type	Filed	Disposed	Disposed as a percent of filed	Number of judges	Filed per judge	Filed per 100,000 population
IOWA Supreme Court Court of Appeals State Total	COLR IAC	1,113 B 1,008 2,121 *	176 1,097 1,273	109	7 9 16	159 112 133	38 34 72
KANSAS Supreme Court Court of Appeals State Total	COLR IAC	124 1,598 B 1,722 *	889 B 1,592 B 2,481 *	100	7 11 18	18 145 96	5 59 63
KENTUCKY Supreme Court Court of Appeals State Total	COLR IAC	396 2,690 3,086	397 2,700 3,097	100 100 100	7 14 21	57 192 147	10 65 75
LOUISIANA Supreme Court Courts of Appeal State Total	COLR IAC	238 3,141 3,379	182 3,530 3,712	76 112 110	7 53 60	34 59 56	5 70 75
MARYLAND Court of Appeals Court of Special Appeals State Total	COLR IAC	285 A 1,978 2,263 *	258 1,901 2,159	96	7 13 20	41 152 113	5 36 41
MASSACHUSETTS Supreme Judicial Court** Appeals Court State Total	COLR IAC	290 1,630 1,920	204 2,020 2,224	70 124 116	7 25 32	41 65 60	5 25 30
MICHIGAN Supreme Court Court of Appeals State Total	COLR IAC	5 4,345 4,350	4 4,574 4,578	80 105 105	7 28 35	1 155 124	0 43 43
MINNESOTA Supreme Court Court of Appeals State Total	COLR IAC	121 2,250 2,371	98 2,133 2,231	81 95 94	7 16 23	17 141 103	2 44 47
MISSISSIPPI Supreme Court Court of Appeals State Total	COLR IAC	1,163 B NA 1,163 *	540 543 1,083		9 10 19	129 61	40 40
MISSOURI Supreme Court Court of Appeals State Total	COLR IAC	242 3,776 4,018	291 3,660 3,951	120 97 98	7 32 39	35 118 103	4 66 70
NEBRASKA Supreme Court Court of Appeals State Total	COLR IAC	65 1,401 1,466	(B) 1,269	91	7 7 14	9 200 105	4 81 84
NEW JERSEY Supreme Court Appellate Div. of Super. Ct. State Total	COLR IAC	411 7,120 7,531	416 7,213 7,629	101 101 101	7 33 40	59 216 188	5 82 87

State/Court name:	Court type	Filed	Disposed	Disposed as a percent of filed	Number of judges	Filed per judge	Filed per 100,000 population
							<u> </u>
NEW MEXICO Supreme Court Court of Appeals State Total	COLR IAC	59 780 839	64 830 894	108 106 107	5 10 15	12 78 56	3 42 45
NORTH CAROLINA Supreme Court Court of Appeals State Total	COLR IAC	114 1,747 1,861	118 1,748 1,866	104 100 100	7 15 22	16 116 85	1 21 22
OHIO Supreme Court Courts of Appeals State Total	COLR IAC	636 11,202 11,838	636 10,652 11,288	100 95 95	7 68 75	91 165 158	6 98 104
OKLAHOMA*** Supreme Court Court of Criminal Appeals Court of Appeals State Total	COLR IAC IAC	1,339 1,462 499 3,300	1,625 1,424 737 3,786	121 97 148 115	9 5 12 26	149 292 42 127	38 42 14 94
OREGON Supreme Court Court of Appeals State Total	COLR IAC	223 3,314 3,537	170 3,891 4,061	76 117 115	7 10 17	32 331 208	6 93 99
PUERTO RICO Supreme Court Circuit Court of Appeals State Total	COLR IAC	104 1,634 1,738	101 1,460 1,561	97 89 90	7 39 46	15 42 38	3 42 45
SOUTH CAROLINA Supreme Court Court of Appeals State Total	COLR IAC	262 1,414 1,676	267 1,494 1,761	102 106 105	5 9 14	52 157 120	6 34 40
TEXAS Supreme Court Court of Criminal Appeals Courts of Appeals State Total	COLR COLR IAC	0 7,726 10,559 18,285	0 7,638 12,420 20,058	99 118 110	9 9 80 98	858 132 187	35 48 83
UTAH Supreme Court Court of Appeals State Total	COLR IAC	594 B 830 1,424 *	598 717 1,315	86	5 7 12	119 119 119	25 35 61
VIRGINIA Supreme Court Court of Appeals State Total	COLR IAC	12 701 713	0 747 747	107 105	7 11 18	2 64 40	0 9 10
WASHINGTON Supreme Court Court of Appeals State Total	COLR IAC	59 B 3,975 4,034 *	55 B 3,742 3,797 *	93 94 94	9 22 31	7 181 130	1 65 66
WISCONSIN Supreme Court Court of Appeals State Total	COLR IAC	76 3,452 B 3,528 *	(B) 3,452 B	100	7 16 23	11 216 153	1 63 64

State/Court name:	Court type	Filed	Disposed	Disposed as a percent of filed	Number of judges	Filed per judge	Filed per 100,000 population
		States with no i	ntermediate app	ellate court			
DELAWARE Supreme Court	COLR	681	726	107	5	136	83
DISTRICT OF COLUMBIA Court of Appeals	COLR	1,644	1,786	109	9	183	292
MAINE Supreme Judicial Court	COLR	515	536	104	7	74	39
MONTANA Supreme Court	COLR	560	608	109	7	80	61
NEVADA Supreme Court	COLR	1,841	1,889	103	7	263	82
NEW HAMPSHIRE Supreme Court	COLR	NJ	NJ		5		
NORTH DAKOTA Supreme Court	COLR	364	333	91	5	73	57
RHODE ISLAND Supreme Court	COLR	281	311	111	5	56	26
SOUTH DAKOTA Supreme Court	COLR	398 B	417 B	105	5	80	52
VERMONT Supreme Court	COLR	553	533	96	5	111	89
WEST VIRGINIA Supreme Court of Appeals	COLR	NJ	NJ		5		
WYOMING Supreme Court	COLR	272	299	110	5	54	54
	States v	vith one court o	f last resort and	l two intermediat	e appellate cour	ts	
ALABAMA Supreme Court Court of Civil Appeals Court of Criminal Appeals State Total	COLR IAC IAC	1,151 1,182 2,291 4,624	1,186 1,225 2,586 4,997	103 104 113 108	9 5 5 19	128 236 458 243	26 26 51 103
INDIANA Supreme Court Court of Appeals Tax Court State Total	COLR IAC IAC	183 2,299 B 60 2,542 *	179 2,242 B 165 2,586 *	98 98 275 102	5 15 1 21	37 153 60 121	3 37 1 41
NEW YORK Court of Appeals Appellate Div. of Sup. Ct. Appellate Terms of Sup. Ct. State Total	COLR IAC IAC	288 9,967 B 2,017 B 12,272 *	176 17,939 B 1,838 B 19,953 *	61 180 91 163	7 56 15 78	41 178 134 157	2 52 11 64

State/Court name:	Court type	Filed	Disposed	Disposed as a percent of filed	Number of judges	Filed per judge	Filed per 100,000 population
PENNSYLVANIA							
Supreme Court	COLR	551	612	111	7	79	4
Superior Court	IAC	8,195	8,081	99	15	546	66
Commonwealth Court	IAC	4,540 A	4,635 A	102	9	504	37
State Total		13,286 *	13,328 *	100	31	429	107
TENNESSEE							
Supreme Court	COLR	161	208	129	5	32	3
Court of Appeals	IAC	1,004	1,266	126	12	84	17
Court of Criminal Appeals	IAC	1,114	1,227	110	12	93	19
State Total		2,279	2,701	119	29	79	39

COURT TYPE:

COLR = Court of Last Resort

IAC = Intermediate Appellate Court

NOTE:

- NA = Data are unavailable. Blank spaces indicate that a calculation is inappropriate.
- NJ = This case type is not handled in this court.
- (B) = Mandatory jurisdiction cases cannot be separately identified and are reported with discretionary petitions. (See Table 4.)

QUALIFYING FOOTNOTES:

The absence of a qualifying footnote indicates that data are complete.

* See the qualifying footnote for each court in the state. Each footnote has an effect on the state total.

** Massachusetts Supreme Judicial Court data were not available for 2003. Data are repeated from 2002.

*** Oklahoma Supreme Court, Court of Criminal Appeals, and Court of Appeals data were not available for 2003. Data are repeated from 1998 for the Supreme Court and Court of Appeals, and from 2002 for the Court of Criminal Appeals.

- A: The following courts' data are incomplete:
 - Arkansas—Supreme Court—Total **mandatory** filed and disposed data do not include **mandatory attorney disciplinary** cases and **certified questions** from the federal courts.
 - Colorado—Supreme Court—Total mandatory filed data do not include some disciplinary matters and some interlocutory decisions.
 - Maryland—Court of Appeals—Total mandatory filed data do not include some civil, criminal, and original proceedings.
 - Pennsylvania—Commonwealth Court—Total mandatory filed and disposed data do not include some administrative agency cases and some original proceedings.

- B: The following courts' data are overinclusive:
 - Connecticut—Appellate Court—Total mandatory filed and disposed data include all discretionary petitions.
 - Illinois—Appellate Court—Total mandatory filed and disposed data include all discretionary petitions.
 - Indiana—Court of Appeals—Total mandatory filed and disposed data include all discretionary petitions.
 - lowa—Supreme Court—Total mandatory filed data include all discretionary petitions.
 - Kansas—Supreme Court—Total mandatory disposed data include discretionary petitions that were disposed. —Court of Appeals—Total mandatory filed and disposed data include all discretionary petitions.
 - Mississippi—Supreme Court—Total mandatory filed data include all mandatory cases filed for the state.
 - New York—Appellate Divisions of Supreme Court—Totalmandatoryfiled and disposed data include discretionary petitions. —Appellate Terms of Supreme Court—Total mandatory filed and disposed data include discretionary petitions.
 - South Dakota—Supreme Court—Total mandatory filed and disposed data include discretionary advisory opinions. Total mandatory disposed data include all discretionary petitions
 - that were disposed. Utah—Supreme Court—Total mandatory filed and disposed data include all discretionary petitions.
 - Washington—Supreme Court—Total mandatory filed and disposed data include some discretionary petitions.
 - Wisconsin—Court of Appeals—Total mandatory filed and disposed data include all discretionary petitions.
- C: The following courts' data are both incomplete and overinclusive:
 - Idaho—Supreme Court—Total mandatory filed and disposed data include discretionary original proceedings, but do not include mandatory interlocutory decisions or advisory opinions.

State/Court name:	Court type	_Filed_	Disposed	Disposed as a percent of filed	Number of judges	Filed per judge	Filed per 100,000 population
	States	with one or mor	e court of last r	esort and one in	termediate appe	llate court	
ALASKA Supreme Court Court of Appeals State Total	COLR IAC	189 40 229	177 39 216	94 98 94	5 3 8	38 13 29	29 6 35
ARIZONA Supreme Court Court of Appeals State Total	COLR IAC	1,027 173 1,200	1,017 145 1,162	99 84 97	5 22 27	205 8 44	18 3 22
ARKANSAS Supreme Court Court of Appeals State Total	COLR IAC	467 134 601	485 131 616	104 98 102	7 12 19	67 11 32	17 5 22
CALIFORNIA Supreme Court Courts of Appeal State Total	COLR IAC	8,842 8,606 17,448	8,625 8,407 17,032	98 98 98	7 105 112	1263 82 156	25 24 49
COLORADO Supreme Court Court of Appeals State Total	COLR IAC	1,300 NJ 1,300	1,333 NJ 1,333	103 103	7 16 23	186 57	29 29
CONNECTICUT Supreme Court Appellate Court State Total	COLR IAC	484 (B)	548 B (B)		7 10 17	69	14
FLORIDA Supreme Court District Courts of Appeal State Total	COLR IAC	2,375 4,413 6,788	2,168 4,394 6,562	91 100 97	7 62 69	339 71 98	14 26 40
GEORGIA Supreme Court Court of Appeals State Total	COLR IAC	1,272 453 1,725	1,790 B 453 2,243 *	100	7 12 19	182 38 91	15 5 20
HAWAII Supreme Court Intermediate Court of Appeals State Total	COLR IAC	79 NJ 79	75 NJ 75	95 95	5 4 9	16 9	6 6
IDAHO Supreme Court Court of Appeals State Total	COLR IAC	203 A NJ 203	195 A NJ 195	96 96	5 3 8	41 25	15 15
ILLINOIS Supreme Court Appellate Court State Total	COLR IAC	2,304 (B)	2,516 (B)	109	7 54 61	329	18
IOWA Supreme Court Court of Appeals State Total	COLR IAC	(B) NJ	1,966 NJ 1,966		7 9 16		

TABLE 4: Selected Caseload and Processing Measures for Discretionary Petitions in State Appellate Courts, 2003

TABLE 4: Selected Caseload and Processing	Measures for Discretionar	y Petitions in State Appellate Courts	, 2003 (continued)

State/Court name:	Court type	Filed	Disposed	Disposed as a percent of filed	Number of judges	Filed per judge	Filed per 100,000 population
KANSAS							
Supreme Court Court of Appeals State Total	COLR IAC	748 (B)	(B) (B)		7 11 18	107	27
KENTUCKY							
Supreme Court Court of Appeals State Total	COLR IAC	736 101 837	752 80 832	102 79 99	7 14 21	105 7 40	18 2 20
		037	052	77	21	40	20
LOUISIANA Supreme Court Courts of Appeal State Total	COLR IAC	3,312 6,257 9,569	3,172 6,678 9,850	96 107 103	7 53 60	473 118 159	74 139 213
MARYLAND							
Court of Appeals Court of Special Appeals State Total	COLR IAC	700 423 1,123	707 423 1,130	101 100 101	7 13 20	100 33 56	13 8 20
MASSACHUSETTS							
Supreme Judicial Court** Appeals Court State Total	COLR IAC	752 693 1,445	633 693 1,326	84 100 92	7 25 32	107 28 45	12 11 22
		1,110	1,320	12	52	10	22
MICHIGAN Supreme Court Court of Appeals State Total	COLR IAC	2,276 3,100 5,376	2,427 3,134 5,561	107 101 103	7 28 35	325 111 154	23 31 53
MINNESOTA							
Supreme Court Court of Appeals State Total	COLR IAC	596 96 692	102 53 155	17 55 22	7 16 23	85 6 30	12 2 14
MISSISSIPPI							
Supreme Court Court of Appeals State Total	COLR IAC	344 NJ 344	334 NJ 334	97 97	9 10 19	38 18	12 12
		344	334	97	19	10	1Z
MISSOURI Supreme Court Court of Appeals	COLR IAC	563 NJ	598 NJ	106	7 32	80	10
State Total		563	598	106	39	14	10
NEBRASKA Supreme Court	COLR	356	282 B		7	51	20
Court of Appeals State Total	IAC	NJ 356	NJ 282 *		13	6 27	20
NEW JERSEY							
Supreme Court Appellate Div. of Super. Ct.	COLR IAC	3,108 0	3,047 0	98	7 33	444	36
State Total		3,108	3,047	98	40	78	36
NEW MEXICO Supreme Court	COLR IAC	535	509 NA	95	5 10	107	29
Court of Appeals State Total	IAU	76 611	NA		10 15	8 41	4 33

TABLE 4: Selected Caseload and Processing Measures for Discretionary Petitions in State Appellate Courts, 2003 (continued)

	0		5			,	
State/Court name:	Court type	Filed	Disposed	Disposed as a percent of filed	Number of judges	Filed per judge	Filed per 100,000 population
NORTH CAROLINA		777	710	10/	7	07	0
Supreme Court	COLR	677 025	718 748	106 91	7 15	97	8
Court of Appeals State Total	IAC	825 1,502		91 98	22	55 68	10 18
State Total		1,502	1,466	98	22	08	18
OHIO							
Supreme Court	COLR	1,601	1,569	98	7	229	14
Courts of Appeals	IAC	NJ	NJ	70	68	227	17
State Total	1/10	1,601	1,569	98	75	21	14
		1,001	1,507	70	15	21	11
OKLAHOMA***							
Supreme Court	COLR	502	502	100	9	56	14
Court of Criminal Appeals	IAC	NJ	NJ		5		
Court of Appeals	IAC	NJ	NJ		12		
State Total		502	502	100	26	19	14
OREGON							
Supreme Court	COLR	805	792	98	7	115	23
Court of Appeals	IAC	NJ	NJ		10		
State Total		805	792	98	17	47	23
PUERTO RICO							
Supreme Court	COLR	1,012	925	91	7	145	26
Circuit Court of Appeals	IAC	2,564	2,431	95	39	66	66
State Total		3,576	3,356	94	46	78	92
SOUTH CAROLINA	001 5	4 050	1.00/	01	-	074	22
Supreme Court	COLR	1,353	1,236	91	5	271	33
Court of Appeals	IAC	NJ	NJ	01	9	07	22
State Total		1,353	1,236	91	14	97	33
TEXAS							
Supreme Court	COLR	1,275	1,274	100	9	142	6
Court of Criminal Appeals	IAC	1,742	1,708	98	9	194	8
Courts of Appeals	IAC	NJ	NJ	70	80	174	0
State Total		3,017	2,982	99	98	31	14
		0,017	2,702		,,,	0.1	
UTAH							
Supreme Court	COLR	(B)	NA		5		
Court of Appeals	IAC	NJ	NJ		7		
State Total					12		
VIRGINIA							
Supreme Court	COLR	2,985	3,006	101	7	426	40
Court of Appeals	IAC	2,591	2,649	102	11	236	35
State Total		5,576	5,655	101	18	310	75
MACHINICTON							
WASHINGTON		1 400 4	1.00/ 4	0.4	0	150	00
Supreme Court	COLR	1,422 A	1,336 A	94	9	158	23
Court of Appeals	IAC	386	353	91	22	18	6
State Total		1,808 *	1,689 *	93	31	58	29
WISCONSIN							
Supreme Court	COLR	1,184	1,039 B		7	169	22
-	IAC				16	107	22
Court of Appeals State Total	IAC	(B)	(B)		23		
Slate I Ulai					23		

TABLE 4: Selected Caseload and Processing Measures for Discretionary Petitions in State Appellate Courts, 2003 (continued)

State/Court name:	Court type	Filed	Disposed	Disposed as a percent of filed	Number of judges	Filed per judge	Filed per 100,000 population	
States with no intermediate appellate court								
DELAWARE Supreme Court	COLR	0	0		5			
DISTRICT OF COLUMBIA Court of Appeals	COLR	52	53	102	9	6	9	
MAINE Supreme Judicial Court	COLR	157	147	94	7	22	12	
MONTANA Supreme Court	COLR	300	270	90	7	43	33	
NEVADA Supreme Court	COLR	NJ	NJ		7			
NEW HAMPSHIRE Supreme Court	COLR	842	893	106	5	170	65	
NORTH DAKOTA Supreme Court	COLR	13	13	100	5	3	2	
RHODE ISLAND Supreme Court	COLR	393	403	103	5	79	37	
SOUTH DAKOTA Supreme Court	COLR	49 A	(B)		5	10	6	
VERMONT Supreme Court	COLR	29	29	100	5	6	5	
WEST VIRGINIA Supreme Court of Appeals	COLR	2,854	2,285	80	5	571	158	
WYOMING Supreme Court	COLR	NJ	NJ		5			
	States w	ith one court of	last resort an	d two intermediate	appellate cour	ts		
ALABAMA Supreme Court Court of Civil Appeals	COLR IAC	1,025 NJ	1,089 NJ	106	9 5	114	23	
Court of Criminal Appeals State Total	IAC	NJ 1,025	NJ 1,089	106	5 19	54	23	
INDIANA Supreme Court Court of Appeals	COLR IAC	902 (B)	871 (B)	97	5 15	180	15	
Tax Court State Total	IAC	NJ	NJ		1		21	
NEW YORK Court of Appeals Appellate Div. of Sup. Ct. Appellate Terms of Sup. Ct. State Total	COLR IAC IAC	3,920 (B) (B)	3,978 (B) (B)	101	7 56 15 78	560	20	

TABLE 4: Selected Caseload and Processing Measures for Discretionary Petitions in State Appellate Courts, 2003 (continued)

State/Court name:	Court type	Filed	Disposed	Disposed as a percent of filed	Number of judges	Filed per judge	Filed per 100,000 population
PENNSYLVANIA							
Supreme Court	COLR	2,584	2,353	91	7	369	21
Superior Court	IAC	NJ	NJ		15		
Commonwealth Court	IAC	95	NA		9	11	1
State Total		2,679			31	86	22
TENNESSEE							
Supreme Court	COLR	1,105	1,120	101	5	221	19
Court of Appeals	IAC	252	241	96	12	21	4
Court of Criminal Appeals	IAC	129	122	95	12	11	2
State Total		1,486	1,483	100	29	51	25

COURT TYPE:

COLR = Court of Last Resort

IAC = Intermediate Appellate Court

NOTE:

NA = Data are unavailable. Blank spaces indicate that a calculation is inappropriate.

NJ = This case type is not handled in this court.

(B) = **Discretionary petitions** cannot be separately identified and are reported with **mandatory** cases. (See Table 3).

QUALIFYING FOOTNOTES:

The absence of a qualifying footnote indicates that data are complete.

* See the qualifying footnote for each court in the state. Each footnote has an effect on the state's total.

** Massachusetts Supreme Judicial Court data were not available for 2003. Date are repeated from 2002.

*** Oklahoma Supreme Court, Court of Appeals, and Court of Criminal Appeals data were not available for 2003. Data are repeated from 1998 for the Supreme Court and Court of Appeals, and from 2002 for the Court of Criminal Appeals.

A: The following courts' data are incomplete:

 Idaho—Supreme Court—Total discretionary petitions filed and disposed do not include original proceedings.
 South Dakota—Supreme Court—Total discretionary petitions filed data do not include some discretionary advisory opinions,

- which are reported with **mandatory jurisdiction** cases. Washington—Supreme Court—Total **discretionary petitions** filed and disposed data do not include some civil and criminal **discretionary petitions** that are reported with **mandatory jurisdiction** cases.
- B: The following courts' data are overinclusive:

Connecticut—Supreme Court—Total discretionary petitions disposed data include all mandatory jurisdiction cases. Georgia—Supreme Court—Total discretionary petitions disposed data include all mandatory jurisdiction cases.

Nebraska—Supreme Court—Total discretionary petitions disposed data include all mandatory jurisdiction cases.

Wisconsin—Supreme Court—Total discretionary petitions disposed data include all mandatory jurisdiction cases.

		Disc	retionary petitionary petition	ons:				
State/Court name:	Court type	Filed	Filed granted	Granted disposed	Granted as a percent of filed	Disposed as a percent of granted	Number of judges	Filed granted per judge
	States	with one or m	ore court of la	st resort and o	one intermedia	te appellate cou	ırt	
ALASKA Supreme Court Court of Appeals State Total	COLR IAC	189 40 229	19 1 20	NA NA	10 3 9		5 3	4 0
ARIZONA Supreme Court Court of Appeals State Total	COLR IAC	1,027 173 1,200	NA NA	NA NA			5 22	
ARKANSAS Supreme Court Court of Appeals State Total	COLR IAC	467 134 601	114 27 141	114 27 141	24 20 23	100 100 100	7 12 19	16 2 7
CALIFORNIA Supreme Court Courts of Appeal State Total	COLR IAC	8,842 8,606 17,448	118 A NA	66 A NA			7 105	17
COLORADO Supreme Court Court of Appeals State Total	COLR IAC	1,300 NJ 1,300	NA NJ	NA NJ			7 16	
CONNECTICUT Supreme Court Appellate Court State Total	COLR IAC	484 (B)	59 NA	NA NA	12		7 10	8
FLORIDA Supreme Court District Courts of Appeal State Total	COLR IAC	2,375 4,413 6,788	NA NA	NA NA			7 62	
GEORGIA Supreme Court Court of Appeals State Total	COLR IAC	1,272 453 1,725	NA NA	NA NA			7 12	
HAWAII Supreme Court Intermediate Court of Appeals State Total	COLR IAC	79 NJ 79	NA NJ	NA NJ			5 4	
IDAHO Supreme Court Court of Appeals State Total	COLR IAC	203 A NJ 203	NA NJ	NA NJ			5 3	
ILLINOIS Supreme Court Appellate Court State Total	COLR IAC	2,304 (B)	91 NA	0 NA	4		7 54	13

TABLE 5: Selected Caseload and Processing Measures for Discretionary Petitions Granted in State Appellate Courts, 2003

		Dis	cretionary petiti	ons:				
State/Court name:	Court type	Filed	Filed granted	Granted disposed	Granted as a percent of filed	Disposed as a percent of granted	Number of judges	Filed granted per judge
IOWA Supreme Court Court of Appeals State Total	COLR IAC	(B) NJ	NA NJ	NA NJ			7 9	
KANSAS Supreme Court Court of Appeals State Total	COLR IAC	748 (B)	NA NA	NA NA			7 11	
KENTUCKY Supreme Court Court of Appeals State Total	COLR IAC	736 101 837	NA NA	NA NA			7 14	
LOUISIANA Supreme Court Courts of Appeal State Total	COLR IAC	3,312 6,257 9,569	294 1,572 1,866	201 1,552 1,753	9 25 20	68 99 94	7 53 60	42 30 31
MARYLAND Court of Appeals Court of Special Appeals State Total	COLR IAC	700 423 1,123	102 2 104	NA NA	15 0 9		7 13	15 0
MASSACHUSETTS Supreme Judicial Court** Appeals Court State Total	COLR IAC	752 693 1,445	NA NA	NA NA			7 25	
MICHIGAN Supreme Court Court of Appeals State Total	COLR IAC	2,276 3,100 5,376	NA NA	NA NA			7 28	
MINNESOTA Supreme Court Court of Appeals State Total	COLR IAC	596 96 692	71 NA	9 NA	12	13	7 16	10
MISSISSIPPI Supreme Court Court of Appeals State Total	COLR IAC	344 NJ 344	82 NJ 82	NA NJ	24 24		9 10 19	9 4
MISSOURI Supreme Court Court of Appeals State Total	COLR IAC	563 NJ 563	65 NJ 65	65 NJ 65	12 12	100 100	7 32	9
NEBRASKA Supreme Court Court of Appeals State Total	COLR IAC	356 NJ 356	52 NJ 52	NA NJ	15 15		7 6	7
NEW JERSEY Supreme Court Appellate Div. of Super. Ct. State Total	COLR IAC	3,108 0 3,108	100 NA	NA NA	3		7 33	14

TABLE 5: Selected Caseload and Processin	g Measures for Discretionar	y Petitions Granted in State Ar	ppellate Courts, 2003 (continued)

		Disc	cretionary petiti	ons:	Granted as	Disposed		Filed
State/Court name:	Court type	Filed	Filed granted	Granted disposed	a percent of filed	as a percent of granted	Number of judges	granted per judge
NEW MEXICO								
Supreme Court	COLR	535	NA	NA			5	
Court of Appeals	IAC	76	NA	NA			10	
State Total		611						
NORTH CAROLINA								
Supreme Court	COLR	677	26	24	4	92	7	4
Court of Appeals	IAC	825	109	NA	13		15	7
State Total		1,502	135		9			
OHIO								
Supreme Court	COLR	1,601	229	NA	14		7	33
Courts of Appeals	IAC	NJ	NJ	NJ			68	
State Total		1,601	229		14			
OKLAHOMA***								
Supreme Court	COLR	502	NA	NA			9	
Court of Criminal Appeals	IAC	NJ	NJ	NJ			5	
Court of Appeals	IAC	NJ	NJ	NJ			12	
State Total		502						
OREGON								
Supreme Court	COLR	805	57	NA	7	7	8	
Court of Appeals	IAC	NJ	NJ	NJ		10		
State Total		805	57		7			
PUERTO RICO								
Supreme Court	COLR	1,012	NA	NA			7	
Circuit Court of Appeals State Total	IAC	2,564 3,576	NA	NA			39	
SOUTH CAROLINA								
Supreme Court	COLR	1,353	NA	NA			5	
Court of Appeals	IAC	NJ	NJ	NJ			9	
State Total		1,353						
TEXAS								
Supreme Court	COLR	1,275	115	101	9	88	9	13
Court of Criminal Appeals	IAC	1,742	111	159	6	143	9	12
Courts of Appeals	IAC	NJ	NJ	NJ			80	
State Total		3,017	226	260	7	115		
UTAH								
Supreme Court	COLR	(B)	NA	NA			5	
Court of Appeals State Total	IAC	NJ	NJ	NJ			7	
VIRGINIA Supreme Court	COLR	2,985	289	0	10		Т	11
				0			7	41 27
Court of Appeals State Total	IAC	2,591 5,576	298 587	NA	12 11		11	21
		0,070	307		11			
WASHINGTON Supreme Court	COLR	1,422 A	NA	NA			0	
Court of Appeals	IAC	386	NA	NA			9 22	
State Total	IAC	1,808 *	NA	NA			22	
WISCONSIN								
Supreme Court	COLR	1,184	0	125			7	
Court of Appeals	IAC	(B)	NA	NA			16	
State Total		(5)						

TABLE 5: Selected Caseload and Processing Measures for Discretionary Petitions Granted in State Appellate Courts, 2003 (continued)

		Disc	cretionary petiti	ons:	Granted as	Dispased		Filed
State/Court name:	Court type	Filed	Filed granted	Granted disposed	a percent of filed	Disposed as a percent of granted	Number of judges	granted per judge
		State	es with no inte	rmediate appel	llate court			
DELAWARE Supreme Court	COLR	0	NA	NA			5	
DISTRICT OF COLUMBIA Court of Appeals	COLR	52	NA	NA			9	
MAINE Supreme Judicial Court	COLR	157	NA	NA			7	
MONTANA Supreme Court	COLR	300	NA	20			7	
NEVADA Supreme Court	COLR	NJ	NJ	NJ			7	
NEW HAMPSHIRE Supreme Court	COLR	842	NA	NA			5	
NORTH DAKOTA Supreme Court	COLR	13	NA	NA			5	
RHODE ISLAND Supreme Court	COLR	393	129	NA	33		5	26
SOUTH DAKOTA Supreme Court	COLR	49 A	NA	NA			5	
VERMONT Supreme Court	COLR	29	NA	NA			5	
WEST VIRGINIA Supreme Court of Appeals	COLR	2,854	914	1,188	32	130	5	183
WYOMING Supreme Court	COLR	NJ	NJ	NJ			5	
	States w	ith one court	of last resort a	nd two interme	ediate appellate	e courts		
ALABAMA Supreme Court Court of Civil Appeals Court of Criminal Appeals State Total	COLR IAC IAC	1,025 NJ NJ 1,025	NA NJ NJ	NA NJ NJ			9 5 5	
INDIANA Supreme Court Court of Appeals Tax Court State Total	COLR IAC IAC	902 (B) NJ	NA 290 NJ	NA 290 NJ		100	5 15 1	19
NEW YORK Court of Appeals Appellate Div. of Sup. Ct. Appellate Terms of Sup. Ct. State Total	COLR IAC IAC	3,920 (B) (B)	NA NA NA	123 NA NA			7 56 15	

TABLE 5: Selected Caseload and Processing Measures for Discretionary Petitions Granted in State Appellate Courts, 2003 (continued)

TABLE 5: Selected Caseload and Processing Measures for Discretionary Petitions Granted in State Appellate Courts, 2003 (continued)

		Dis	Discretionary petitions:			5.		Filed
State/Court name:	Court type	Filed	Filed granted	Granted disposed	Granted as a percent of filed	Disposed as a percent of granted	Number of judges	Filed granted per judge
PENNSYLVANIA								
Supreme Court	COLR	2,584	NA	NA			7	
Superior Court	IAC	NJ	NJ	NJ				
Commonwealth Court	IAC	95	NA	NA				
State Total		2,679						
TENNESSEE								
Supreme Court	COLR	1,105	89	NA	8		5	18
Court of Appeals	IAC	252	42	NA	17		12	4
Court of Criminal Appeals	IAC	129	20	NA	16		12	2
State Total		1,486	151		10			

COURT TYPE:

COLR = Court of Last Resort

IAC = Intermediate Appellate Court

NOTE:

NA = Data are unavailable. Blank spaces indicate that a calculation is inappropriate.

NJ = This case type is not handled in this court.

(B) = Discretionary petitions cannot be separately identified and are reported with mandatory cases. (See Table 3).

QUALIFYING FOOTNOTES:

The absence of a qualifying footnote indicates that data are complete.

* See the qualifying footnote for each court in the state. Each footnote has an effect on the state's total.

** Massachusetts Supreme Judicial Court data wer not available for 2003. Data are repeated from 2003.

*** Oklahoma Supreme Court, Court of Criminal Appeals, and Court of Appeals data were not available for 2003. Data are repeated from 1998 for the Supreme Court and the Court of Appeals, and from 2002 for the Court of Criminal Appeals. A: The following courts' data are incomplete:

- California—Supreme Court—Total discretionary petitions granted filed and granted disposed data do not include original proceedings.
- Idaho—Supreme Court—Total discretionary petitions filed data do not include original proceedings.
- South Dakota—Supreme Court—Total discretionary petitions filed data do not include some advisory opinions that are reported with mandatory jurisdiction cases.
- Washington—Supreme Court—**Total discretionary** petitions filed data do not include some civil and criminal discretionary petitions that are reported with mandatory jurisdiction cases.

		Composition of opinion count:						
State/Court name:	Opinion count: C=case D=written document	Signed opinions	Per curiam opinions	Memos/ orders	Total dispositions by signed opinion	Number of authorized justices/ judges	Number of opinions/ judge	Number of lawyer support personnel
	States wit	h one or mo	re court of last	t resort and or	ne intermediate	appellate cour	-t	
ALASKA								
Supreme Court Court of Appeals	C C	X X	X X	X X	139 76	5 3	28 25	15 8
ARIZONA Supreme Court Court of Appeals	C C	X X	X O	X X	56 146	5 22	11 7	16 53
	C	~	0	۸	140	22	/	53
ARKANSAS Supreme Court Court of Appeals	C C	X X	X X	X X	290 790	7 12	41 66	15 16
CALIFORNIA Supreme Court Courts of Appeal	C C	X X	X X	X X	123 12,543	7 105	18 119	78 246
	C	Χ	~	Λ	12,545	105	117	240
COLORADO Supreme Court Court of Appeals	C C	X X	X X	X X	85 278	7 16	12 17	15 32
CONNECTICUT								
Supreme Court Appellate Court	C C	X X	X X	X X	190 593	7 10	27 59	17 27
FLORIDA Supreme Court District Courts of Appeal	C C	X X	X X	X X	81 NA	7 62	12	23 146
GEORGIA Supreme Court	С	х	Х	Х	421	7	60	17
Court of Appeals	С	Х	Х	Х	1,071	12	89	46
HAWAII								
Supreme Court Intermediate Court of App	C eals C	X X	X X	X X	69 46	5 4	14 12	16 8
IDAHO Supreme Court Court of Appeals	D D	X X	X X	X X	135 208	5 3	27 69	11 6
ILLINOIS Supreme Court Appellate Court	C C	X X	X X	X X	113 986	7 54	16 18	24 123
IOWA Supreme Court	D	X X	X	X X	171	7	24	16
Court of Appeals	С	Х	Х	Х	1,030	9	114	6
KANSAS Supreme Court Court of Appeals	C C	X X	X X	X X	249 1,166	7 11	36 106	7 25
KENTUCKY Supreme Court Court of Appeals	C C	X X	X X	X X	233 1,613	7 14	33 115	13 34

TABLE 6: Opinions Reported by State Appellate Courts, 2003

		Composition of opinion count:						
State/Court name:	Opinion count: C=case D=written document	Signed opinions	Per curiam opinions	Memos/ orders	Total dispositions by signed opinion	Number of authorized justices/ judges	Number of opinions/ judge	Number of lawyer support personnel
LOUISIANA								
Supreme Court Courts of Appeal	D D	X X	X X	X X	15 2,958	7 53	2 56	40 158
MARYLAND Court of Appeals Court of Special Appeals	C C	X X	X X	X X	117 178	7 13	17 14	14 29
MASSACHUSETTS Supreme Judicial Court* Appeals Court	D D	X X	X X	X X	NA 368	7 25	15	20 40
MICHIGAN Supreme Court Court of Appeals	C C	X X	X X	X X	51 206	7 28	7 7	18 103
MINNESOTA Supreme Court Court of Appeals	C C	X X	X X	X X	146 1,456	7 16	21 91	15 45
MISSISSIPPI Supreme Court Court of Appeals	C C	X X	X X	X X	297 543	9 10	33 54	38 0
MISSOURI Supreme Court Court of Appeals	C C	X X	X X	X X	NA 1,855	7 32	58	15 54
NEBRASKA Supreme Court Court of Appeals	C C	X X	X X	X X	212 494	7 6	30 82	16 13
NEW JERSEY Supreme Court Appellate Div. of Superior C	D Ct. C	X X	X X	X X	NA 366	7 33	11	25 60
NEW MEXICO Supreme Court Court of Appeals	C D	X X	X X	X X	35 138	5 10	7 14	10 27
NORTH CAROLINA Supreme Court Court of Appeals	C C	X X	X X	X X	28 1,536	7 15	4 102	15 28
OHIO Supreme Court Courts of Appeals	C C	X X	X X	X X	NA 6,861	7 68	101	20 0
OKLAHOMA** Supreme Court Court of Criminal Appeals Court of Civil Appeals	C C C	X X X	X X X	X X X	NA NA NA	9 5 12		16 12 12
OREGON Supreme Court Court of Appeals	C C	X X	X X	X X	54 NA	7 10	6 49	13 18

TABLE 6: Opinions Reported by State Appellate Courts, 2003 (continued)

Composition of opinion count:									
State/Court name:	Opinion count: C=case D=written document	Signed opinions	Per curiam <u>opinions</u>	Memos/ orders	Total dispositions by signed opinion	Number of authorized justices/ judges	Number of opinions/ judge	Number of lawyer support personnel	
PUERTO RICO Supreme Court Circuit Court of Appeals	C C	X X	X X	X X	54 NA	7 39	8	26 41	
SOUTH CAROLINA Supreme Court Court of Appeals	C C	X X	X X	X X	191 937	5 9	38 104	21 27	
TEXAS Supreme Court Court of Criminal Appeals Courts of Appeals	D C C	X X X	X X X	X X X	96 325 NA	9 9 80	11 36	30 34 88	
UTAH Supreme Court Court of Appeals	C C	X X	X X	X X	98 110	5 7	20 16	12 18	
VIRGINIA Supreme Court Court of Appeals	C C	X X	X X	X X	130 601	7 11	19 55	23 15	
WASHINGTON Supreme Court Court of Appeals	C C	X X	X X	X X	139 1,846	9 22	15 84	25 72	
WISCONSIN Supreme Court Court of Appeals	C C	X X	X X	X X	128 766	7 16	18 48	11 25	
		States	with no interm	ediate appella	ate court				
DELAWARE Supreme Court	С	Х	Х	Х	67	5	13	5	
DISTRICT OF COLUMBIA Court of Appeals	С	Х	Х	Х	299	9	33	31	
MAINE Supreme Judicial Court	D	Х	Х	Х	NA	7		11	
MONTANA Supreme Court	С	Х	Х	Х	377	7	54	17	
NEVADA Supreme Court	D	Х	Х	Х	87	7	12	41	
NEW HAMPSHIRE Supreme Court	С	Х	Х	Х	186	5	37	15	
NORTH DAKOTA Supreme Court	С	Х	Х	Х	203	5	41	10	
RHODE ISLAND Supreme Court	С	Х	Х	Х	64	5	13	17	
SOUTH DAKOTA Supreme Court	С	Х	Х	Х	177	5	35	8	

TABLE 6: Opinions Reported by State Appellate Courts, 2003 (continued)

TABLE 6: Opinions Reported by State Appellate Courts, 2003 (continued)

		Compo	sition of opinion	count:				
State/Court name:	Opinion count: C=case D=written document	Signed opinions	Per curiam opinions	Memos/ orders	Total dispositions by signed opinion	Number of authorized justices/ judges	Number of opinions/ judge	Number of lawyer support personnel
VERMONT								
Supreme Court	С	Х	Х	Х	70	5	14	8
WEST VIRGINIA								
Supreme Court of Appeals	s C	Х	Х	Х	68	5	14	29
WYOMING Supreme Court	С	Х	Х	Х	193	5	39	12

States with one court of last resort and two intermediate appellate courts									
ALABAMA									
Supreme Court	С	Х	Х	Х	NA	9		18	
Court of Civil Appeals	С	Х	Х	Х	287	5	57	6	
Court of Criminal Appeals	С	Х	Х	Х	137	5	27	23	
INDIANA									
Supreme Court	С	Х	Х	Х	NA	5		13	
Court of Appeals	C,D	Х	Х	Х	2,225	15	148	52	
Tax Court	C,D	Х	Х	Х	60	1	60	3	
NEW YORK									
Court of Appeals	D	Х	Х	Х	110	7	16	25	
Appellate Div Supreme Ct.	D	Х	Х	Х	NA	56		25	
Appellate Terms - Supreme Ct.	D	Х	Х	Х	NA	15		171	
PENNSYLVANIA									
Supreme Court	С	Х	Х	Х	158	7	23	0	
Superior Court	С	Х	Х	Х	5,026	15	335	0	
Commonwealth Court	D	Х	Х	Х	1,721	9	191	66	
TENNESSEE									
Supreme Court	С	Х	Х	Х	198	5	40	12	
Court of Appeals	С	Х	Х	Х	808	12	67	12	
Court of Criminal Appeals	С	Х	Х	Х	935	12	78	9	

CODES:

- X Court follows this method when counting opinions.
- O Court does not follow this method when counting opinions.

NA - Data are not available.

*Massachusetts Supreme Judicial Court data were not available for 2003. Data are repeated from 2002.

**Oklahoma Supreme Court, Court of Criminal Appeals, and Court of Appeals data were not available for 2003. Data are repeated from 1998 for the Supreme Court and Court of Appeals, and from 2002 for the Court of Criminal Appeals.

Note: Disposition data are from the Manner of Disposition Survey sent to each appellate court.

TABLE 7: Reported National Civil and Criminal Caseloads for State Trial Courts, 2003

Rep	oorted	Caseload	Filed	Disposed
Civ	il cas	es:		
I.	Ger	neral jurisdiction courts:		
	A.	Number of reported complete civil cases Number of courts reporting complete civil data	5,090,348 52	4,238,839 43
	B.	Number of reported complete civil cases that include other case types	629,805 5	499,000 6
	C.	Number of reported civil cases that are incomplete	1,679,058 4	1,847,861 6
	D.	Number of reported civil cases that are incomplete and include noncivil case types	154,304 2	147,837 2
II.	Lim	ited jurisdiction courts:		
	A.	Number of reported complete civil cases Image: Complete civil cases Number of courts reporting complete civil data Image: Complete civil cases	8,227,384 56	4,426,707 40
	B.	Number of reported complete civil cases that include other case types	88,061 3	183,025 5
	C.	Number of reported civil cases that are incomplete	1,203,626 12	2,040,646 15
	D.	Number of reported civil cases that are incomplete and include noncivil case types	0 0	203,071 2
Cri	minal	cases:		
I.	Ger	neral jurisdiction courts:		
	A.	Number of reported complete criminal cases	3,035,643 37	2,475,642 33
	В.	Number of reported complete criminal cases that include other case types Number of courts reporting complete criminal data that include other case types	797,422 6	620,830 3
	C.	Number of reported criminal cases that are incomplete	2,277,919 10	2,159,967 11
	D.	Number of reported criminal cases that are incomplete and include noncriminal case types	113,753 1	117,866 1
II.	Lim	ited jurisdiction courts:		
	A.	Number of reported complete criminal cases Number of courts reporting complete criminal data	7,108,140 31	5,290,381 23
	B.	Number of reported complete criminal cases that include other case types	3,363,107 10	4,962,798 9
	C.	Number of reported criminal cases that are incomplete	3,580,366 17	3,141,812 17
	D.	Number of reported criminal cases that are incomplete and include noncriminal case types	371,530 4	494,093 4

TABLE 7: Reported National Civil and Criminal Caseloads for State Trial Courts, 2003 (continued)

Summary section for all trial courts:

				Report	ed Filings		
		General J	urisdiction	Limited	Jurisdiction	Total (inco	omplete)
		Civil	Criminal	Civil	Criminal	Civil	Criminal
1.	Total number of reported complete cases	5,090,348	3,035,643	8,227,384	7,108,140	13,317,732	10,143,783
2.	Total number of reported complete cases that include other case types	629,805	797,422	88,061	3,363,107	717,866	4,160,529
3.	Total number of reported cases that are incomplete	1,679,058	2,277,919	1,203,626	3,580,366	2,882,684	5,858,285
4.	Total number of reported cases that are incomplete and include other case types	154,304	113,753	0	371,530	154,304	485,283
Tota	al (incomplete)	7,553,515	6,224,737	9,519,071	14,423,143	17,072,586	20,647,880

				Reported	Dispositions			
		General J	urisdiction	Limited	Jurisdiction	Total (inco	mplete)	
		Civil	Criminal	Civil	Criminal	Civil	Criminal	
1.	Total number of reported complete cases	4,238,839	2,475,642	4,426,707	5,290,381	8,665,546	7,766,023	
2.	Total number of reported complete cases that include other case types	499,000	620,830	183,025	4,962,798	682,025	5,583,628	
3.	Total number of reported cases that are incomplete	1,847,861	2,159,967	2,040,646	3,141,812	3,888,507	5,301,779	
4.	Total number of reported cases that are incomplete and include other case types	147,837	117,866	203,071	494,093	350,908	611,959	
Tota	al (incomplete)	6,733,537	5,374,305	6,853,449	13,889,084	13,586,986	19,263,389	

TABLE 8: Reported Grand Total State Trial Court Caseload, 2003

State/Court name:	Jurisdiction	Parking	Criminal unit of count	Support/ custody	Grand total incoming cases and qualifying footnotes	Grand total outgoing cases and qualifying footnotes	Outgoing cases/ incoming cases	Incoming cases per 100,000 total population
ALABAMA								
Circuit	C	C	D	4	200 007	202.224	97	1 4 1 1
District	G L	2 3	B B	6 6	208,887 689,896	203,324 676,207	97 98	4,641 15,328
Municipal	L	3 1	B	1	562,131 A	467,125 A	83	12,490
	L	2	D I	1		407,125 A NA	83	12,490
Probate State Total	L	Z	I	I	NA	NA		
ALASKA								
Superior	G	2	В	6	18,584 A	18,426 A	99	2,864
District	L	3	В	6	128,812 A	138,004 A	107	19,853
State Total					147,396 *	156,430 *	106	22,718
ARIZONA								
Superior	G	2	D	6	252,877	244,063	97	4,531
Тах	G	2	I	1	1,053	1,098	104	19
Justice of the Peace	L	3	Z	1	861,641	811,159	94	15,439
Municipal	L	3	Z	1	1,485,373	1,478,817	100	26,616
State Total					2,600,944	2,535,137	97	46,605
ARKANSAS								
Circuit	G	2	D	6	214,603	205,651	96	7,873
City	L	3	A	1	88,412	61,082	69	3,244
District	L	3	А	1	1,093,743	779,520	71	40,127
State Total					1,396,758	1,046,253	75	51,244
CALIFORNIA								
Superior	G	6	В	6	7,994,348 A	7,207,537 A	90	22,529
COLORADO								
District, Denver Juvenile,								
Denver Probate	G	2	D	3	169,458 A	167,260 A	99	3,724
Water	G	2	I	1	1,667	1,223	73	37
County	L	3	D	1	740,527	468,612 A		16,273
Municipal	L	1	I	1	NA	NA		
State Total								
CONNECTICUT								
Superior	G	6	В	5**	523,090 A	523,027 A	100	15,017
Probate	L	2	I	4	97,993	22,236 A		2,813
State Total					621,083 *	545,263 *		17,830
DELAWARE								
Court of Chancery	G	2	I	1	3,935	3,452	88	481
Superior	G	2	В	1	19,393	19,907	103	2,372
Alderman's	L	2	А	1	23,109	23,730	103	2,827
Court of Common Pleas	L	2	В	1	94,983	91,283	96	11,619
Family	L	2	В	3**	53,490	52,517	98	6,543
Justice of the Peace	L	2	В	1	245,444	247,368	101	30,024
State Total					440,354	438,257	100	53,867
DISTRICT OF COLUMBIA								
Superior	G	6	В	6**	145,150	150,447	104	25,764
FLORIDA†								
Circuit	G	2	E	4	1,421,418	810,641 A		8,352
County	L	5	В	1	2,817,597	2,466,976	88	16,556
State Total					4,239,015	3,277,617 *		24,907

State/Court name:	Jurisdiction	Parking	Criminal unit of count	Support/ custody	Grand total incoming cases and qualifying footnotes	Grand total outgoing cases and qualifying footnotes	Outgoing cases/ incoming cases	Incoming cases per 100,000 total population
GEORGIA								
Superior	G	2	G	3	366,166	NA		4,277
Civil	L	2	I	1	NA	NA		
County Recorder's Juvenile	L	1 1	В	1 1	NA 111,948 A	NA 100,085 A	89	1 200
Magistrate	L	2	B	1	730,910	100,085 A NA	89	1,308 8,538
Municipal	L	1	B	1	249,495 A	NA		2,915
Municipal and City of Atlanta	L	1	B	1	NA	NA		2,710
Probate	L	2	В	1	362,598	NA		4,236
State	L	2	G	1	784,037 A	634,818 A	81	9,159
State Total								
HAWAII								
Circuit	G	2	В	6	47,986	47,585	99	3,816
District	L	4	А	1	499,941	488,973	98	39,753
State Total					547,927	536,558	98	43,569
IDAHO								
District	G	2	J	6**	19,749	22,493	114	1,445
Magistrates Division	L	3	J	6**	451,648 A	505,190 A	112	33,056
State Total					471,397 *	527,683 *	112	34,501
ILLINOIS								
Circuit	G	2	G	6**	4,231,892	4,312,181	102	33,444
INDIANA								
Probate	G	2	I	1	3,837	2,487	65	62
Superior and Circuit	G	3	В	6**	1,301,293 A	1,306,143 A	100	21,003
City and Town	L	3	В	1	323,750	331,153	102	5,225
County	L	4	В	1	30,324	32,549	107	489
Small Claims Court		2		1	70 51/	75 070	105	1 170
of Marion County State Total	L	2	I	1	72,516 1,731,720 *	75,873 1,748,205 *	105 101	1,170 27,951
					1,731,720	1,740,203	101	27,751
IOWA	C	2	D	,	1.054.100			25.004
District	G	3	В	6	1,054,103	NA		35,804
KANSAS								
District	G	4	В	6**	511,193	505,571	99	18,770
Municipal	L	1	В	1	512,732 A	496,067 A	97	18,826
State Total					1,023,925 *	1,001,638 *	98	37,596
KENTUCKY								
Circuit	G	2	В	6	145,035	136,769	94	3,522
District State Tatal	L	3	В	1	799,067	790,342	99	19,405
State Total					944,102	927,111	98	22,927
LOUISIANA	0	c	_					44.455
District	G	3	Z	6	747,677	NA		16,629
Family and Juvenile	G	2	B	4*** 1	21,476	19,305	90	478
City and Parish Justice of the Peace	L	3 1	B	1 1	1,125,811 NA	1,056,166 NA	94	25,038
Mayor's	L	1	I I	1	NA	NA		
State Total	L	I	I	I	NA	INA		

State/Court name:	Jurisdiction	Parking	Criminal unit of count	Support/ custody	Grand total incoming cases and qualifying footnotes	Grand total outgoing cases and qualifying footnotes	Outgoing cases/ incoming cases	Incoming cases per 100,000 total population
MAINE								
Superior	G	2	В	1	15,587	NA		1,194
District	G	4	B	5	263,870	NA		20,209
Probate	L	2	I	1	NA	NA		20,207
State Total								
MARYLAND								
Circuit	G	2	В	6**	282,673 B	255,734 B	90	5,131
District	L	3	В	1	2,379,917	1,450,354 A		43,201
Orphan's	L	2	-	1	NA	NA		,
State Total	_	_						
MASSACHUSETTS								
Superior Court	G	2	В	1	31,445	29,611	94	489
District Court	L	2	В	1	1,110,818	669,097	60	17,266
Boston Municipal Court	L	2	B	1	38,223	32,012	84	594
Housing Court	L	2	B	1	33,207	NA	0.1	516
Juvenile Court	L	2	B	1	45,770	NA		711
Land Court	L	2	I	1	11,491	9,764	85	179
Probate & Family Court	L	2	1	5**	151,716	94,555	62	2,358
State Total	L	Z	I	5	1,422,670	94,000	02	
Sidle Tuldi					1,422,070			22,114
MICHIGAN								
Circuit	G	2	В	6**	350,054	347,132	99	3,473
Court of Claims	G	2	I	1	233	272	117	2
District	L	4	В	1	3,985,592	3,810,893	96	39,540
Municipal	L	4	В	1	76,270	70,488	92	757
Probate	L	2	-	1	65,993	63,911	97	655
State Total	_	-			4,478,142	4,292,696	96	44,426
MINNESOTA								
District	G	4	В	6	2,073,431 A	1,946,579 A	94	40,982
MISSISSIPPI								
Circuit	G	2	В	5	28,104 A	19,179 A	68	975
Chancery	L	2	I	5	66,876 A	55,243 A	83	2,321
County	L	2	B	4	30,529 A	19,249 A	63	1,060
Justice	L	2	B	1	NA	NA	00	1,000
Municipal	L	1	B	1	NA	NA		
State Total	L	I	D	I	NA	ШA		
MISSOURI								
Circuit	G	2	G	6**	879,336	855,374	97	15,415
Municipal	L	1	Ì	1	NA	NA		
State Total								
MONTANA								
District	G	2	G	3	37,456	32,088	86	4,082
Water	G	2	I	1	NA	NA	00	.,002
Workers' Compensation	G	2	i	1	229	269	117	25
City	L	3	В	1	58,302 A	NA		6,354
Justice of the Peace	L	3	B	1	171,284 B	NA		18,666
Municipal	L	3	B	1	77,554	NA		8,452
State Total	L	J	U	I	11,004			0,432

State/Court name:	Jurisdiction	Parking	Criminal unit of count	Support/ custody	Grand total incoming cases and qualifying footnotes	Grand total outgoing cases and qualifying footnotes	Outgoing cases/ incoming cases	Incoming cases per 100,000 total population
NEBRASKA								
District	G	2	В	5	41,038	NA		2,359
County	L	1	В	1	408,829 A	NA		23,505
Separate Juvenile Workers' Compensation	L	2 2		1 1	4,472 153	NA 148	97	257 9
State Total	L	Z	I	I	454,492 *	148	97	9 26,131
NEVADA								
District	G	2	В	2	120,537 A	108,308 A	90	5,378
Justice	L	3	В	1	599,176 C	401,776 A		26,735
Municipal	L	3	В	1	314,162 A	301,196 A	96	14,018
State Total					1,033,875 *	811,280 *		46,131
NEW HAMPSHIRE								
Superior	G	2	В	5	54,436	51,735	95	4,227
District	L	4	В	5	188,861 B	182,201 B	96	14,667
Probate State Tatel	L	2	I	1	9,601 A	9,408 A	98 96	746
State Total					252,898 *	243,344 *	90	19,640
NEW JERSEY	0	2	5		1 0 10 / 00	1 0 11 000	100	14.005
Superior	G	2	В	6** 1	1,242,638	1,241,893	100	14,385
Municipal Tax	L	4 2	A	1 1	6,267,189 6,639	6,312,514 5,444	101 82	72,550 77
State Total	L	Z	I	I	7,516,466	7.559.851	02 101	87,012
					7,510,400	1,007,001	101	07,012
NEW MEXICO	0	2	5	,	100 (07	00 577	05	5 500
District	G L	2 3	B B	6 1	103,627	98,577 163,350	95 95	5,528 9,202
Magistrate Metropolitan Ct. of	L	3	D	I	172,511	103,330	90	9,202
Bernalillo County	L	3	В	1	116,461	116,578	100	6,213
Municipal	L	3	B	1	NA	NA		0,210
Probate	L	2	I	1	NA	NA		
State Total								
NEW YORK								
Supreme and County	G	2	E	1	484,556	494,892	102	2,525
Civil Court of the		0				507 000	10	4 000
City of New York	L	2		1	840,902	527,822	63	4,382
Court of Claims Criminal Court of the	L	2	I	1	1,683	1,516	90	9
City of New York	L	2	Е	1	856,825 A	694,100 A	81	4,465
District and City	L	4	E	1	1,223,244	1,187,426	97	6,374
Family	L	2	Ī	4	689,281	685,199	99	3,592
Surrogates'	L	2	I	1	151,239	124,247	82	788
Town and Village Justice	L	4	E	1	2,327,644	2,327,644	100	12,129
State Total					6,575,374 *	6,042,846 *	92	34,264
NORTH CAROLINA								
Superior	G	2	E	1	326,975 B	305,392 B	93	3,889
District	L	6	E	6**	2,758,069 A	2,690,304 A	98	32,806
State Total					3,085,044 *	2,995,696 *	97	36,695
NORTH DAKOTA								
District	G	4	В	6**	185,457	181,412	98	29,259
Municipal State Tatel	L	1	В	1	70,544 A	70,544 A	100	11,130
State Total					256,001 *	251,956 *	98	40,389

State/Court name:	Jurisdiction	Parking	Criminal unit of count	Support/ custody	Grand total incoming cases and qualifying footnotes	Grand total outgoing cases and qualifying footnotes	Outgoing cases/ incoming cases	Incoming cases per 100,000 total population
	Gundulottori	- annig		Guotouj				
OHIO Court of Common Pleas County Court of Claims Mayor's	G L L L	2 5 2 1	B B I B	6** 1 1 1	842,390 269,852 1,304 NA	850,046 270,120 1,415 NA	101 100 109	7,366 2,360 11
Municipal State Total	L	5	В	1	2,718,489	2,702,655	99	23,772
OKLAHOMA† District	G	2	J	6	561,540	527,174	94	15,991
Court of Tax Review	L	2	I	1	NA	NA		
Municipal Court Not of Record Municipal Criminal Court		1	I	1	NA	NA		
of Record State Total	L	1	I	1	NA	NA		
OREGON								
Circuit	G	3	В	6**	655,574	653,325	100	18,417
Тах	G	2	I	1	1,247	1,522	122	35
County	L	2	I	1	NA	NA		
Justice	L	3	В	1	NA	NA		
Municipal	L	3	А	1	NA	NA		
State Total								
PENNSYLVANIA								
Court of Common Pleas †	G	2	В	4	685,141 A	471,523 A	69	5,541
District Justice	L	4	В	1	2,429,430	2,406,244	99	19,647
Philadelphia Municipal	L	2	В	1	204,925	217,943	106	1,657
Philadelphia Traffic	L	4	l	1	292,578 A	566,648 A	194	2,366
Pittsburgh City Magistrates State Total	L	4	В	1	341,598 3,953,672 *	NA		2,763 31,974
PUERTO RICO								
Court of First Instance	G	3	А	6	255,264	261,822	103	6,581
RHODE ISLAND								
Superior	G	2	D	1	16,051	31,772	198	1,492
Workers' Compensation	L	2	I	1	8,684 A	8,775 A	101	807
District	L	2	A	1	72,049	72,789 A		6,695
Family	L	2	I	6	22,396 A	17,664 A	79	2,081
Municipal	L	1	I	1	NA	NA		
Probate	L	2	l	1	NA	NA		
Traffic Tribunal State Total	L	3	I	1	101,649	106,371	105	9,445
SOUTH CAROLINA	_		_					
Circuit	G	2	В	1	185,976	186,775	100	4,484
Family	L	4		6**	81,318	79,909	98	1,961
Magistrate†	L	4	В	1	1,146,633 A	1,186,874 A	104	27,649
Municipal†	L	4	В	1	408,382 A	410,691 A	101	9,847
Probate State Total	L	2	I	1	20,297 A 1,842,606 *	20,463 A 1,884,712 *	101 102	489 44,431
SOUTH DAKOTA†	C	2	0		242.02/	007 17F A		21 / / /
Circuit	G	3 3	B	4	242,026	237,175 A		31,666
Magistrate State Total	L	3	В	1	NA	NA		

State/Court name:	Jurisdiction	Parking	Criminal unit of count	Support/ custody	Grand total incoming cases and qualifying footnotes	Grand total outgoing cases and qualifying footnotes	Outgoing cases/ incoming cases	Incoming cases per 100,000 total population
TENNESSEE Circuit, Criminal, and Chancer Probate General Sessions Juvenile	ry G G L L	2 2 1 2	A I M	6** 1 6** 4	252,651 A 2,480 NA 143,093 A	242,150 A 2,863 NA 181,653 A	96 115 127	4,325 42 2,449
Municipal State Total	L	1	M	1	NA	NA	127	2,117
TEXAS	0	0	5	(**		010 000 1		0.010
District County-level	G L	2 2	B B	6** 6**	865,448 A 793,002 A	812,909 A 809,407 A	94 102	3,913 3,585
Justice of the Peace	L	4	A	1	2,957,016 A	2,609,318 A	88	13,369
Municipal	L	4	А	1	8,099,088 A	7,568,050 A	93	36,617
State Total					12,714,554 *	11,799,684 *	93	57,484
UTAH								
District Justice	G L	4 4	J B	3 1	264,188 559,739	272,891 533,807 A	103	11,235 23,804
Juvenile	L	4 2	D I	1	47,726	49,020	103	2,030
State Total	L	L	·		871,653	855,718 *	100	37,068
VERMONT								
District	G	2	D	1	20,650	20,518	99	3,335
Family	G	2	I	4***	23,268	24,019	103	3,758
Superior Environmental	G L	2 2	В	1 1	14,945 270	15,044 287	101 106	2,414 44
Probate	L	2	1	1	5,027	5,119	100	812
Judicial Bureau	L	4	i	1	122,605	120,794	99	19,804
State Total					186,765	185,781	99	30,167
VIRGINIA								
Circuit	G	2	A	3	274,722	264,212	96	3,719
District State Total	L	4	А	4	3,652,083	3,739,589 A		49,444
SIGIE TUIDI					3,926,805	4,003,801 *		53,163
WASHINGTON Superior	G	2	В	6	252,807	238,910	95	4,123
District	L	4	C	1	1,066,941 A	1,134,283 A	106	17,401
Municipal	L	4	Č	1	1,005,213 A	1,013,661 A	100	16,394
State Total					2,324,961 *	2,386,854 *	103	37,919
WEST VIRGINIA								
Circuit	G	2	D	5	47,608	43,940	92	2,630
Magistrate Municipal	L	2 1	A A	1 1	347,094 NA	319,528 NA	92	19,173
Family	L	2	A	5	35,464	33,362	94	1,959
State Total	L	L	·	0	00,101	00,002	,,	1,707
WISCONSIN								
Circuit	G	3	J	6**	1,239,758	1,246,730	101	22,655
Municipal State Total	L	3	А	1	NA	572,594 A 1,819,324 *		
						1,017,324		
District	G	2	J	5	16,162	15,211	94	3,224
Circuit	L	3	J	1	144,634 A	144,504 A	100	28,855
Municipal	L	1	A	1	NA	NA		
State Total								

- **NOTE:** All state trial courts with grand total jurisdiction are listed in the table, regardless of whether caseload data are available. Blank spaces in the table indicate that a particular calculation, such as the total state caseload, is not appropriate. State total "incoming cases per 100,000 population" may not equal the sum of the rates for the individual courts due to rounding.
- NA = Data are not available.

JURISDICTION CODES:

- G = General Jurisdiction
- L = Limited Jurisdiction

SUPPORT/CUSTODY CODES:

- 1 = The court does not have jurisdiction over support/custody cases
- 2 = Support/custody caseload data are not available
- 3 = Only contested support/custody cases and all UIFSA cases (where the court has jurisdiction) are counted separately from marriage dissolution cases
- 4 = Both contested and uncontested support/custody cases and UIFSA cases (where the court has jurisdiction) are counted separately from marriage dissolution cases
- 5 = Support/custody cases are counted as a proceeding of the marriage dissolution and, thus, a marriage dissolution that involves support/ custody matters is counted as one case
- 6 = Support/custody cases are counted as a proceeding of the marriage dissolution, but UIFSA cases are counted separately
- ** = Nondissolution support/custody cases are also counted separately
- *** = Court has only interstate support jurisdiction

PARKING CODES:

- 1 = Parking data are unavailable
- 2 = Court does not have parking jurisdiction
- 3 = Only contested parking cases are included
- 4 = Both contested and uncontested parking cases are included
- 5 = Parking cases are handled administratively
- 6 = Uncontested parking cases are handled administratively; contested parking cases are handled by the court

CRIMINAL UNIT OF COUNT CODES:

- M = Missing data
- I = Data element is inapplicable
- A = Single defendant—single charge
- B = Single defendant—single incident (unlimited number of charges)
- C = Single defendant—single incident (limited number of charges)
- D = Single defendant—more than one incident
- E = Single defendant—content varies with prosecutor
- F = One/more defendants—single charge
- G = One/more defendants—single incident (unlimited number of charges)
- H = One/more defendants—single incident (limited number of charges)
- J = One/more defendants—more than one incident
- K = One/more defendants—content varies with prosecutor
- L = Inconsistent during reporting year
- Z = Both the defendant and charge components vary within the state

QUALIFYING FOOTNOTES:

The absence of a qualifying footnote indicates that data are complete.

† Florida courts do not include reopened dispositions within their count of outgoing cases; thus, outgoing cases are underreported, and the calculation of outgoing cases/incoming cases reflects a misleadingly low clearance rate. Data for all Oklahoma courts are for 1997. Data for Pennsylvania Court of Common Pleas are preliminary 2003 data. Data for South Carolina Magistrate Court and South Carolina Municipal Court are for 2000. Data for South Dakota Circuit Court includes data from the Magistrate Court.

* See the qualifying footnote for each court within the state. Each footnote has an effect on the state's total.

A: The following courts' data are incomplete:

Alabama—Municipal Court—Grand total incoming and outgoing data do not include **parking violation** cases and data from 106 courts and are less than 75% complete.

Alaska—Superior Court—Grand total incoming and outgoing data do not include criminal appeal cases.

—District Court—Grand total incoming and outgoing data do not include **felony** cases.

California—Superior Court—Grand total incoming and outgoing data do not include partial year data from several courts.

Colorado—District, Denver Juvenile, and Denver Probate Courts— Grand total incoming and outgoing data do not include **criminal appeal** cases.

-County Court-Grand total outgoing data do not include **felony**, **DWU/DUI** and data from Denver County and are less than 75% complete.

Connecticut—Superior Court—Grand total incoming and outgoing data do not include some **support** cases.

—Probate Court—Grand total outgoing data do not include most **civil** cases and no **domestic relations** cases and are less than 75% complete.

Florida—Circuit Court—Grand total outgoing data do not include civil appeal, criminal appeal and termination of parental rights cases.

Georgia—Juvenile Court—Grand total incoming and outgoing data do not include data from 58 counties.

--Municipal Court--Grand total incoming data do not include civil and most traffic cases and are less than 75% complete.

—State Court—Grand total incoming and outgoing data do not include **felony**, **criminal appeal**, **other criminal** cases and data from one court.

Idaho—Magistrates Division—Grand total incoming and outgoing data do not include **parking violation** cases.

Indiana—Superior and Circuit Courts—Grand total incoming and outgoing data do not include civil appeal cases.

- Kansas—Municipal Court—Grand total incoming and outgoing data do not include **parking violation** cases and partial year data from four courts.
- Maryland—District Court—Grand total outgoing data do not include do not include most civil cases and are less than 75% complete.
- Minnesota—District Court—Grand total incoming and outgoing data do not include complete juvenile data for Scott County.
- Mississippi—Circuit Court—Grand total incoming and outgoing data do not include **criminal** cases, and are less than 75% complete. —Chancery Court—Grand total incoming and outgoing data do not include most **juvenile** cases.

—County Court—Grand total incoming and outgoing data do not include **criminal** and most **juvenile** cases and are less than 75% complete.

Montana—City Court—Grand total incoming data do not include some civil, domestic relations, criminal, and violations cases.

Nebraska—County Court—Grand total incoming data do not include parking violation cases.

Nevada—District Court—Grand total incoming data do not include complete data from two courts. Outgoing data do not include complete data from six courts.

—Justice Court—Grand total foutgoing data do not include complete data from seven courts, and are less than 75% complete.

--Municipal Court-Grand total incoming and outgoing data do not include any data from one court and **civil** data from ten additional courts.

New Hampshire—Probate Court—Grand total incoming and outgoing data do not include cases from the Family Division.

New York—Criminal Court of the City of New York—Grand total incoming and outgoing data do not include **non-criminal traffic violation (infraction)** and some **ordinance violation** cases and are less than 75% complete.

- North Carolina—District Court—Grand total incoming and outgoing data do not include **mental health** and **adoption** cases. Outgoing data also do not include some **other civil** cases.
- North Dakota—Municipal Court—Grand total incoming and outgoing data do not include **parking**, **ordinance**, and **other violation** cases, represent only the 12 municipalities with the highest case volume, and are less than 75% complete.
- Pennsylvania—Court of Common Pleas—Grand total incoming and outgoing data do not include some **civil appeals** and some **criminal appeals** cases.

—Philadelphia Traffic Court—Grand total incoming and outgoing data do not include **parking**, **ordinance**, **parking**, and **other violation** cases and are less than 75% complete.

Rhode Island—Workers' Compensation Court—Grand total incoming and outgoing data do not include some civil appeal cases.
—District Court—Grand total outgoing data do not include mental health, civil appeals, and domestic violence cases.
—Family Court—Grand total incoming data do not include paternity cases. Outgoing data do not include most domestic relations cases and are less than 75% complete.

South Carolina—Magistrate Court—Grand total incoming and outgoing data do not include **felony** and **ordinance violation** cases. —Municipal Court—Grand total incoming and outgoing data do not include **felony** cases.

--Probate Court-Grand total incoming and outgoing data do not include **mental health** cases.

- South Dakota—Circuit—Grand total outgoing data do not include criminal cases disposed of by bench trial.
- Tennessee—Circuit, Criminal and Chancery Courts—Grand total incoming and outgoing data do not include **criminal** cases from Shelby County.

—Juvenile Court—Grand total incoming and outgoing data do not include some **domestic relations** and **juvenile** cases.

Texas—District Court—Grand total incoming and outgoing data do not include data from 67 reports.

-County-level Court—Grand total incoming and outgoing data do not include data from 57 reports.

—Justice of the Peace Court—Grand total incoming and outgoing data do not include data from 680 reports.

—Municipal Court—Grand total incoming and outgoing data do not include data from 785 reports.

Utah—Justice Court—Grand total outgoing data do not include civil cases.

Virginia—District Court—Grand total outgoing data do not include small claims cases from one circuit.

- Washington—District Court—Grand total incoming and outgoing data do not include some **parking violation** cases. —Municipal Court—Grand total incoming and outgoing data do not include complete data from some courts.
- Wisconsin—Municipal Court—Grand total outgoing data do not include partial year data from 34 counties.
- Wyoming—Circuit Court—Grand total incoming and outgoing data do not include data from one county and partial year data from seven other counties. Outgoing data also do not include civil appeal and criminal appeal cases.

B: The following courts' data are overinclusive:

- Maryland—Circuit Court—Grand total incoming and outgoing data include some cases from Orphan's Court.
- Montana—Justice of the Peace Court—Grand total incoming data include some civil, domestic relations, criminal, and violations cases from City Court.

New Hampshire—District Court—Grand total incoming and outgoing data include include cases from the Family Division of Probate Court.

- North Carolina—Superior Court—Grand total incoming and outgoing data include **adoption** and **mental health** cases from District Court.
- C: The following courts' data are incomplete and overinclusive:
- Nevada—Justice Court—Grand total incoming data include misdemeanor data from one Municipal Court, but do not include data from two Justice Courts.

TABLE 9: Reported Total State Trial Court Civil Caseload, 2003

State/Court name:	Jurisdiction	Unit of count	Point of filing	Total civil incoming cases and qualifying footnotes	Total civil outgoing cases and qualifying footnotes	Outgoing cases/ incoming cases	Incoming cases per 100,000 total population
ALABAMA							
Circuit	G	А	А	51,260	49,902	97	1,139
District	L	А	А	146,616	140,877	96	3,258
Probate	L	А	А	NA	NA		
State Total							
ALASKA							
Superior	G	А	А	6,437	7,355 B		992
District	L	А	А	22,934 B	32,739 B	143	3,535
State Total				29,371 *	40,094 *		4,527
ARIZONA							
Superior	G	А	А	70,732	69,746	99	1,267
Тах	G	А	А	1,053	1,098	104	19
Justice of the Peace	L	А	А	171,836	160,527	93	3,079
State Total				243,621	231,371	95	4,365
ARKANSAS							
Circuit	G	А	А	49,116	46,406	94	1,802
City	L	А	А	0	0		
District	L	А	А	86,696	41,879	48	3,181
State Total				135,812	88,285	65	4,983
CALIFORNIA							
Superior	G	А	А	1,085,989 A	1,006,516 A	93	3,060
COLORADO District, Denver Juvenile,							
Denver Probate	G	А	А	60,068	59,351	99	1,320
Water	G	A	A	1,667	1,223	73	37
County	L	A	A	204,442	177,528 C		4,493
State Total				266,177	238,102 *		5,849
CONNECTICUT							
Superior	G	А	А	147,902	142,706	96	4,246
Probate	L	А	А	88,816	22,236 A		2,550
State Total				236,718	164,942 *		6,796
DELAWARE							
Court of Chancery	G	А	А	3,935	3,452	88	481
Superior	G	А	А	10,696	10,776	101	1,308
Court of Common Pleas	L	А	А	12,264	10,026	82	1,500
Justice of the Peace	L	А	А	30,329	27,501	91	3,710
State Total				57,224	51,755	90	7,000
DISTRICT OF COLUMBIA							
Superior	G	А	В	82,622	85,711	104	14,665

FUDRIONI Circuit G A A A 462,348 453,992 274,64 A 45,222 79 2,714 3,314 GEORGIA Superior CWI G A A A A50,992 179,786 - 79 2,314 GEORGIA CWI I A A A A MA 944 Magistratic I A A A MA MA 4,397 Magistratic I A A A MA 18,000 18,000 State I A A A 118,070 51 2,729 HWMI I A A 19,451 17,430 90 1,547 State Fold A A 6,685 6,994 103 5,412 Defici G A A 566,657 52,064 94 4,400 ILINOS G A A 566,656 6,994 103 5,412 ILINOS G	State/Court name:	Jurisdiction	Unit of count	Point of filing	Total civil incoming cases and qualifying footnotes	Total civil outgoing cases and qualifying footnotes	Ougoing cases/ incoming cases	Incoming cases per 100,000 total population
County State TotalLAA563.992 563.992 1,1026.34045.322 719,786 -793.314 6.031GEORGIA Superor CitvilGAAA765.04 NANANA894 NAMagistate DefinitionLAANANANA1810 NA1810Municipal DefinitionLAANANANA1810State CitvulCitvul DefinitionGAA9.336 19.4519.981 17.430107742 12.249HAWAI DefinitionGAA9.336 19.4519.981 17.430107742 12.249IDNHO DefinitionGAA66.865 19.4217105 103518 12.249IDNHO DefinitionGAA565.667 1532.054944.470INDIANA ProtonGAA373.327 A356.432 A95 1036.026 112INDIANA ProtonGAA140.950 10.074112 12.215 10.094112 12.215215 112INDIANA ProtonGAA140.950 10.0744.47021105 10.0941112 12.215INDIANA DefinitionGAA140.950 10.074112 12.215215 10.094112 12.215215 10.094112 12.215116 112INDIANA DefinitionGAA140.950 10.074NA4.8701105 10.0941105 10.175<								
State Total 1.026.340 719.786 * 6.031 GCORGA Superior G A A 76.504 NA NA Magistale L A A NA NA 4.997 Minicipal L A A NA NA 4.397 Monicipal L A A NA NA 1.810 State Total L A A 9.336 9.981 107 742 District L A A 233.635 A 118.070 A 51 2.799 HWWAIL Circuit G A A 9.336 9.981 107 742 District L A A 7.075 7.413 105 518 Magistrates Division L A A 565.667 532.054 94 4.470 INDIANA G A A 77.57.37.3 105 1.170 State Total G A <td></td> <td></td> <td></td> <td></td> <td></td> <td></td> <td></td> <td></td>								
$\begin{array}{c} \mbox{CORCIA} & \mbox{Superior} & \mbox{G} & \mbox{A} & \mb$		L	A	А			79	
$\begin{array}{c c c c c c c c c c c c c c c c c c c $	State Total				1,026,340	/19,/80		0,031
CivitLAANAMAMagistrineLAAA376.402NA4.997ManicipalLAANANANA4.997ProbateLAANANANANAStateTotalLAA233.635 A118.070 A512,729StateCircuitGAA9.3569.991107742DistrictCircuitGAA19.17430901.547DistrictCircuitAA6.8256.8794103518Magistrates DivisionLAA6.6256.87941035.412ILLINOSGAA6.62656.5251944.470INDANAGAA98146247716ProbateGAA937.327356.432966.026CircuitGAA13.33614.925112215ControlLAA13.33614.925112215Small Claims Could of Marion CountyLAA13.004457.152777.601KANASAGAA20.4556198.117977.5117.601KANASAGAA20.4556198.117977.511KANASACircuitGAA20.4556198.117977.511 <t< td=""><td>GEORGIA</td><td></td><td></td><td></td><td></td><td></td><td></td><td></td></t<>	GEORGIA							
$ \begin{array}{c c c c c c c c c c c c c c c c c c c $								894
Main L A A NA NA Pobla L A A A 154 97 NA 1310 State L A A 233.635 A 118.070 A 51 2,729 State Tobil G A A A 233.635 A 118.070 A 51 2,729 HWWAII Circuit G A A A 9,336 9,981 107 742 District L A A A 9,336 9,981 107 518 2289 IDAHO District G A A 66,865 68,994 103 4,944 State Total G A A 565,667 532,054 94 4,470 INDIANA Fotola G A A 373,327 356,432A 95 6,026 Circuit G A A 173,327 A56,432A 95 6,026 Circuit o								4 207
Probatic L A A 154,972 NA 1,810 State Total A A 233,635 A 118,070 A 51 2,729 HWWI Circuit L A A 233,635 A 118,070 A 51 2,729 HWWI Circuit L A A 19,451 17,430 90 1,547 State Total L A A 19,451 17,430 90 1,547 District L A A 7,075 7,413 105 518 Magistrates Division L A A 66,865 68,974 103 4,994 ILUNOIS G A A 565,667 532,054 94 4,470 INDIANA G A A 373,327 356,432 A 95 6,026 Circuit G A A 10,744 9,460 88 173 Store forand Circuit G A					,			4,397
Sale State TotalLAA233,635 A118,070 A512,729HWWAII CircuitGAA9,3369,981107742DistrictLAA9,3369,981107742DistrictLAA9,3369,981107742DistrictGAA7,0757,413105518Magistrates DivisionGAA66,65666,9941034,594State TotalGAA565,667532,054944,470INDIANA 		-						1,810
WWAII District State TotalGAA9,336 19,4519,991 17,430107 107 17,4131,421 150IDHO District Magistrates Division State TotalGAA7,075 6,6677,413 105105 5,412IDHO District CircuitGAA66,865 66,86966,994103 1054,594 4,4994ILLINOIS CircuitGAA66,667 66,667532,054944,470INDIANA Probate Common CircuitGAA981 4,542462 4,7547 6,02616 6,026INDIANA ProbateGAA981 4,323,32346,422 4,95447 6,026616 2,75,873105 11701170 2,2054INDIANA Probate Common Control DistrictGAA981 4,323,4346,42 4,7647 6,0266INDIANA Shee TotalGAA981 4,333,4346,42 4,7647 6,0266INDIANA Shee TotalGAA14,0950NA4,788ICWA DistrictGAA204,556198,117 4,70,9047,511ICWA DistrictGAA204,556198,117 4,70,9047,511ICWA DistrictGAA140,950NA4,788ICUISNANA DistrictGAA204,556198,117977,511ICUISNANA DistrictGAA16,6800163,75							51	
Circuit G A A 9,336 9,881 107 7,42 District L A A 19,451 17,430 90 15,477 State Total C A A A 19,451 17,430 90 15,477 District G A A A 66,865 68,994 103 4,894 Magistrates Division L A A 66,865 68,994 103 4,894 State Total G A A 66,865 68,994 103 4,894 INDIAN Circuit G A A 981 462 47 16 Superior and Circuit G A A 373,37 A 356,432 A 95 6,026 City and Town L A A 10,744 9,460 88 173 State Total G A A 140,950 NA 4,788 KANSAS <t< td=""><td>State Total</td><td></td><td></td><td></td><td></td><td></td><td></td><td></td></t<>	State Total							
Circuit G A A 9,336 9,881 107 7,42 District L A A 19,451 17,430 90 15,477 State Total C A A A 19,451 17,430 90 15,477 District G A A A 66,865 68,994 103 4,894 Magistrates Division L A A 66,865 68,994 103 4,894 State Total G A A 66,865 68,994 103 4,894 INDIAN Circuit G A A 981 462 47 16 Superior and Circuit G A A 373,37 A 356,432 A 95 6,026 City and Town L A A 10,744 9,460 88 173 State Total G A A 140,950 NA 4,788 KANSAS <t< td=""><td>ΗΔ\//ΔΙΙ</td><td></td><td></td><td></td><td></td><td></td><td></td><td></td></t<>	ΗΔ\//ΔΙΙ							
Lbirici L A A 19,451 17,430 90 1,547 State Total 28,787 27,411 95 2,289 IDAHO Districi G A A 7,075 7,413 105 518 Magistrates Division L A A 66,865 68,994 103 4,894 ILLINOIS Circuit G A A 565,667 532,054 94 4,470 INDANA Probate G A A 373,327 356,432 A 95 6,026 City and Town L A A 13,336 14,925 112 215 County L A A 10,744 9,460 88 173 State Total G A A 140,950 NA 4,788 IOWA L A A 10,744 9,463 91 1,294 District G A A 204,		G	А	А	9,336	9,981	107	742
$\begin{array}{c c c c c c c c c c c c c c c c c c c $								
$\begin{array}{c c c c c c c c c c c c c c c c c c c $	State Total				28,787	27,411	95	2,289
$\begin{array}{c c c c c c c c c c c c c c c c c c c $	IDAHO							
Majstrates Division L A A 66,865 68,994 103 4,894 State Total G A A 66,865 68,994 103 5,412 ILLINOIS Circuit G A A 565,667 532,054 94 4,470 INDIANA Probate G A A 373,327 356,432 95 6.026 City and Town L A A 373,327 356,432 95 6.026 County L A A 13,336 114,925 112 215 County L A A 10,744 9,460 88 173 State Total G A A 10,744 9,460 88 173 State Total G A A 10,040* 457,152* 97 7,610 IOWA District G A A 140,950 NA 4,788 KANSAS District G </td <td></td> <td>G</td> <td>А</td> <td>А</td> <td>7,075</td> <td>7,413</td> <td>105</td> <td>518</td>		G	А	А	7,075	7,413	105	518
ILLINOIS CircuitGAA565,667532,054944,470INDIANA ProbateGAAA9814624716Superior and CircuitGAA373,327356,432 A956,026City and TownLAA13,33614,925112215CountyLAA10,7449,46088173Small Claims Court of Marion CountyLAA72,51675,8731051,170IOWA DistrictGAA140,950NA4,788KANSAS DistrictGAA204,556198,117977,511KENTUCKY CircuitGAA53,30248,438911,294DistrictLAA164,382 BNA3,666State TotalCircuitGAA000State TotalLAA164,382 BNA3,656CircuitGAAA000Justice of the PeaceLAA159,725146,262923,552MAINE State TotalGAA3,244NA2,562			А	А				
CircuitGAA565.667532.054944.470INDIANA ProbateGAAA9814624716Superior and CircuitGAA373.327A356.432956.026City and TownLAA13.33614.925112215CounlyLAA10.7449.46088173Small Claims Court of Marion CountyLAA10.7449.46088173State TotalGAA140.950NA4.708IOWA DistrictGAA204.556198,117977.511KENTUCKY Circuit DistrictGAA204.556198,117977.511KENTUCKY Circuit DistrictGAA166.800163.751984.051State TotalLAA159.725146.262923.566City and Parish State TotalLAA159.725146.262923.552MAINE Superior DistrictGAAA159.725146.262923.552MAINE DistrictGAAA3.294NA2.562MAINE DistrictGAAA3.448NA2.562MAINE DistrictGAAA3.448NA2.562	State Total				73,940	76,407	103	5,412
CircuitGAA565,667532,054944,470INDIANA ProbateGAAA9814624716Superior and CircuitGAA373,327A356,432956.026City and TownLAA13,33614,925112215CounlyLAA10,7449,46088173Small Claims Court of Marion CountyLAA10,7449,46088173State TotalGAA140,950NA4,788IOWA DistrictGAA204,556198,117977,511KENTUCKY Circuit DistrictGAA204,556198,117977,511KENTUCKY Circuit DistrictGAA166,800163,751984,051State TotalCircuit Circuit DistrictGAA164,382NA3,656City and Parish State TotalLAA159,725146,262923,552MAINE Superior DistrictGAAA3,294NA2,562MAINE DistrictGAA3,3448NA2,562MAINE DistrictGAA3,3448NA2,562	ILLINOIS							
$\begin{array}{c c c c c c c c c c c c c c c c c c c $		G	А	А	565,667	532,054	94	4,470
$\begin{array}{c c c c c c c c c c c c c c c c c c c $								
Superior and CircuitGAA $373,327$ $356,432$ 95 $6,026$ City and TownLAA $13,336$ $14,925$ 112 215 CountyLAA $10,744$ $9,460$ 38 173 Small Claims Court of Marion CountyLAA $72,516$ $75,873$ 105 $1,170$ IOWADistrictGAA $140,950$ NA $4,788$ KANSASDistrictGAA $204,556$ $198,117$ 97 $7,511$ KENTUCKYGAA $53,302$ $48,438$ 91 1.294 DistrictLAA $166,800$ $163,751$ 98 $4,051$ State TotalCircuitGAA $164,382$ NA $3,656$ PostrictLAA $159,725$ $146,262$ 92 $3,552$ LOUISIANALAA $159,725$ $146,262$ 92 $3,552$ Justice of the PeaceLAA NA NA NA State TotalLAA NA NA 252 Justice of the PeaceLAA $3,294$ NA 252 Justice of the PeaceLAA $33,448$ NA 2562 ProbateLAANANA 2562		G	Δ	Δ	981	162	17	16
$\begin{array}{c cccc} Cify and Town & L & A & A & 13,336 & 14,925 & 112 & 215 \\ County & L & A & A & 10,744 & 9,460 & 88 & 173 \\ Small Claims Court of Marion County & A & A & 72,516 & 75,873 & 105 & 1,170 \\ State Total & & A & A & 72,516 & 75,873 & 105 & 1,170 \\ \hline NOWA & & & & & & & & & & & & & & & & & & &$								
$\begin{array}{c cc} County & L & A & A & 10,744 & 9,460 & 88 & 173 \\ Small Claims Court of Marion County & L & A & A & 72,516 & 75,873 & 105 & 1,170 \\ State Total & & & & & & & & & & & & & & & & & & &$								
State Total470,904 *457,152 *977,601IOWA DistrictGAA140,950NA4,788KANSAS DistrictGAA204,556198,117977,511KENTUCKY Circuit DistrictGAA204,556198,117977,511KENTUCKY Circuit DistrictGAA53,30248,438911,294District State TotalGAA166,800163,751984,051LOUISIANA District City and Parish State TotalGAA164,382 BNA3,656MAINE Superior District GGAA159,725146,262923,552MAINE District State TotalGAA33,448NA2,562	County		А	А				
IOWA DistrictGAA140,950NA4,788KANSAS DistrictGAA204,556198,117977,511KENTUCKY Circuit District State TotalGAA53,30248,438911,294LOUISIANA District State TotalGAA166,800163,751984,051LOUISIANA District State TotalGAA164,382 BNA3,656City and Parish State TotalGAA159,725146,262923,552MAINE District State TotalGAA3,294NA2252District City and Parish District State TotalGAA3,294NA252MAINE District District District LGAA3,294NA252AAANANA2522,5622,562		y L	A	А				
DistrictGAA140,950NA4,788KANSAS DistrictGAA204,556198,117977,511KENTUCKY Circuit District State TotalGAA53,30248,438911,294LOUISIANA District State TotalGAA166,800163,751984,051LOUISIANA District City and Parish State TotalGAA164,382 BNA3,656MAINE Superior District HoteGAA159,725146,262923,552MAINE Superior District HoteGAA33,448NA252 2,562	State Total				470,904 *	457,152 *	97	7,601
KANSAS DistrictGAA204,556198,117977,511KENTUCKY Circuit District State TotalGAA53,30248,438911,294LOUISIANA District State TotalGAA166,800163,751984,051LOUISIANA District Family and Juvenile City and Parish Justice of the Peace State TotalGAA164,382 BNA3,656MAINE State TotalGAA159,725146,262923,552MAINE ProbateGAA3,294NA252District District LGAA33,448NA2,562	IOWA							
DistrictGAA204,556198,117977,511KENTUCKY Circuit District State TotalGAA53,30248,438911,294District State TotalCAA166,800163,751984,051LOUISIANA District Family and Juvenile City and Parish Justice of the Peace State TotalGAA164,382 BNA3,656MAINE Superior District GGAA159,725146,262923,552MAINE ProbateGAA3,448NA252 2,562	District	G	А	А	140,950	NA		4,788
DistrictGAA204,556198,117977,511KENTUCKY Circuit District State TotalGAA53,30248,438911,294District State TotalCAA166,800163,751984,051LOUISIANA District Family and Juvenile City and Parish Justice of the Peace State TotalGAA164,382 BNA3,656MAINE Superior District GGAA159,725146,262923,552MAINE ProbateGAA3,448NA252 2,562	KANSAS							
KENTUCKY Circuit District State TotalGAAS3,30248,438911,294District State TotalLAA166,800163,751984,051LOUISIANA District Family and Juvenile City and Parish Justice of the Peace State TotalGAA164,382 BNA3,656MAINE State TotalGAA1059,725146,262923,552MAINE ProbateGAA3,294NA252Louistrict State TotalGAA3,448NA2,562	DI LI L	G	А	А	204.556	198.117	97	7.511
CircuitGAA53,30248,438911,294DistrictLAAA166,800163,751984,051State Total220,102212,189965,345LOUISIANADistrictGAA164,382 BNA3,656Family and JuvenileGAA000City and ParishLAA159,725146,262923,552Justice of the PeaceLAANANANAState TotalKAA3,448NA252DistrictGAAA33,448NA2,562ProbateLAANANA2,562		-						.,
District State TotalLAA166,800163,751984,051District Family and Juvenile City and Parish Justice of the Peace State TotalGAA164,382 BNA3,656MAINE Superior District Family and LAAA159,725146,262923,552MAINE District Superior District District C GGAA3,294NA252MAINE District LAA3,3,448NA2,562								
State Total220,102212,189965,345LOUISIANA DistrictGAA164,382 BNA3,656Family and JuvenileGAA000City and ParishLAA159,725146,262923,552Justice of the PeaceLAANANANAState TotalMAINE3,294NA252DistrictGAA33,448NA2,562ProbateLAANANA2,562								
LOUISIANA District G A A A 164,382 B NA 3,656 Family and Juvenile G A A A 0 0 0 City and Parish L A A A 159,725 146,262 92 3,552 Justice of the Peace L A A A NA NA State Total MAINE Superior G A A A 3,294 NA 252 District G A A A 33,448 NA 2,562		L	A	А				
DistrictGAA164,382 BNA3,656Family and JuvenileGAA000City and ParishLAA159,725146,262923,552Justice of the PeaceLAANANANAState TotalNAStateStateStateStateStateStateStateMAINESuperiorGAA3,294NA252DistrictGAA33,448NA2,562ProbateLAANANA					220,102	212,107	70	5,545
Family and JuvenileGAA00City and ParishLAA159,725146,262923,552Justice of the PeaceLAANANANAState TotalMAINESuperiorGAA3,294NA252DistrictGAA33,448NA2,562ProbateLAANANA								
City and Parish Justice of the Peace State TotalLAA159,725146,262923,552MAINE SuperiorAANANANANAMAINE DistrictGAA3,294NA252DistrictGAA33,448NA2,562ProbateLAANANA		G						3,656
Justice of the Peace L A A A NA NA State Total MAINE Superior G A A 3,294 NA 252 District G A A 33,448 NA 2,562 Probate L A A NA NA							02	3 552
State Total MAINE Superior G A A 3,294 NA 252 District G A A 33,448 NA 2,562 Probate L A A NA NA							72	5,552
Superior G A A 3,294 NA 252 District G A A 33,448 NA 2,562 Probate L A A NA NA		-						
Superior G A A 3,294 NA 252 District G A A 33,448 NA 2,562 Probate L A A NA NA								
DistrictGAA33,448NA2,562ProbateLAANANA		G	Δ	٨	2 201	NΛ		250
Probate L A A NA NA		G						
	Probate							
	State Total							

State/Court name:	Jurisdiction	Unit of count	Point of filing	Total civil incoming cases and qualifying footnotes	Total civil outgoing cases and qualifying footnotes	Outgoing cases/ incoming cases	Incoming cases per 100,000 total population
MARYLAND							
Circuit	G	А	А	77,176 C	71,699 C	93	1,401
District	L	A	A	896,732	16,764 A		16,278
Orphan's State Total	L	A	A	NA	NA		
MASSACHUSETTS							
Superior Court	G	A	А	25,832	24,822	96	402
District Court	L	A	A	244,086	193,326	79	3,794
Boston Municipal Court	L	A	A	19,482	17,083	88	303
Housing Court Juvenile Court	L	A A	A A	26,355 535	NA NA		410 8
Land Court	L	A	A	11,491	9,764	85	8 179
Probate & Family Court	L	A	A	56,869	43,678 B	00	884
State Total	L		,,,	384,650	10,010 B		5,979
MICHIGAN							
Circuit	G	A	A	74,374	73,830	99	738
Court of Claims District	G	A	A	233 628,115	272 587,198	117 93	2
Municipal	L	A A	A A	1,393	1,288	93 92	6,231 14
Probate	L	A	A	65,993	63,911	97	655
State Total	L	n	~	770,108	726,499	94	7,640
MINNESOTA							
District	G	A	A	145,878	145,496	100	2,883
MISSISSIPPI							
Circuit	G	A	А	28,101	19,179 B		975
Chancery	L	A	A	22,107	55,243 B		767
County	L	A	A	29,247	19,249 B		1,015
Justice State Total	L	A	А	NA	NA		
MISSOURI							
Circuit	G	А	А	228,716	216,697	95	4,009
MONTANA	0			17.01/	14.00/		1.040
District	G	A	A	17,816	14,906	84	1,942
Water Workers' Compensation	G G	A A	A A	NA 229	NA 269	117	25
City	L	A	A	458 A	NA	117	23 50
Justice of the Peace	L	A	A	31,079 B	NA		3,387
Municipal State Total	L	A	A	1,763	NA		192
NEBRASKA							
District	G	А	А	7,377 A	NA		424
County	L	A	A	81,392	NA		4,680
Workers' Compensation	L	A	A	153	148	97	4,000
State Total	-			88,922 *		- *	5,113
NEVADA	2			0 · · · · 0	00 · ·		
District	G	A	A	31,419	22,771 A		1,402
Justice	L	A	A	104,685	25,543 C	100	4,671
Municipal State Total	L	A	A	3 A 136,107 *	3 A 48,317 *	100	0 6,073

(continued on next page)

_

State/Court name:	Jurisdiction	Unit of count	Point of filing	Total civil incoming cases and qualifying footnotes	Total civil outgoing cases and qualifying footnotes	Outgoing cases/ incoming cases	Incoming cases per 100,000 total population
NEW HAMPSHIRE							
Superior	G	А	R	10,181	9,749	96	791
District	L	A	I	34,048 B	32,116 B	94	2,644
Probate	L	A	I	8,772 A	8,606 A	98	681
State Total				53,001 *	50,471 *	95	4,116
NEW JERSEY							
Superior	G	A	R	799,891	796,221	100	9,260
Tax	L	A	I	6,639	5,444	82	77
State Total				806,530	801,665	99	9,337
NEW MEXICO							
District	G	А	R	36,229	33,575	93	1,933
Magistrate	L	A	I	18,521	17,325	94	988
Metropolitan Ct. of Bernalillo County		A	I	13,618	11,146	82	726
Probate	L	A	I	NA	NA		
State Total							
NEW YORK							
Supreme and County	G	A	I	364,165	371,833	102	1,898
Civil Court of the City of New York		A	I	840,902	527,822	63	4,382
Court of Claims	L	A	I	1,683	1,516	90	9
District and City	L	A		308,392	265,236	86	1,607
Family	L	A	R	4,684 A	4,600 A	98	24
Surrogates'	L	A		147,448	118,188	80	768
Town and Village Justice State Total	L	А	I	56,746 1,724,020 *	56,746 1,345,941 *	100 78	296 8,984
				1,724,020	1,343,741	70	0,704
NORTH CAROLINA	_						
Superior	G	A		185,826 B	167,788 B	90	2,210
District	L	A	R	397,395 A	341,175 A	86	4,727
State Total				583,221 *	508,963 *	87	6,937
NORTH DAKOTA							
District	G	А	NF	25,790	25,065	97	4,069
OHIO							
Court of Common Pleas	G	А	R	242,716	244.328	101	2,122
County	Ĺ	A	1	27,038	26,385	98	236
Court of Claims	L	А	I	1,304	1,415	109	11
Municipal	L	A	I	533,655	510,222	96	4,667
State Total				804,713	782,350	97	7,037
OKLAHOMA†							
District	G	А	R	203,183	193,301	95	5,786
Court of Tax Review	L	А	I	NA	NA		
State Total							
OREGON							
Circuit	G	А	R	155,169 B	152,759 B	98	4,359
Tax	G	A	I	1,247	1,522	122	35
County	L	А	I	NA	NA		
Justice	L	А	I	NA	NA		
State Total							

State/Court name:	Jurisdiction	Unit of count	Point of filing	Total civil incoming cases and qualifying footnotes	Total civil outgoing cases and qualifying footnotes	Outgoing cases/ incoming cases	Incoming cases per 100,000 total population
		count	IIIIIg	100110103	100110103		population
PENNSYLVANIA Court of Common Pleas † District Justice Philadelphia Municipal State Total	G L L	A A A	A A A	77,128 C 215,552 128,484 421,164 *	76,138 C 209,216 139,465 424,819 *	99 97 109 101	624 1,743 1,039 3,406
PUERTO RICO Court of First Instance	G	А	A	109,077	111,789	102	2,812
RHODE ISLAND Superior Workers' Compensation District Probate State Total	G L L L	A A A A	A A A	9,468 8,684 A 34,477 NA	25,535 8,775 A 36,906 A NA	270 101	880 807 3,204
SOUTH CAROLINA Circuit Magistrate† Probate State Total	G L L	A A A	A A A	78,026 201,349 20,297 A 299,672 *	74,508 190,262 20,463 A 285,233 *	95 94 101 95	1,881 4,855 489 7,226
SOUTH DAKOTA† Circuit Magistrate State Total	G L	A A	A A	53,409 B NA	53,008 B NA	99	6,988
TENNESSEE Circuit, Criminal, and Chancery Probate General Sessions State Total	G G L	A A A	A A A	67,109 2,480 NA	62,923 2,863 NA	94 115	1,149 42
TEXAS District County-level Justice of the Peace State Total	G L L	A A A	A A A	212,365 A 209,023 A 292,893 A 714,281 *	187,289 A 223,058 A 243,815 A 654,162 *	88 107 83 92	960 945 1,324 3,229
UTAH District Justice State Total	G L	A A	A A	121,106 27,216 148,322	122,547 NA	101	5,150 1,157 6,308
VERMONT Family Superior Environmental Probate State Total	G G L L	A A A A	A A A A	431 14,945 270 4,300 19,946	389 A 15,044 287 4,369 20,089 *	101 106 102	70 2,414 44 695 3,222

State/Court name:	Jurisdiction	Unit of count	Point of filing	Total civil incoming cases and qualifying footnotes	Total civil outgoing cases and qualifying footnotes	Outgoing cases/ incoming cases	Incoming cases per 100,000 total population
VIRGINIA							
Circuit	G	А	А	71,019 B	98,911 B	139	961
District	L	А	A	949,955	970,486 A		12,861
State Total				1,020,974 *	1,069,397 *		13,822
WASHINGTON							
Superior	G	А	А	98,664	92,513	94	1,609
District	L	А	А	127,873	104,335	82	2,086
Municipal	L	А	А	244 A	10 A	4	4
State Total				226,781 *	196,858 *	87	3,699
WEST VIRGINIA							
Circuit	G	А	А	31,803	28,729	90	1,757
Magistrate	L	А	А	46,711	42,734	91	2,580
Family Court	L	А	А	56	54	96	3
State Total				78,570	71,517	91	4,340
WISCONSIN							
Circuit	G	А	А	272,624	277,987	102	4,982
WYOMING							
District	G	А	А	6,123	5,722	93	1,222
Circuit	L	А	А	27,538 A	25,679 A	93	5,494
State Total				33,661 *	31,401 *	93	6,716

NOTE: All state trial courts with civil jurisdiction are listed in the table regardless of whether caseload data are available. Blank spaces in the table indicate that a particular calculation, such as the total state caseload, is not appropriate. State total "incoming cases per 100,000 population" may not equal the sum of the rates for the individual courts due to rounding.

NA = Data are not available

JURISDICTION CODES:

- G = General Jurisdiction
- L = Limited Jurisdiction

UNIT OF COUNT CODE:

A = Petition or complaint

POINT OF FILING CODES:

- A = At filing of petition or complaint
- B = When placed on calendar
- C = At filing of notice or issue

QUALIFYING FOOTNOTES:

The absence of a qualifying footnote indicates that data are complete.

† Florida courts do not include reopened dispositions within their count of outgoing cases; thus, outgoing cases are underreported, and the calculation of outgoing cases/incoming cases reflects a misleadingly low clearance rate. Data for all Oklahoma Courts are for 1997. Data for Pennsylvania Court of Common Pleas are preliminary 2003 data. Data for South Carolina

Magistrate Court are for 2000. Data for South Dakota Circuit Court includes data from the Magistrate Court.

* See the qualifying footnote for each court within the state. Each footnote has an effect on the state's total.

A: The following courts' data are incomplete:

California—Superior Court—Total civil incoming and outgoing data do not include partial year data from several courts.

- Connecticut—Probate Court—Total civi outgoing data do not include most civil cases and are less than 75% complete.
- Florida—Circuit Court—Total civil outgoing data do not include civil appeal cases.
- Georgia—State Court—Total civil incoming and outgoing data do not include data from one court.
- Indiana—Superior and Circuit Courts—Total civil incoming and outgoing data do not include civil appeals cases.
- Maryland—District Court—Total civil outgoing data do not include most civil cases and are less than 75% complete.
- Montana—City Court—Total civil incoming data do not include some civil cases.
- Nebraksa—District Court— Total civil incoming data do not include civil appeal cases.
- Nevada—District Court—Total civil outgoing data do not include complete data from two courts.

--Municipal Court--Total **civil** incoming and outgoing data do not include data from 11 courts and are less than 75% complete.

- New Hampshire—Probate Court—Total **civil** incoming and outgoing data do not include cases from the Family Division.
- New York—Family Court—Total civil incoming and outgoing data do not include mental health cases.

North Carolina—District Court—Total civil incoming and outgoing data do not include **adoption** and **mental health** cases. Outgoing data also do not include some **other civil** cases.

Rhode Island—Workers' Compensation Court—Total civil incoming and outgoing data do not include some civil appeal cases.

—District Court—Total civil outgoing data do not include do not include mental health and civil appeal cases.

- South Carolina—Probate Court—Total civil incoming and outgoing data do not include mental health cases.
- Texas—District Court—Total civil incoming and outgoing data do not include data from 67 reports.

 $-\!$ County-level Court—Total civil incoming and outgoing data do not include data from 57 reports.

—Justice of the Peace Court—Total **civil** incoming and outgoing data do not include data from 680 reports.

Vermont—Family Court— Total civil outgoing data do not include elder abuse cases.

Virginia—District Court—Total civil outgoing data do not include small claims cases from one circuit.

Washington—Municipal Court—Total **civil** incoming and outgoing data do not include complete data from several courts.

Wyoming—Circuit Court— Total civil incoming and outgoing data do not include data from one county and partial year data from seven other counties. Outgoing data also do not include civil appeal cases.

B: The following courts' data are overinclusive:

Alaska—Superior Court—Total civil outgoing data include adoption cases.

—District Court—Total civil incoming and outgoing data include most domestic relations and juvenile cases.

- Louisiana—District Court—Total civil incoming data include most domestic relations cases.
- Massachusetts—Probate and Family Court—Total civil outgoing data include paternity cases.
- Mississippi—Circuit Court—Total civil outgoing data include domestic relations cases.

-Chancery Court—Total civil outgoing data include domestic relations, criminal, and some juvenile cases.

-County Court—Total civil outgoing data include domestic relations and some civil cases.

- Montana—Justice of the Peace Court— Total civil incoming data include civil cases from City Court.
- New Hampshire—District Court— Total **civil** incoming and outgoing data include cases from the Family Division of Probate Court.
- North Carolina—Superior Court—Total civil incoming and outgoing data include adoption and mental health cases from District Court.
- Oregon—Circuit Court—Total civil incoming and outgoing data include criminal appeals cases.

South Dakota—Circuit Court—Total civil incoming and outgoing data include paternity cases.

Virginia—Circuit Court—Total civil incoming data include most domestic relations cases. Outgoing data include all domestic relations cases. C: The following courts' data are incomplete and overinclusive:

Colorado—County Court—Total civil outgoing data include civil protection/restraining order cases, but do not include data from Denver County and are less than 75% complete.

Maryland—Circuit Court—Total civil incoming and outgoing data include Orphan's Court cases, but do not include guardianship adult cases.

Nevada—Justice Court—Total civil outgoing data include civil protection/restraining order cases, but do not include complete data from six courts.

Pennsylvania—Court of Common Pleas—Total civil incoming and outgoing data include **paternity** cases, but do not include some civil appeal cases.

TABLE 9a: Reported Total State Trial Court Domestic Relations Caseload, 2003

		Support/custody:						
State/Court name:	Jurisdiction	(a) method of count code	(b) decree change counted as	Total domestic incoming cases and qualifying footnotes	Total domestic outgoing cases and qualifying footnotes	Outgoing cases/ incoming cases	Incoming cases per 100,000 total population	
ALABAMA								
Circuit District State Total	G L	6 6	NF NF	63,530 24,919 88,449	63,345 24,405 87,750	100 98 99	1,412 554 1,965	
ALASKA Superior District State Total	G L	6 6	R R	5,251 5,993 A 11,244 *	4,501 A 5,869 A 10,370 *	98	809 924 1,733	
ARIZONA Superior Justice of the Peace Municipal State Total	G L L	6 1 1	NF I I	107,188 23,950 26,510 157,648	108,911 22,489 24,510 155,910	102 94 92 99	1,921 429 475 2,825	
ARKANSAS Circuit	G	6	NF	53,854	52,307	97	1,976	
CALIFORNIA Superior	G	6	NC	451,080 A	358,939 A	80	1,271	
COLORADO District, Denver Juvenile, Denver Probate County State Total	G L	3 1	R I	43,796 10,778 54,574	32,282 A NA		962 237 1,199	
CONNECTICUT Superior Probate State Total	G L	5** 4	NC R	30,743 A 8,627 39,370 *	30,494 A NA	99	883 248 1,130	
DELAWARE Family	L	3**	R	38,449 B	38,134 B	99	4,703	
DISTRICT OF COLUMBIA Superior	G	6**	R	14,087	16,400	116	2,500	
FLORIDA† Circuit	G	4	R	479,361	267,368	56	2,817	
GEORGIA Superior	G	3	NF	146,325	NA		1,709	
HAWAII Circuit	G	6	R	14,397	14,113	98	1,145	
IDAHO District Magistrates Division State Total	G L	6** 6**	R R	232 16,921 17,153	239 18,018 18,257	103 106 106	17 1,238 1,255	
ILLINOIS Circuit	G	6**	R	165,246	162,733	98	1,306	

TABLE 9a: Reported Total State Trial Court Domestic Relations Caseload, 2003 (continued)

		Support/	custody:				
State/Court name:	Jurisdiction	(a) method of count code	(b) decree change counted as	Total domestic incoming cases and qualifying footnotes	Total domestic outgoing cases and qualifying footnotes	Outgoing cases/ incoming cases	Incoming cases per 100,000 total population
INDIANA							
Superior and Circuit	G	6**	R	87,278 A	83,440 A	96	1,409
Probate	G	1	I	953	650	68	15
County State Total	L	1	I	470 88,701 *	466 84,556 *	99 95	8 1,432
IOWA							
District	G	6	NF	53,763	NA		1,826
KANSAS							
District	G	6**	NC	37,385	37,901	101	1,373
KENTUCKY							
Circuit	G	6	R	48,967 B	48,053 B	98	1,189
District	L	1	I	16,547	16,616	100	402
State Total				65,514 *	64,669 *	99	1,591
LOUISIANA							
District	G	6	NF	17,417 A	NA		387
Family and Juvenile	G	4***	NF	6,917	6,831	99	154
City and Parish State Total	L	1	I	46 24,380 *	54	117	1 542
MAINE							
District	G	5	NC	15,649	NA		1,198
Probate State Total	L	1	I	NA	NA		
MARYLAND							
Circuit	G	6**	NF	94,762 B	86,110 B	91	1,720
MASSACHUSETTS							
District Court	L	1	I	33,233	30,607	92	517
Boston Municipal Court	L	1	Ι	146	145	99	2
Juvenile Court	L	1	l	555	NA		9
Probate & Family Court State Total	L	5**	R	94,418 128,352	50,616 A		1,468 1,995
				128,352			1,995
MICHIGAN							
Circuit	G	6**	NC	121,811	122,721	101	1,208
MINNESOTA							
District	G	6	NF	36,353	35,969	99	719
MISSISSIPPI							
Circuit	G	5	NF	3	NA		0
Chancery	L	5	NF	44,057	NA		1,529
County State Total	L	4	NF	1,268 45,328	NA		44 1,573
MISSOURI Circuit	G	6**	NF	109,732	118,860	108	1,924
Circuit	0	U	INI	107,132	110,000	100	1,724

(continued on next page)

-

TABLE 9a: Reported Total State Trial Court Domestic Relations Caseload, 2003 (continued)

		Support/	custody:				
State/Court name:	Jurisdiction	(a) method of count code	(b) decree change counted as	Total domestic incoming cases and qualifying footnotes	Total domestic outgoing cases and qualifying footnotes	Outgoing cases/ incoming cases	Incoming cases per 100,000 total population
MONTANA							
District	G	3	R	8,834	8,516	96	963
City Justice of the Peace	L	1 1	1	NA NA	NA NA		
Municipal State Total	Ĺ	1	i	NA	NA		
NEBRASKA							
District	G	5	R	23,748	NA		1,365
County State Total	L	1	I	949 24,697	NA		55 1,420
NEVADA							
District	G	2	R	48,141	51,426 B		2,148
Justice State Total	L	1	I	1,908 50,049	NA		85 2,233
NEW HAMPSHIRE	0	F	D	20 520	20.001	00	1 504
Superior District	G L	5 5	R R	20,528 9,738 B	20,221 9,458 B	99 97	1,594 756
Probate	L	1	I I	512 A	479 A	94	40
State Total	L	·	·	30,778 *	30,158 *	98	2,390
NEW JERSEY	C	/ **	D	20F 100 A	22/ 000 4	100	2 (0 (
Superior	G	6**	R	225,129 A	226,098 A	100	2,606
NEW MEXICO District	G	6	R	37,657	36,868	98	2,009
NEW YORK							
Supreme and County	G	1	I	65,842	67,177	102	343
Family	Ĺ	4	R	559,855 B	553,952 B	99	2,917
Surrogates' State Total	L	1	I	3,791 629,488 *	6,059 627,188 *	160 100	20 3,280
NORTH CAROLINA			_				
District	L	6**	R	125,318 A	123,034 A	98	1,491
NORTH DAKOTA District	G	6**	NF	17,322	17,096	99	2,733
				,	,		_,
OHIO Court of Common Pleas	G	6**	R	238,767	238,668	100	2,088
OKLAHOMA†	0	,	D		(2.225	00	1.010
District	G	6	R	63,859	63,325	99	1,819
OREGON Circuit	G	6**	R	49,986	51,413	103	1,404
PENNSYLVANIA Court of Common Pleas†	G	4	NF	364,773 A	154,542 A	42	2,950
	-	•					,
PUERTO RICO Court of First Instance	G	6	NF	33,815	37,769	112	872
RHODE ISLAND		,	_	44.4.4.	<i>,</i>		
Family	L	6	R	11,943 A	6,646 A	56	1,110
						(continu	ued on next page)

TABLE 9a: Reported Total State Trial Court Domestic Relations Caseload, 2003 (continued)

		Support/	custody:				
State/Court name:	Jurisdiction	(a) method of count code	(b) decree change counted as	Total domestic incoming cases and qualifying footnotes	Total domestic outgoing cases and qualifying footnotes	Outgoing cases/ incoming cases	Incoming cases per 100,000 total population
SOUTH CAROLINA Family	L	6**	NF	60,408 B	60,631 B	100	1,457
SOUTH DAKOTA Circuit	G	4	NC	13,137 A	13,020 A	99	1,719
TENNESSEE Circuit, Criminal, and Chancery General Sessions Juvenile State Total	G L L	6** 6** 4	R R R	65,769 NA 32,026 A	62,273 NA 44,878 A	95 140	1,126 548
TEXAS District County-level State Total	G L	6** 6**	R R	350,648 C 24,692 C 375,340 *	337,268 C 24,820 C 362,088 *	96 101 96	1,585 112 1,697
UTAH District	G	3	R	23,084	22,294	97	982
VERMONT Family Probate State Total	G L	4*** 1	NC I	20,358 727 21,085	21,139 B 750 21,889 *	103	3,288 117 3,406
VIRGINIA Circuit District State Total	G L	3 4	R R	33,404 A 332,311 365,715 *	NA 361,066	109	452 4,499 4,951
WASHINGTON Superior District Municipal State Total	G L L	6 1 1	R I I	64,587 11,853 212 A 76,652 *	60,986 10,763 77 A 71,826 *	94 91 36 94	1,053 193 3 1,250
WEST VIRGINIA Circuit Magistrate Family State Total	G L L	5 1 5	R I R	1,166 16,149 35,408 52,723	1,162 16,149 33,308 50,619	100 100 94 96	64 892 1,956 2,912
WISCONSIN Circuit	G	6**	NF	67,314	67,977	101	1,230
WYOMING District	G	5	R	6,396	5,953	93	1,276

NOTE: All state trial courts with domestic relations jurisdiction are listed in the table regardless of whether caseload data are available. Blank spaces in the table indicate that a particular calculation, such as the total state caseload, is not appropriate. State total "incoming cases per 100,000 population" may not equal the sum of the rates for the individual courts due to rounding.

NA = Data are not available

JURISDICTION CODES:

G = General Jurisdiction

L = Limited Jurisdiction

SUPPORT/CUSTODY CODES:

- (a) Method of count codes:
- 1 = The court does not have jurisdiction over support/custody cases
- 2 = Support/custody caseload data are not available
- 3 = Only contested support/custody cases and all UIFSA cases (where the court has jurisdiction) are counted separately from marriage dissolution cases
- 4 = Both contested and uncontested support/custody cases and UIFSA cases (where the court has jurisdiction) are counted separately from marriage dissolution cases
- 5 = Support/custody cases are counted as a proceeding of the marriage dissolution and, thus, a marriage dissolution that involves support/ custody matters is counted as one case
- 6 = Support/custody cases are counted as a proceeding of the marriage dissolution, but UIFSA cases are counted separately
- ** Nondissolution support/custody cases are also counted separately.
- *** The court has only UIFSA jurisdiction.
- (b) Decree change counted as:
- NC = Not counted/collected
- NF = Counted as a new filing
- R = Counted as a reopened case
- I = Inapplicable

QUALIFYING FOOTNOTES:

The absence of a qualifying footnote indicates that data are complete.

† Florida courts do not include reopened dispositions within their count of outgoing cases; thus, outgoing cases are underreported, and the calculation of outgoing cases/incoming cases reflects a misleadingly low clearance rate. Data for all Oklahoma Courts are for 1997. Data for Pennsylvania Court of Common Pleas are preliminary 2003 data.

* See the qualifying footnote for each court within the state. Each footnote has an effect on the state's total.

- A: The following courts' data are incomplete:
 - Alaska—Superior Court—Total **domestic relations** outgoing data do not include **adoption** cases.
 - —District Court—Total **domestic relations** incoming and outgoing data do not include most **domestic relations** cases.
 - California—Superior Court—Total **domestic relations** incoming and outgoing data do not include partial year data from several courts.
 - Colorado—District, Denver Juvenile, Denver Probate—Total **domestic** relations outgoing data include do not include paternity, some support, some visitation, and adoption cases.
 - Connecticut—Superior Court—Total **domestic relations** incoming and outgoing data do not include some **support** cases.
 - Indiana—Superior and Circuit Courts—Total **domestic relations** incoming and outgoing data include do not include **custody**, some **support**, and **visitation** cases.
 - Louisiana—District Court—Total **domestic relations** incoming data do not include do not include **marriage dissolution**, **visitation**, **civil protection/restraining order**, and **other domestic relations** cases and are less than 75% complete.

- Massachusetts—Probate and Family Court—Total **domestic relations** outgoing data do not include some **paternity** cases.
- New Hampshire—Probate Court—Total **domestic relations** incoming and outgoing data do not include cases from the Family Division.
- New Jersey—Superior Court—Total **domestic relations** incoming and outgoing data do not include **civil protection/restraining order** cases.
- North Carolina—District Court—Total **domestic relations** incoming and outgoing data do not include **adoption** cases.
- Pennsylvania—Court of Common Pleas—Total **domestic relations** incoming and outgoing data do not include **paternity** cases.
- Rhode Island—Family Court—Total **domestic relations** incoming and outgoing data do not include do not include **paternity** cases. Outgoing data also do not include **support**, and **adoption** cases and are less than 75% complete.
- South Dakota—Circuit Court—Total **domestic relations** incoming and outgoing data do not include **paternity** cases.
- Tennessee—Juvenile Court—Total **domestic relations** incoming and outgoing data do not include some **domestic relations** cases.
- Virginia—Circuit Court—Total **domestic relations** incoming data do not include do not include most **domestic relations** cases and are less than 75% complete.
- Washington—Municipal Court—Total **domestic relations** incoming and outgoing data do not include complete data from some courts.
- B: The following courts' data are overinclusive:
 - Delaware—Family Court—Total **domestic relations** incoming and outgoing data include most **juvenile dependency** and all **juvenile status offense/petition** cases.
 - Kentucky—Circuit Court—Total domestic relations incoming and outgoing data include termination of parental rights cases.
 - Maryland—Circuit Court—Total **domestic relations** incoming and outgoing data include **guardianship** cases.
 - Nevada—District Court—Total domestic relations outgoing data include guardianship, mental health, and termination of parental rights cases.
 - New Hampshire—District Court—Total **domestic relations** incoming and outgoing data include cases from the Family Division of Probate Court.
 - New York—Family Court—Total **domestic relations** incoming and outgoing data include **mental health** cases.
 - South Carolina—Family Court—Total **domestic relations** incoming and outgoing data include **juvenile dependency** cases.
 - Vermont—Family Court—Total **domestic relations** outgoing data include **elder abuse** cases.
- C: The following courts' data are incomplete and overinclusive:
 - Texas—District Court—Total **domestic relations** incoming and outgoing data include **juvenile dependency** cases, but do not include data from 67 reports.
 - -County-level Court—Total **domestic relations** incoming and outgoing data include **juvenile dependency** cases, but do not include data from 57 reports.

TABLE 10: Reported Total State Trial Court Criminal Caseload, 2003

State/Court name:	Jurisdiction	Unit of count	Point of filing	Total criminal incoming cases and qualifying footnotes	Total criminal outgoing cases and qualifying footnotes	Outgoing/ cases/ incoming cases	Incoming cases per 100,000 adult population
ALABAMA							
Circuit	G	В	А	73,896	69,975	95	2,198
District	L	В	В	179,476 A	175,769 A	98	5,338
Municipal† State Total	L	В	В	123,090 C 376,462 *	106,650 C 352,394 *	87 94	3,661 11,197
ALASKA							
Superior	G	В	А	4,056 A	3,690 A	91	898
District	L	В	В	34,847 C	34,362 C	99	7,717
State Total				38,903 *	38,052 *	98	8,615
ARIZONA							
Superior	G	D	A	53,198	45,647	86	1,299
Justice of the Peace Municipal	L	Z Z	B B	229,352 392,044	198,688 387,630	87 99	5,599 9,571
State Total	L	L	D	674,594	631,965	99	16,468
ARKANSAS							
Circuit	G	D	А	79,725	73,735	92	3,921
City	L	A	В	26,117	15,279	59	1,284
District	L	А	В	413,042	315,828	76	20,313
State Total				518,884	404,842	78	25,518
CALIFORNIA							
Superior	G	В	А	1,404,825 A	1,187,438 A	85	5,446
COLORADO							
District, Denver Juvenile, Denver Probate	G	D	В	41,257 A	39,725 A	96	1,219
County State Total	L	D	В	142,159 183,416 *	72,932 A 112,657 *	61	4,199 5,417
				103,410	112,057	01	0,417
CONNECTICUT	0	D		112 752 0	117.0// 0	104	4 007
Superior	G	В	A	113,753 C	117,866 C	104	4,337
DELAWARE							
Superior	G	В	A	8,697	9,131	105	1,415
Alderman's Court of Common Pleas	L	A B	B B	3,542 B 82,719	3,605 B 81,257	102 98	576 13,456
Family	L I	B	B	5.594	5,644	101	910
Justice of the Peace	L	B	В	43,678 A	41,469 A	95	7,105
State Total				144,230 *	141,106 *	98	23,461
DISTRICT OF COLUMBIA							
Superior	G	В	G	33,316 A	33,262 A	100	7,401
FLORIDA†							
Circuit	G	E	А	303,385	181,713 A		2,309
County	L	В	В	922,660	766,988	83	7,022
State Total				1,226,045	948,701 *		9,332
GEORGIA	2	~		140.007 5			0.000
Superior County Recorder's	G L	G B	A B	143,337 B NA	NA NA		2,290
Magistrate	L	B	B	NA 282,082	NA		4,507
Magistrate	L	B	B	202,002 NA	NA		т, 507
Municipal and City of Atlanta	L	В	В	NA	NA		
Probate	L	В	В	12,287 A	NA		196
State State Total	L	G	А	31,862 A	97,018 A	304	509
State Total							

State/Court name:	Jurisdiction	Unit of count	Point of filing	Total criminal incoming cases and qualifying footnotes	Total criminal outgoing cases and qualifying footnotes	Outgoing cases/ incoming cases	Incoming cases per 100,000 adult population
HAWAII Circuit District State Total	G L	B A	B F	9,489 54,790 A 64,279 *	8,890 52,936 A 61,826 *	94 97 96	998 5,763 6,761
IDAHO District Magistrates Division State Total	G L	J J	F F	12,347 132,378 144,725	14,718 151,749 166,467	119 115 115	1,264 13,550 14,814
ILLINOIS Circuit	G	G	A	538,344	556,093	103	5,757
INDIANA Superior and Circuit City and Town County State Total	G L L	B B B	A F F	229,598 48,378 4,066 282,042	243,724 44,335 4,659 292,718	106 92 115 104	5,001 1,054 89 6,143
IOWA District	G	В	А	81,097 A	NA		3,678
KANSAS District Municipal State Total	G L	B B	C C	48,506 A 14,543 A 63,049 *	44,676 A 14,333 A 59,009 *	92 99 94	2,423 727 3,150
KENTUCKY Circuit District State Total	G L	B B	A B	27,197 224,311 B 251,508 *	26,512 223,025 B 249,537 *	97 99 99	876 7,225 8,101
LOUISIANA District Family and Juvenile City and Parish State Total	G G L	Z B B	A F F	163,342 2,152 239,915 405,409	NA 2,844 200,496	132 84	4,997 66 7,339 12,402
MAINE Superior District State Total	G	B B	A F	12,293 B 59,657 71,950 *	NA NA		1,232 5,980 7,212
MARYLAND Circuit District State Total	G L	B B	A G	76,408 280,906 A 357,314 *	71,393 291,866 A 363,259 *	93 104 102	1,864 6,854 8,718
MASSACHUSETTS Superior Court District Court Boston Municipal Court Housing Court Juvenile Court State Total	G L L L	B B B B	A B B B	5,613 573,427 B 12,810 B 6,852 583 599,285 *	4,789 234,256 C 9,981 B NA NA	85 78	114 11,667 261 139 12 12,193

State/Court name:	Jurisdiction	Unit of count	Point of filing	Total criminal incoming cases and qualifying footnotes	Total criminal outgoing cases and qualifying footnotes	Outgoing cases/ incoming cases	Incoming cases per 100,000 adult population
MICHIGAN							
Circuit	G	В	А	66,703	67,208	101	895
District	L	В	В	1,159,269	1,023,633	88	15,563
Municipal	L	В	В	14,440	11,405	79	194
State Total				1,240,412	1,102,246	89	16,652
MINNESOTA							
District	G	В	С	335,701 B	325,948 B	97	8,991
MISSISSIPPI							
Circuit	G	В	А	NA	NA		
County	L	В	A	NA	NA		
Justice Municipal	L	B B	A A	NA NA	NA NA		
State Total	L	D	A	NA	NA NA		
MISSOURI							
Circuit	G	G	А	228,770	221,122	97	5,383
MONTANA							
District	G	G	А	8,036	6,266	78	1,175
City	L	В	В	28,853 A	NA		4,221
Justice of the Peace	L	B B	B B	48,215 B 14,299	NA NA		7,053 2,092
Municipal State Total	L	D	D	14,299 99,403 *	NA		2,092 14,541
NEBRASKA District	G	В	А	9,913 B	NA		773
County	L	B	F	137,515 C	NA		10,728
State Total	L	D		147,428 *			11,501
NEVADA							
District	G	В	А	12,001	19,059	159	720
Justice	L	В	В	76,078 C	22,685 A		4,563
Municipal	L	В	В	73,605 A	73,904 A	100	4,414
State Total				161,684 *	115,648 *	72	9,697
NEW HAMPSHIRE							
Superior	G	В	A	23,727	21,765	92	2,457
District State Total	L	В	В	61,995 85,722	60,541 82,306	98 96	6,419 8,876
				05,722	02,300	70	0,070
NEW JERSEY		-					
Superior	G	B A	A B	125,879 B	129,581 B	103	1,938
Municipal State Total	L	А	D	626,434 752,313 *	595,449 725,030 *	95 96	9,643 11,581
NEW MEXICO District	G	В	В	21,719	20,249	93	1,609
Magistrate	L	B	B	46,664	43,921	93 94	3,457
Municipal	L	B	B	40,004 NA	NA	7.7	0,107
Metropolitan Ct. of Bernalillo County	L	В	В	25,920	23,007	89	1,920
State Total							

State/Court name:	Jurisdiction	Unit of count	Point of filing	Total criminal incoming cases and qualifying footnotes	Total criminal outgoing cases and qualifying footnotes	Outgoing cases/ incoming cases	Incoming cases per 100,000 adult population
NEW YORK Supreme and County Criminal Court of the City of New York District and City Town and Village Justice State Total	G L L L	E E E	A D D D	54,549 321,959 292,054 B 345,142 1,013,704 *	55,882 317,306 279,010 B 345,142 997,340 *	102 99 96 100 98	377 2,228 2,021 2,389 7,015
NORTH CAROLINA Superior District State Total	G L	E E	A E	141,149 1,472,029 B 1,613,178 *	137,604 1,458,996 B 1,596,600 *	97 99 99	2,221 23,160 25,381
NORTH DAKOTA District Municipal State Total	G L	B B	A A	40,192 22,121 A 62,313 *	39,342 22,121 A 61,463 *	98 100 99	8,455 4,653 13,108
OHIO Court of Common Pleas County Mayor's Municipal State Total	G L L L	B B B B	C E E	91,459 51,741 B NA 608,537 B	89,150 51,369 B NA 606,868 B	97 99 100	1,072 606 7,133
OKLAHOMA† District	G	J	A	95,935	81,632	85	3,687
OREGON Circuit Justice Municipal State Total	G L L	B B A	B B B	105,563 A NA NA	106,198 A NA NA	101	3,938
PENNSYLVANIA Court of Common Pleas† District Justice Philadelphia Municipal Pittsburgh City Magistrates State Total	G L L L	B B B B	A B B B	170,197 A 297,771 76,441 B 11,966 556,375 *	172,266 A 295,074 78,478 B NA	101 99 103	1,806 3,160 811 127 5,905
PUERTO RICO Court of First Instance	G	A	В	90,995	92,174	101	3,290
RHODE ISLAND Superior District State Total	G L	D A	A B	6,583 37,572 44,155	6,237 35,883 A 42,120 *	95	801 4,570 5,370
SOUTH CAROLINA Circuit Magistrate† Municipal† State Total	G L L	B B B	G E E	107,950 245,734 A 70,361 A 424,045 *	112,267 253,120 A NA	104 103	3,480 7,922 2,268 13,670
SOUTH DAKOTA† Circuit Magistrate State Total	G L	B B	B B	26,384 NA	21,991 A NA		4,716

TABLE 10: Reported Total State Trial Court Criminal Caseload, 2003 (continued)

State/Court name:	Jurisdiction	Unit of count	Point of filing	Total criminal incoming cases and qualifying footnotes	Total criminal outgoing cases and qualifying footnotes	Outgoing cases/ incoming cases	Incoming cases per 100,000 adult population
TENNESSEE Circuit, Criminal, and Chancery General Sessions Municipal State Total	G L L	A M M	A M M	119,773 A NA NA	116,954 A NA NA	98	2,719
TEXAS District County-level Justice of the Peace Municipal State Total	G L L L	B B A A	A F B B	263,419 A 494,572 A 655,210 A 1,208,677 A 2,621,878 *	252,054 A 496,674 A 530,142 A 813,040 A 2,091,910 *	96 100 81 67 80	1,659 3,114 4,126 7,611 16,509
UTAH District Justice State Total	G L	J B	A B	43,306 84,423 127,729	48,771 79,393 128,164	113 94 100	2,716 5,295 8,012
VERMONT District Superior State Total	G G	D B	C A	19,566 0 19,566	19,440 0 19,440	99 99	4,169 4,169
VIRGINIA Circuit District State Total	G L	A A	A E	170,299 B 815,666 985,965 *	165,301 B 2,251,466 B 2,416,767 *	97	3,058 14,646 17,704
WASHINGTON Superior District Municipal State Total	G L L	B C C	A B B	45,377 178,334 134,543 A 358,254 *	42,512 194,720 137,192 A 374,424 *	94 109 102 105	996 3,915 2,953 7,864
WEST VIRGINIA Circuit Magistrate Municipal State Total	G L L	D A A	A B B	8,077 137,347 NA	7,518 128,244 NA	93 93	574 9,764
WISCONSIN Circuit Municipal State Total	G L	J A	C B	248,960 NA	249,042 10,728 A 259,770 *	100	6,107
WYOMING District Circuit Municipal State Total	G L L	J J A	A A B	2,157 29,148 A NA	2,186 118,825 C NA	101	582 7,869

TABLE 10: Reported Total State Trial Court Criminal Caseload, 2003 (continued)

- **NOTE:** All state trial courts with criminal jurisdiction are listed in the table regardless of whether caseload data are available. Blank spaces in the table indicate that a particular calculation, such as the total state caseload, is not appropriate. State total "incoming cases per 100,000 population" may not equal the sum of the rates for the individual courts due to rounding.
- NA = Data are not available.

JURISDICTION CODES:

- G = General Jurisdiction
- L = Limited Jurisdiction

UNIT OF COUNT CODES:

- M = Missing data
- I = Data element is inapplicable
- A = Single defendant—single charge
- B = Single defendant—single incident (unlimited number of charges)
- C = Single defendant—single incident (limited number of charges)
- D = Single defendant-more than one incident
- E = Single defendant-content varies with prosecutor
- F = One/more defendants—single charge
- G = One/more defendants-single incident (unlimited number of charges)
- H = One/more defendants-single incident (limited number of charges)
- J = One/more defendants-more than one incident
- K = One/more defendants-content varies with prosecutor
- L = Inconsistent during reporting year
- Z = Both the defendant and charge components vary within the state

POINT OF FILING CODES:

- M = Missing data
- I = Data element is inapplicable
- A = At the filing of the information/indictment
- B = At the filing of the complaint
- C = When defendant enters plea/initial appearance
- D = When docketed
- E = At issuance of warrant
- F = At filing of information/complaint
- G = Varies

QUALIFYING FOOTNOTES:

The absence of a qualifying footnote indicates that data are complete.

† Florida courts do not include reopened dispositions within their count of outgoing cases; thus, outgoing cases are underreported, and the calculation of outgoing cases/incoming cases reflects a misleadingly low clearance rate. Data for Oklahoma courts are for 1997. Data for Pennsylvania Court of Common Pleas are preliminary 2003 data. Data for South Carolina Magistrate Court and South Carolina Municipal Court are for 2000. Data for South Dakota Circuit Court includes data from the Magistrate Court.

- * See the qualifying footnote for each court within the state. Each footnote has an effect on the state's total.
- A: The following courts' data are incomplete:
 - Alabama—District Court—Total criminal incoming and outgoing data do not include motor vehicle cases.
 - Alaska—Superior Court—Total criminal incoming and outgoing data do not include criminal appeals cases.
 - California—Superior Court—Total **criminal** incoming and outgoing data do not include partial year data from several courts.
 - Colorado—District, Denver Juvenile, and Denver Probate Courts—Total criminal incoming and outgoing data do not include criminal appeals cases.
 - -County Court—Total **criminal** outgoing data do not include **felony**, **DWI/DUI**, data from Denver County, and are less than 75% complete.
 - Delaware—Justice of the Peace Court—Total criminal incoming and outgoing data do not include misdemeanor DWI/DUI cases.
 - District of Columbia—Superior Court—Total criminal incoming and outgoing data do not include misdemeanor motor vehicle cases.
 - Florida—Circuit Court—Total criminal outgoing data do not include criminal appeals cases.
 - Georgia—Probate Court—Total criminal incoming data do not include do not include misdemeanor motor vehicle cases.

—State Court—Total criminal incoming and outgoing data do not include felony, some misdemeanor DWI/DUI, criminal appeals, other criminal, and data from one court.

- Hawaii—District Court—Total **criminal** incoming and outgoing data do not include some **motor vehicle** cases.
- Iowa—District Court—Total criminal incoming data do not include some misdemeanor cases.
- Kansas—District—Total criminal incoming data do not include some misdemeanor motor vehicle - other cases. Outgoing data do not include any misdemeanor motor vehicle - other cases.
- —Municipal—Total criminal incoming and outgoing data do not include some motor vehicle - other cases and partial year data from four courts. Outgoing data also do not include reckless driving and any motor vehicle - other cases.
- Maryland—District—Total criminal incoming and outgoing data do not include reckless driving and motor vehicle - other cases.
- Montana—City Court—Total criminal incoming data do not include some criminal cases.
- Nevada—Justice Court—Total criminal outgoing data do not include complete data from six courts.
 - --Municipal Court---Total **criminal** incoming and outgoing data do not include one court.
- North Dakota—Municipal Court—Total **criminal** incoming and outgoing data only represent the 12 municipalities with the highest case volume and are less than 75% complete.
- Oregon—Circuit Court—Total criminal incoming and outgoing data do not include criminal appeals cases.
- Pennsylvania—Court of Common Pleas—Total **criminal** incoming and outgoing data do not include some **criminal appeals** cases and partial data from one county.
- Rhode Island—District Court—Total criminal outgoing data do not include domestic violence cases.

- South Carolina—Magistrate Court—Total criminal incoming and outgoing data do not include felony cases.
- —Municipal Court—Total criminal incoming and outgoing data do not include felony cases.
- South Dakota—Circuit Court—Total **criminal** outgoing data do not include cases disposed of by bench trial.
- Tennessee—Circuit, Criminal, and Chancery Courts—Total criminal incoming and outgoing data do not include data from one county.
- Texas—District Court—Total **criminal** incoming and outgoing data do not include data from 67 reports.
 - -County-level Court—Total **criminal** incoming and outgoing data do not include data from 57 reports.
 - —Justice of the Peace Court—Total **criminal** incoming and outgoing data do not include data from 680 reports.
 - —Municipal Court—Total **criminal** incoming and outgoing data do not include data from 785 reports.
- Washington—Municipal Court—Total criminal incoming and outgoing data do not include complete data from some courts.
- Wisconsin—Municipal Court—Total **criminal** outgoing data do not include partial year data from 34 counties.
- Wyoming—Circuit Court—Total **criminal** incoming data do not include data from one county and partial year data from seven other counties.
- B: The following courts' data are overinclusive:
 - Delaware—Alderman's Court—Total criminal incoming and outgoing data include ordinance violation cases.
 - Georgia—Superior Court—Total criminal incoming data include noncriminal traffic violation, ordinance violation, and other violation cases.
 - Kentucky—District Court—Total criminal incoming and outgoing data include ordinance violation cases.
 - Maine—Superior Court—Total criminal incoming data include ordinance violation cases.
 - Massachusetts—District Court—Total criminal incoming data include ordinance violation and other violation cases.

-Boston Municipal Court—Total criminal incoming and outgoing data include ordinance violation and other violation cases.

- Minnesota—District Court—Total criminal incoming and outgoing data include ordinance violation cases.
- Montana—Justice of the Peace Court—Total criminal incoming data include criminal cases from City Court.
- Nebraska—District Court—Total criminal incoming data include civil appeal cases.
- New Jersey—Superior Court—Total criminal incoming and outgoing data include civil protection/restraining order cases.
- New York—District and City Courts—Total criminal incoming and outgoing data include ordinance violation cases.
- North Carolina—District Court—Total criminal incoming and outgoing data include some ordinance violation cases.
- Ohio—County Court—Total criminal incoming and outgoing data include ordinance violation cases.
 - ---Municipal Court---Total criminal incoming and outgoing data include ordinance violation cases.

- Pennsylvania—Philadelphia Municipal Court—Total criminal incoming and outgoing data include ordinance violation cases.
- Virginia—Circuit Court—Total criminal incoming and outgoing data include ordinance violation cases.
- District Court—Total criminal outgoing data include most traffic cases.
- C: The following courts' data are incomplete and overinclusive:
 - Alabama—Municipal Court—Total **criminal** incoming and outgoing data include **ordinance violation** cases, but do not include data from 106 courts and are less than 75% complete.
 - Alaska—District Court—Total criminal incoming and outgoing data include some juvenile, some non-criminal traffic violation, and ordinance violation cases, but do not include felony cases.
 - Connecticut—Superior Court—Total criminal incoming and outgoing data include ordinance violation cases, but do not include DWI/ DUI cases.
 - Massachusetts—District Court—Total criminal outgoing data include ordinance violation and other violation cases, but do not include some motor vehicle cases.
 - Nebraska—County Court—Total criminal incoming data include some ordinance violation cases, but do not include some misdemeanor motor vehicle cases.
 - Nevada—Justice Court—Total **criminal** incoming data include **misdemeanor** data from one Municipal Court, but do not include data from one Justice Court.
 - Wyoming—Circuit Court—Total criminal outgoing data include noncriminal traffic violation cases, but do not include criminal appeals, data from one county, and partial year data from seven other counties.

TABLE 11: Reported Total State Trial Court Traffic/Other Violation Caseload, 2003

State/Court name:	Jurisdiction	Parking	Total traffic incoming cases and qualifying footnotes	Total traffic outgoing cases and qualifying footnotes	Outgoing cases/ incoming cases	Incoming cases per 100,000 total population
ALABAMA District Municipal	L	3 1	306,528 B 439,041 A	303,957 B 360,475 A	99 82	6,811 9,755
State Total	L	·	745,569 *	664,432 *	89	16,565
ALASKA District	L	3	65,038 A	65,034 A	100	10,024
	L	5	03,030 A	03,034 A	100	10,024
ARIZONA Justice of the Peace	L	3	436,503	429,455	98	7,821
Municipal	L	3	1,066,819	1,066,677	100	19,116
State Total			1,503,322	1,496,132	100	26,937
ARKANSAS						
City	L	3	62,295	45,803	74	2,285
District State Total	L	3	594,005 656,300	421,813 467,616	71 71	21,793 24,078
Sidle Toldi			030,300	407,010	71	24,070
CALIFORNIA	0	,	4 004 075 4		00	10.077
Superior	G	6	4,924,075 A	4,543,508 A	92	13,877
COLORADO						
County	L	3 1	383,148	218,152 A		8,420
Municipal State Total	L	I	NA	NA		
CONNECTICUT						
Superior	G	6	197,157 C	200,453 C	102	5,660
DELAWARE						
Alderman's	L	4	19,567 A	20,125 A	103	2,394
Family	L	2	843	758	90	103
Justice of the Peace State Total	L	2	171,437 B 191,847 *	178,398 B 199,281 *	104 104	20,971 23,468
DISTRICT OF COLUMBIA Superior	G	6	11,860 B	11,440 B	96	2,105
	0	0	11,000 D	11,110 B	70	2,100
FLORIDA	L	5	1,330,945	1,254,666	94	7,820
County	L	5	1,330,745	1,234,000	74	7,020
GEORGIA						
Superior County Recorder's	G L	2 1	NA NA	NA NA		
Juvenile	L	1	13,924 A	13,087 A	94	163
Magistrate	L	2	72,426	NA	71	846
Municipal	L	1	249,495 C	NA		2,915
Municipal and City of Atlanta	L	1	NA	NA		
Probate	L	2	195,339 B	NA	01	2,282
State State Total	L	2	518,540 C	419,730 C	81	6,057
HAWAII Circuit	G	2	1,017	952	94	81
District	L	4	425,700 B	418,607 B	98	33,850
State Total			426,717 *	419,559 *	98	33,931

State/Court name:	Jurisdiction	Parking	Total traffic incoming cases and qualifying footnotes	Total traffic outgoing cases and qualifying footnotes	Outgoing cases/ incoming cases	Incoming cases per 100,000 total population
IDAHO District Magistrates Division State Total	G L	2 3	42 221,848 A 221,890 *	53 248,238 A 248,291 *	126 112 112	3 16,237 16,240
ILLINOIS Circuit	G	2	2,935,056	3,028,214	103	23,196
INDIANA Superior and Circuit City and Town County State Total	G L L	3 3 4	560,326 262,036 15,044 837,406	574,820 271,893 17,964 864,677	103 104 119 103	9,044 4,229 243 13,516
IOWA District	G	3	763,335 B	NA		25,928
KANSAS District Municipal State Total	G L	4 1	200,653 B 498,189 C 698,842 *	204,869 B 481,734 C 686,603 *	102 97 98	7,367 18,292 25,660
KENTUCKY Circuit District State Total	G L	2 3	4 351,483 A 351,487 *	4 348,390 A 348,394 *	100 99 99	0 8,536 8,536
LOUISIANA District Family and Juvenile City and Parish Justice of the Peace Mayor's State Total	G G L L L	3 2 3 1 1	390,973 4,096 713,771 NA NA	NA 2,218 699,055 NA NA	54 98	8,695 91 15,875
MAINE Superior District State Total	G G	2 4	NA 149,657 B	NA NA		11,462
MARYLAND District	L	3	1,202,279 B	1,141,724 B	95	21,824
MASSACHUSETTS District Court Boston Municipal Court Juvenile Court State Total	L L L	2 2 2	251,356 A 5,785 A 492 257,633 *	205,395 A 4,803 A NA	82 83	3,907 90 8 4,005
MICHIGAN Circuit District Municipal State Total	G L L	2 4 4	17,818 2,198,208 60,437 2,276,463	16,096 2,200,062 57,795 2,273,953	90 100 96 100	177 21,808 600 22,584
MINNESOTA District	G	4	1,490,130 A	1,385,707 A	93	29,453

State/Court name:	Jurisdiction	Parking	Total traffic incoming cases and qualifying footnotes	Total traffic outgoing cases and qualifying footnotes	Outgoing cases/ incoming cases	Incoming cases per 100,000 total population
MISSISSIPPI Municipal	L	1	NA	NA		
MISSOURI Circuit Municipal State Total	G L	2 1	278,294 NA	273,370 NA	98	4,879
MONTANA City Justice of the Peace Municipal State Total	L L L	3 3 3	28,991 C 91,990 B 61,492 B 182,473 *	NA NA NA		3,159 10,025 6,701 19,885
NEBRASKA County	L	1	182,536 C	NA		10,495
NEVADA District Justice Municipal State Total	G L L	2 3 3	5,997 A 416,505 A 240,554 A 663,056 *	3,154 A 353,548 A 227,289 A 583,991 *	53 85 94 88	268 18,584 10,733 29,585
NEW HAMPSHIRE District	L	4	74,054	72,250	98	5,751
NEW JERSEY Municipal	L	4	5,640,755	5,717,065	101	65,299
NEW MEXICO Magistrate Metropolitan Court of Bernalillo County Municipal State Total	L L L	3 3 3	107,326 76,923 NA	102,104 82,425 NA	95 107	5,725 4,103
NEW YORK Criminal Court of the City of New York District and City Town and Village Justice State Total	L L L	2 4 4	534,866 A 622,798 A 1,925,756 3,083,420 *	376,794 A 643,180 A 1,925,756 2,945,730 *	70 103 100 96	2,787 3,245 10,035 16,068
NORTH CAROLINA District	L	6	722,550 A	724,930 A	100	8,594
NORTH DAKOTA District Municipal State Total	G L	4 1	90,640 48,423 A 139,063 *	89,312 A 48,423 A 137,735 *	100	14,300 7,640 21,940
OHIO Court of Common Pleas County Mayor's Municipal State Total	G L L L	2 5 1 5	97,988 191,073 A NA 1,576,297 A	100,963 192,366 A NA 1,585,565 A	103 101 101	857 1,671 13,784

State/Court name:	Jurisdiction	Parking	Total traffic incoming cases and qualifying footnotes	Total traffic outgoing cases and qualifying footnotes	Outgoing cases/ incoming cases	Incoming cases per 100,000 total population
OKLAHOMA†						
District	G	2	185,419	177,344	96	5,280
Municipal Court Not of Record	L	1	NA	NA		
Municipal Criminal Court of Reco State Total	ord L	1	NA	NA		
OREGON						
Circuit	G	3	327,149	326,372	100	9,191
Justice	L	3	NA	NA		
Municipal State Total	L	3	NA	NA		
PENNSYLVANIA						
District Justice	L	4	1,916,107	1,901,954	99	15,496
Philadelphia Municipal	L	2	NA	NA	104	0.044
Philadelphia Traffic Pittsburgh City Magistrates	L	4 4	292,578 A 329,632	566,648 A NA	194	2,366 2,666
State Total	L	7	327,032	NA.		2,000
PUERTO RICO						
Court of First Instance	G	3	11,661	12,781	110	301
RHODE ISLAND						
Municipal	L	1	NA	NA	105	0.445
Traffic Tribunal State Total	L	3	101,649	106,371	105	9,445
SOUTH CAROLINA						
Family	L	4	NA	NA	10/	14.040
Magistrate†	L	4 4	699,550 A	743,492 A	106	16,868
Municipal† State Total	L	4	338,021	410,691 B		8,151
SOUTH DAKOTA						
Circuit	G	3	140,527	140,527	100	18,386
TENNESSEE						
General Sessions	L	1	NA	NA		
Municipal State Total	L	I	NA	NA		
TEXAS						
County-level	L	2	56,256 A	56,726 A	101	254
Justice of the Peace	L	4	2,008,913 A	1,835,361 A	91	9,082
Municipal State Total	L	4	6,890,411 A 8,955,580 *	6,755,010 A 8,647,097 *	98 97	31,152 40,489
UTAH						
District	G	4	76,692	79,279	103	3,261
Justice	L	4 2	448,100	454,414	101 104	19,056
Juvenile State Total	L	Z	1,319 526,111	1,367 535,060	104 102	56 22,374
VERMONT						
District	G	2	1,084	1,078	99	175
Judicial Bureau State Total	L	4	122,605 123,689	120,794 121,872	99 99	19,804 19,979
SIGIE I UIDI			123,007	121,072	77	14,474

State/Court name:	Jurisdiction	Parking	Total traffic incoming cases and qualifying footnotes	Total traffic outgoing cases and qualifying footnotes	Outgoing cases/ incoming cases	Incoming cases per 100,000 total population
VIRGINIA						
Circuit	G	2	NA	NA		
District State Total	L	4	1,441,566	45,024 A		19,517
WASHINGTON						
District	L	4	748,881 A	824,465 A	110	12,214
Municipal	L	4	870,214 A	876,382 A	101	14,193
State Total			1,619,095 *	1,700,847 *	105	26,406
WEST VIRGINIA						
Magistrate	L	2	145,114	130,628	90	8,016
Municipal	L	1	NA	NA		
State Total						
WISCONSIN						
Circuit	G	3	617,102	618,277	100	11,277
Municipal	L	3	NA	561,866 A		
State Total				1,180,143 *		
WYOMING						
Circuit	L	3	87,948 A	NA		17,546
Municipal	L	1	NA	NA		
State Total						

NOTE: Parking violations are defined as part of the traffic/other violation caseload. However, states and courts within a state differ in the extent to which parking violations are processed through the courts. A code opposite the name of each court indicates the manner in which parking cases are reported by the court. Qualifying footnotes in Table 11 do not repeat the information provided by the code, and, thus, refer only to the status of the statistics on moving traffic, miscellaneous traffic, and ordinance violations. All state trial courts with traffic/other violation jurisdiction are listed in the table regardless of whether caseload data are available. Blank spaces in the table indicate that a particular calculation, such as the total state caseload, is not appropriate. State total "incoming cases per 100,000 population" may not equal the sum of the rates for the individual courts due to rounding.

NA = Data are not available.

JURISDICTION CODES:

- G = General Jurisdiction
- L = Limited Jurisdiction

PARKING CODES:

- 1 = Parking data are unavailable
- 2 = Court does not have parking jurisdiction
- 3 = Only contested parking cases are included
- 4 = Both contested and uncontested parking cases are included
- 5 = Parking cases are handled administratively
- 6 = Uncontested parking cases are handled administratively; contested parking cases are handled by the court

QUALIFYING FOOTNOTES:

The absence of a qualifying footnote indicates that data are complete.

† Data for Oklahoma courts are for 1997. Data for South Carolina Magistrate Court and South Carolina Municipal Court are from 2000.

* See the qualifying footnote for each court within the state. Each footnote has an effect on the state's total.

A: The following courts' data are incomplete:

Alabama—Municipal Court—Total traffic/other violation incoming and outgoing data do not include parking violation, ordinance violation, and data from 106 courts and are less than 75% complete.

- Alaska—District Court—Total traffic/other violation incoming and outgoing data do not include some non-criminal traffic violation cases and ordinance violation cases.
- California—Superior Court—Total traffic/other violation incoming and outgoing data do not include partial year data from several courts.
- Colorado—County Court—Total **traffic/other violation** outgoing data do not include data from one county and are less than 75% complete.
- Delaware—Alderman's Court—Total traffic/other violation incoming and outgoing data do not include ordinance violation cases.
- Georgia—Juvenile Court—Total traffic/other violation incoming and outgoing data do not include cases from 58 counties.
- Idaho—Magistrates Division—Total traffic/other violation incoming and outgoing data do not include parking violation cases.
- Kentucky—District Court—Total **traffic/other violation** incoming and outgoing data do not include **ordinance violation** cases.

Massachusetts—District Court—Total traffic/other violation incoming and outgoing data do not include ordinance violation and other violation cases.

—Boston Municipal Court— Total traffic/other violation incoming and outgoing data do not include ordinance violation and other violation cases.

- Minnesota—District Court—Total traffic/other violation incoming and outgoing data do not include ordinance violation cases and complete data for one county.
- Nevada—District Court—Total **traffic/other violation** incoming data do not include data from two courts. Outgoing data do not include data from three courts.
- -Justice Court—Total traffic/other violation incoming and outgoing data do not include data from two courts.
- —Municipal Court—Total traffic/other violation incoming and outgoing data do not include data from one court.
- New York—Criminal Court of the City of New York—Total traffic/other violation incoming and outgoing data do not include non-criminal traffic violation and some ordinance violation cases and are less than 75% complete.

—District and City Courts—Total traffic/other violation incoming and outgoing data do not include ordinance violation cases.

- North Carolina—District Court—Total traffic/other violation incoming and outgoing data do not include some ordinance violation cases.
- North Dakota—District Court—Total traffic/other violation outgoing data do not include some cases.
 - —Municipal Court— Total **traffic/other violation** incoming and outgoing data do not include **parking violation**, **ordinance violation**, and **other violation** cases, represent only the 12 municipalities with the highest case volume, and are less than 75% complete.
- Ohio—County Court—Total traffic/other violation incoming and outgoing data do not include ordinance violation cases.

--Municipal Court---Total **traffic/other violation** incoming and outgoing data do not include **ordinance violation** cases.

- Pennsylvania—Philadelphia Traffic Court—Total traffic/other violation incoming and outgoing data do not include parking violation, ordinance violation, and other violation cases and are less than 75% complete.
- South Carolina—Magistrate Court—Total traffic/other violation incoming and outgoing data do not include ordinance violation cases.
- Texas—County-level Court—Total **traffic/other violation** incoming and outgoing data do not include data from 57 reports.
- —Justice of the Peace Court—Total **traffic/other violation** incoming and outgoing data do not include data from 680 reports.

--Municipal Court---Total **traffic/other violation** incoming and outgoing data do not include data from 785 reports.

Virginia—District Court—Total traffic/other violation outgoing data do not include most cases, and are less than 75% complete.

 Washington—District Court—Total traffic/other violation incoming and outgoing data do not include some parking violation cases.
 —Municipal Court—Total traffic/other violation incoming and outgoing do not include complete data from some courts.

- Wisconsin—Municipal Court—Total **traffic/other violation** outgoing data do not include partial year data from 34 counties.
- Wyoming—Circuit Court—Total **traffic/other violation** incoming data do not include data from one county and partial year data from seven other counties.

B: The following courts' data are overinclusive:

Alabama—District Court—Total **traffic/other violation** incoming and outgoing data include **criminal motor vehicle** cases.

- Delaware—Justice of the Peace Court—Total traffic/other violation incoming and outgoing data include misdemeanor DWI/DUI cases.
- District of Columbia—Superior Court—Total traffic/other violation incoming and outgoing data include misdemeanor motor vehicle cases.
- Georgia—Probate Court—Total traffic/other violation incoming and outgoing data include misdemeanor motor vehicle cases.
- Hawaii—District Court—Total traffic/other violation incoming and outgoing data include some criminal motor vehicle cases.
- Iowa—District Court—Total traffic/other violation incoming data include some misdemeanor cases.
- Kansas—District Court—Total traffic/other violation incoming and outgoing data include some misdemeanor motor vehicle-other cases.
- Maine—District Court—Total traffic/other violation fincoming data include some status offense/petition cases.
- Maryland—District Court—Total traffic/other violation incoming and outgoing data include misdemeanor motor vehicle cases.
- Montana—Justice of the Peace Court—Total **traffic/other violation** incoming data include cases from City Court.

---Municipal--- Total traffic/other violation incoming data include civil protection/restraining order cases.

- South Carolina—Municipal Court—Total traffic/other violation outgoing data include misdemeanor cases.
- C: The following courts' data are incomplete and overinclusive:
 - Connecticut—Superior Court—Total traffic/other violation incoming and outgoing data include DWI/DUI cases, but do not include ordinance violation cases.
 - Georgia—Municipal Court—Total traffic/other violation incoming data include some criminal appeals cases, but do not include most non-criminal traffic violation, and parking violation, and most ordinance violation cases
 - —State Court—Total traffic/other violation incoming and outgoing data include some misdemeanor DWI/DUI cases, but do not include data from one court.
 - Kansas—Municipal—Total traffic/other violation incoming and outgoing data include some misdemeanor motor vehicle – other cases, but do not include parking violation cases and partial year data from four courts. Outgoing data also include misdemeanor reckless driving and all misdemeanor motor vehicle – other cases.
 - Montana—City Court—Total traffic/other violation incoming data include some civil protection/restraining cases, but do not include some traffic cases.
 - Nebraska—County Court—Total traffic/other violation incoming data include some misdemeanor motor vehicle cases, but do not include parking violation and some ordinance violation cases.

TABLE 12: Reported Total State Trial Court Juvenile Caseload, 2003

State/Court name:	Jurisdiction	Point of	Total juvenile incoming cases and qualifying footnotes	Total juvenile outgoing cases and qualifying footnotes	Outgoing cases/ incoming	Incoming cases per 100,000 juvenile population
	JULISUICIUIT	filing	IOUIIIOIES	TOOLITOLES	cases	μορυιατιοτ
ALABAMA Circuit District State Total	G L	A A	20,201 32,357 52,558	20,102 31,199 51,301	100 96 98	1,774 2,842 4,616
ALASKA Superior District State Total	G L	C C	2,840 NA	2,880 NA	101	1,440
ARIZONA Superior	G	С	21,759	19,759	91	1,466
ARKANSAS Circuit	G	А	31,908	33,203	104	4,609
CALIFORNIA Superior	G	С	128,379 A	111,136 A	87	1,325
COLORADO District, Denver Juvenile, Denver Probate	G	A	24,337	35,902 B		2,089
CONNECTICUT Superior Probate State Total	G L	F F	33,535 550 34,085	31,508 NA	94	3,898 64 3,962
DELAWARE Family	L	С	8,604 A	7,981 A	93	4,244
DISTRICT OF COLUMBIA Superior	G	В	3,265	3,634	111	2,883
FLORIDA Circuit	G	А	176,324	87,096 A		4,544
GEORGIA Juvenile	L	А	98,024 A	86,998 A	89	4,259
HAWAII Circuit	G	F	13,747	13,649	99	4,480
IDAHO District Magistrates Division State Total	G L	C C	53 13,636 13,689	70 18,191 18,261	132 133 133	14 3,502 3,515
ILLINOIS Circuit	G	С	27,579	33,087	120	835
INDIANA Probate Superior and Circuit State Total	G G	C C	1,903 50,764 B 52,667 *	1,375 47,727 B 49,102 *	72 94 93	119 3,164 3,282
IOWA District	G	A	14,958	NA		2,024

TABLE 12: Reported Total State Trial Court Juvenile Caseload, 2003 (continued)

State/Court name:	Jurisdiction	Point of filing	Total juvenile incoming cases and qualifying footnotes	Total juvenile outgoing cases and qualifying footnotes	Outgoing cases/ incoming cases	incoming cases per 100,000 juvenile population
						<u> </u>
KANSAS District	G	С	20,093	20,008	100	2,784
KENTUCKY						
Circuit	G	С	15,565 A	13,762 A	88	1,537
District	L	С	39,926	38,560	97	3,941
State Total			55,491 *	52,322 *	94	5,478
LOUISIANA						
District	G	С	11,563	NA		942
Family and Juvenile	G	С	8,311	7,412	89	677
City and Parish	L	С	12,354	10,299	83	1,006
State Total			32,228			2,626
MAINE						
District	G	С	5,459 A	NA		1,772
MARYLAND Circuit	G	С	34,327	26,532	77	2,434
Circuit	9	C	54,527	20,032	11	2,434
MASSACHUSETTS						
District Court	L	С	8,716	5,513 B		574
Juvenile Court	L	С	43,605	NA		2,872
Probate & Family Court	L	С	429	261	61	28
State Total			52,750			3,474
MICHIGAN						
Circuit	G	С	69,348	67,277	97	2,636
MINNESOTA						
District	G	С	65,369 A	53,459 A	82	4,931
			·	·		
MISSISSIPPI		0	710	NA		01
Chancery County	L	C C	712 A 14 A	NA NA		91 2
State Total	L	C	726 *	NA		92
			720			72
MISSOURI						
Circuit	G	С	33,824	25,325	75	2,325
MONTANA						
District	G	С	2,770	2,400	87	1,184
NEBRASKA County	L	С	6,437	NA		1,407
Separate Juvenile	L	C	4,472	NA		978
State Total	L	0	10,909	147.4		2,385
						,
NEVADA						
District	G	С	22,979 A	11,898 A	52	4,005
NEW HAMPSHIRE						
District	L	С	9,026 B	7,836 B	87	2,804
Probate	L	C	317 A	323 A	102	98
State Total			9,343 *	8,159 *	87	2,902
NEW JERSEY Superior	G	F	91,739	89,993	98	4,282
0 0000101	5		, , , , , , , ,	0.,,,,0	/0	1,202

TABLE 12: Reported Total State Trial Court Juvenile Caseload, 2003 (continued)

State/Court name:	Jurisdiction	Point of filing	Total juvenile incoming cases and qualifying footnotes	Total juvenile outgoing cases and qualifying footnotes	Outgoing cases/ incoming cases	Incoming cases per 100,000 juvenile population
NEW MEXICO						
District	G	С	8,022	7,885	98	1,528
NEW YORK Family	L	С	124,742	126,647	102	2,632
NORTH CAROLINA District	L	С	40,777	42,169	103	1,988
NORTH DAKOTA District	G	С	11,513	10,597 B		7,266
OHIO Court of Common Pleas	G	E	171,460	176,937	103	5,903
OKLAHOMA† District	G	G	13,144	11,572	88	1,445
OREGON Circuit	G	С	17,707	16,583	94	2,014
PENNSYLVANIA Court of Common Pleas†	G	G	73,043	68,577	94	2,482
PUERTO RICO Court of First Instance	G	С	9,716	7,309	75	873
RHODE ISLAND Family	L	F	10,453	11,018	105	4,116
SOUTH CAROLINA Family	L	С	20,910 C	19,278 C	92	2,001
SOUTH DAKOTA Circuit	G	С	8,569	8,629	101	4,183
TENNESSEE† General Sessions Juvenile State Total	L L	B B	NA 111,067 A	NA 136,775 A	123	7,729
TEXAS District County-level State Total	G L	C C	39,016 A 8,459 A 47,475 *	36,298 A 8,129 A 44,427 *	93 96 94	626 136 761
UTAH Juvenile	L	С	46,407	47,653	103	6,129
VERMONT Family	G	С	2,479	2,491	100	1,655
VIRGINIA District	L	С	112,585	111,547	99	6,196
WASHINGTON Superior	G	A	44,179	42,899	97	2,804

TABLE 12: Reported Total State Trial Court Juvenile Caseload, 2003 (continued)

State/Court name:	Jurisdiction	Point of filing	Total juvenile incoming cases and qualifying footnotes	Total juvenile outgoing cases and qualifying footnotes	Outgoing cases/ incoming cases	Incoming cases per 100,000 juvenile population
WEST VIRGINIA						
Circuit	G	С	6,562	6,531	100	1,625
Magistrate	L	С	1,773	1,773	100	439
State Total			8,335	8,304	100	2,065
WISCONSIN Circuit	G	С	33,758	33,447	99	2,419
	0	0	33,730	00,117	,,,	2,117
WYOMING						
District	G	С	1,486	1,350	91	1,136

- **NOTE:** All state trial courts with juvenile jurisdiction are listed in the table regardless of whether caseload data are available. Blank spaces in the table indicate that a particular calculation, such as the total state caseload, is not appropriate. State total "incoming cases per 100,000 population" may not equal the sum of the rates for the individual courts due to rounding.
- NA = Data are not available.

JURISDICTION CODES:

- G = General Jurisdiction
- L = Limited Jurisdiction

POINT OF FILING CODES:

- M = Missing data
- I = Data element is inapplicable
- A = Filing of complaint
- B = At initial hearing (intake)
- C = Filing of petition
- E = Issuance of warrant
- F = At referral
- G = Varies

QUALIFYING FOOTNOTES:

The absence of a qualifying footnote indicates that data are complete.

† Data for Oklahoma courts are for 1997. Data for Pennsylvania Court of Common Pleas are preliminary 2003 data. Tennessee General Sessions Court juvenile caseload is reported in the caseload of the Juvenile Court.

* See the qualifying footnote for each court within the state. Each footnote has an effect on the state's total.

A: The following courts' data are incomplete:

- California—Superior Court—Total **juvenile** incoming and outgoing data do not include partial year data from several courts.
- Delaware—Family Court—Total **juvenile** incoming and outgoing data do not include data do not include most **dependency** and any **status offense/petition** cases.
- Florida—Circuit Court—Total juvenile outgoing data do not include termination of parental rights cases.
- Georgia—Juvenile Court—Total **juvenile** incoming and outgoing data do not include cases from 58 counties.

Kentucky—Circuit Court—Total juvenile incoming and outgoing data do not include termination of parental rights cases.

- Maine—District Court—Total juvenile incoming data do not include some status offense/petition cases.
- Minnesota—District Court—Total **juvenile** incoming and outgoing data do not include complete data from one county.
- Mississippi—Chancery Court—Total juvenile incoming data do not include delinquency, most dependency, and status offense/petition cases, and are less than 75% complete.
 - —County Court—Total **juvenile** incoming data do not include **delinquency**, most **dependency**, **status offense/petition** and **other juvenile** cases and are less than 75% complete.
- Nevada—District Court—Total juvenile incoming and outgoing data do not include complete data from one court. Outgoing data also do not include termination of parental rights cases.
- New Hampshire—Probate Court— Total **juvenile** incoming and outgoing data do not include cases from the Family Division.
- Tennessee—Juvenile Court— Total **juvenile** incoming and outgoing data do not include some **juvenile** cases.
- Texas—District Court—Total juvenile incoming and outgoing data do not include dependency cases and data from 67 reports.
 —County-level Court—Total juvenile incoming and outgoing data do not include dependency cases and data from 57 reports.
- B: The following courts' data are overinclusive:

Colorado—District, Denver Juvenile and Denver Probate Court—Total juvenile outgoing data include adoption, paternity, some visitation, and some support cases.

- Indiana—Superior and Circuit Courts—Total juvenile incoming and outgoing data include custody, some support and some visitation cases.
- Massachusetts—District Court—Total juvenile outgoing data include some motor vehicle cases.
- New Hampshire—District Court—Total **juvenile** incoming and outgoing data include cases from the Family Division of Probate Court. North Dakota—District Court—Total **juvenile** outgoing data include

some traffic/other violation cases.

- C: The following courts' data are incomplete and overinclusive:
 - South Carolina—Family Court—Total juvenile incoming and outgoing data include traffic/other violation cases, but do not include dependency cases.

TABLE 13: Mandatory Caseload in State Appellate Courts, 1994-2003

State/Court name:	1994		1995	1996	1997	1998	1999	2000	2001	2002	2003
	States	wit	h one or mo	re court of l	ast resort a	nd one inter	mediate app	ellate court			
ALASKA Supreme Court Court of Appeals	469 371		553 371 *	333 384	286 327	297 336	285 301	335 295	294 272	258 286	270 202
ARIZONA Supreme Court Court of Appeals	126 3,340		91 3,298	77 3,610	161 3,607	92 3,710	73 3,553	58 3,354	207 3,367	177 3,608	178 3,644
ARKANSAS Supreme Court Court of Appeals	567 1,091	С	548 C 1,141	548 C 1,077	562 C 1,121	413 C 1,485	370 C 1,300	418 C 1,355	401 C 1,158	320 A 1,345	385 A 1,381
CALIFORNIA Supreme Court Courts of Appeal	27 14,267		30 14,923	30 15,641	38 16,881	33 15,931	45 16,186	32 16,143	31 14,728	23 13,925	20 13,437
COLORADO Supreme Court Court of Appeals	162 2,287	A	161 A 2,179	183 A 2,289	179 A 2,245	205 A 2,410	147 A 2,647	132 A 2,502	89 A 2,335	111 A 2,673	101 A 2,589
CONNECTICUT Supreme Court Appellate Court	38 NA		50 1,227	58 1,179 B	67 1,267 B	30 1,223 B	29 1,182 B	54 1,204 B	63 1,109 B	46 1,148 B	43 1,163 B
FLORIDA Supreme Court District Cts. of Appeal	102 15,858		90 18,241	99 18,542	100 18,932	98 17,599	117 17,424	109 18,983	110 19,183	143 19,369	113 19,729
GEORGIA Supreme Court Court of Appeals	708 3,300		655 3,213	675 2,967	757 3,034	681 2,910	586 2,916	633 2,974	642 2,900	682 2,825	610 2,991
HAWAII Supreme Court Intermediate Ct. of App.	610 295		721 220	715 163	695 132	713 148	730 229	646 239	829 225	819 260	731 231
IDAHO Supreme Court Court of Appeals	438 222	С	432 C 371	508 C 353	559 C 338	500 C 300	424 C 345	494 C 427	460 C 561	573 C 491	568 C 602
ILLINOIS Supreme Court Appellate Court	1,226 8,889	В	1,224 9,010 B	1,311 8,982 B	1,297 9,301 B	1,258 9,481 B	1,026 9,212 B	877 8,856 B	820 9,266 B	730 8,676 B	663 8,633 B
IOWA Supreme Court Court of Appeals	1,538 616	В	1,506 B 742	1,491 B 809	1,574 B 797	1,548 B 753	1,194 B 873	1,260 B 855	1,006 B 1,068	1,076 B 1,061	1,113 B 1,008
KANSAS Supreme Court Court of Appeals	334 1,797	В	283 2,125 B	271 2,312 B	224 2,075 B	230 1,884 B	198 1,899 B	164 1,820 B	154 1,745 B	160 1,635 B	124 1,598 B
KENTUCKY Supreme Court Court of Appeals	416 2,977		398 3,305	526 3,388	436 3,242	444 3,080	434 3,064	401 2,882	379 2,690	413 2,553	396 2,690

Number of filings and qualifying footnotes

Number of dispositions and	qualifying footnotes
----------------------------	----------------------

1994	1995	1996	1997	1998	1999	2000	2001	2002	2003
316	274	627	350	299	260	320	325	339	307
355	355	365	353	358	317	285	303	266	255
127	101	91	92	92	74	51	189	173	183
3,813	3,439	3,815	3,908	3,618	3,416	3,998	3,593	3,444	3,313
556 C	550 C	502 C	544 C	475 C	380 C	411 C	428 C	348 A	366 A
997	939	1,042	1,315	1,524	1,354	1,327	1,275	1,062	1,440
18	10	14	13	16	9	9	11	21	27
14,481	14,524	15,024	12,600	19,254	18,941	18,737	18,280	17,711	16,768
NA	108 A								
2,192	2,156	2,318	2,274	2,231	2,443	2,613	2,414	2,463	2,511
NA	NA	NA	NA	299	NA	NA	NA	NA	NA
1,033 B	1,191 B	1,153 B	1,275 B	1,189 B	1,091 B	1,120 B	1,199 B	1,271 B	1,199 B
134	81	94	135	87	94	116	123	139	123
16,465	17,663	18,674	19,021	18,078	18,227	18,466	19,204	19,153	19,486
851	775	852	402	808	631	560	618	514	NA
3,363	3,379	3,161	3,028	3,425	2,906	3,000	2,864	3,487	2,980
610	722	644	822	856	763	540	688	778	710
295	158	187	411	315	200	198	198	204	224
438 C	456 C	487 C	598 C	481 C	417 C	495 C	461 C	612 C	570 C
222	265	370	337	336	276	389	588	507	609
1,226	1,227	1,275	1,230	1,160	1,255	938	655	682	812
8,889 B	9,790 B	9,413 B	9,578 B	9,162 B	9,113 B	8,909 B	8,570 B	9,419 B	9,037 B
1,240 B	1,273 B	1,312 B	1,073 B	NA	327 B	249 B	203 B	191	176 B
658	710	788	801	833	766	912	874	1,231	1,097
410 B		861 B	989 B	1,228 B	1,114 B	1,281 B	1,094 B	1,059 B	889 B
1,591 B		1,891 B	1,961 B	2,023 B	2,067 B	2,240 B	1,868 B	1,742 B	1,592 B
408	367	418	457	465	394	378	405	398	397
2,727	3,175	3,232	3,201	3,408	3,162	3,122	2,880	2,790	2,700

TABLE 13: Mandatory Caseload in State Appellate Courts, 1994-2003 (continued)

	Number of filings and qualifying footnotes										
State/Court name:	1994	1995	1996	1997	1998	1999	2000	2001	2002	2003	
LOUISIANA	140	100	14/	150	105	105	107	220	227	220	
Supreme Court Courts of Appeal	143 4,070	128 3,920	146 4,092	153 3,964	185 4,140	195 4,220	187 4,557	228 3,733	227 3,494	238 3,141	
MARYLAND											
Court of Appeals Court of Spec. Appeals	243 1,974	223 2,121	246 2,042	254 1,913	255 1,951	280 1,962	270 1,998	255 A 1,893	238 A 1,926	285 A 1,978	
MASSACHUSETTS Supreme Judicial Court Appeals Court	123 A 2,068	A 125 A 2,095	134 A 2,126	152 A 2,235	152 A 2,329	282 A 2,298	267 2,164	264 1,731	290 1,911	290 * 1,630	
MICHIGAN	2,000	2,095	2,120	2,233	2,327	2,290	2,104	1,731	1,711	1,030	
Supreme Court Court of Appeals	6 8,054 E	1 3 7,591 B	2 5,782 B	3 5,006 B	10 4,503 B	4 4,214 B	5 4,093 B	2 4,074	2 4,109	5 4,345	
MINNESOTA Supreme Court	208	178	205	171	106	120	125	113	112	121	
Court of Appeals	2,380	2,497	2,353	2,177	2,174	1,895	1,999	2,145	2,065	2,250	
MISSISSIPPI Supreme Court Court of Appeals	1,013 NC	1,063 535	1,159 B 643	1,210 B 719	1,071 B 719	1,065 B 719	1,142 B NA	1,189 B 36 A	1,099 NA	1,163 B NA	
MISSOURI											
Supreme Court Court of Appeals	264 4,473	272 4,405	228 4,539	273 4,168	220 3,842	223 3,678	252 3,724	250 3,611	182 3,714	242 3,776	
NEBRASKA											
Supreme Court Court of Appeals	69 E 1,184 E		60 1,279 B	44 1,322 B	52 1,335 B	52 1,414 B	80 1,260 B	77 1,347 B	75 1,427 B	65 1,401	
NEW JERSEY Supreme Court	410	212	205	546	450	522	488	515	528	411	
Appel. Div. of Superior	7,148	7,307	205 7,911	546 7,509	450 7,788	522 7,361	488 7,286	7,182	528 7,069	411 7,120	
NEW MEXICO Supreme Court	234	198	78	102	64	59	62	54	59	59	
Court of Appeals	750	819	941	965	966	906	862	833	781	780	
NORTH CAROLINA Supreme Court Court of Appeals	131 1,400	119 1,478	102 1,470	81 1,565	84 1,553	78 1,719	61 1,592	94 1,618	107 1,620	114 1,747	
ОНЮ											
Supreme Court Court of Appeals	812 11,032	818 11,435	943 12,455	891 12,488	880 11,713	674 11,079	620 10,394	675 10,760	678 10,745	636 11,202	
OKLAHOMA Supreme Court	1,442	1,417	1,411	1,514	1,339	1,339 *	1,339 *	1,339 *	1,339 *	1,339 *	
Court of Criminal Appeals Court of Civil Appeals	1,571 1,249	1,367 1,213	1,514 1,117	1,742 581	1,581 499	1,581 * 499 *	1,581 * 499 *	1,581 * 499 *	1,462 499 *	1,462 * 499 *	
OREGON		6 • • •	000	0.5.1	071	0.15	0.15	075	0.5.4		
Supreme Court Court of Appeals	201 4,440	310 4,426	329 4,466	326 4,631	271 4,319	248 4,024	248 3,977	279 4,084	231 3,277	223 3,314	

1994	1995	1996	1997	1998	1999	2000	2001	2002	2003
116 4,258	121 4,139	162 4,090	157 3,872	162 4,093	159 4,291	186 4,455	186 4,583	218 4,319	182 3,530
4,230	4,137	4,090	5,072	4,075	4,271	4,433	4,000	4,517	5,550
212 1,979	223 2,105	182 1,997	190 1,891	251 1,980	235 1,863	267 2,060	247 1,825	230 1,813	258 1,901
		105	407 4	100 4			007	00.4	
104 A 1,709	131 A 1,851	105 1,294	127 A 2,115	122 A 2,097	144 A 2,800	463 2,145	297 1,703	204 2,128	204 * 2,020
NA	NA	NA	NA	5	3	2	NA	2	4
12,824 B	12,596 B	10,842 B	10,233 B	8,682 B	4,239 B	4,100 B	4,149	4,633	4,574
174	187	181	163	115	113 1,649	121	111	121	98
2,373	2,441	2,391	2,211	1,991	1,049	1,961	2,145	1,909	2,133
805 NC	772 535	500 643	894 719	641 776	738 635	598 595	648 567	653 610	540 543
050	224	00/	055	01/	015	000	05.4	100	001
259 4,302	226 4,285	236 4,349	255 4,515	216 4,281	215 3,927	222 3,781	254 3,790	193 3,661	291 3,660
315 B	300 B	305 B	305 B	309 B	NA	NA	NA	NA	NA
895 B	1,106 B	1,172 B	1,111 B	1,146 B	1,205 B	1,224 B	1,077 B	1,311	1,269
405 6,980	206 7,416	190 7,530	493 7,842	547 7,647	478 7,483	481 7,217	508 7,354	536 7,280	416 7,213
0,700	7,410	7,550	7,042	7,047	7,405	7,217	7,554	7,200	7,215
194 936 B	257 827 B	68 894 B	66 925 B	53 925 B	49 939 B	51 946 B	48 893 B	45 855 B	64 830
110	134	134	129	98	91	90	75	101	118
110 1,550	1,420	1,425	1,559	98 1,585	1,631	90 1,460	65 1,465	131 1,726	1,748
819	701	915	827	1,045	722	642	674	752	636
11,565	11,551	12,509	12,440	12,239	11,509	11,621	11,150	10,627	10,652
1,739	1,483	1,672	1,494	1,625	1,625 *	1,625 *	1,625 *	1,625 *	1,625 *
1,360 1,625	1,267 1,808	1,143 1,806	679 1,670	737 1,674	737 * 1,674 *	737 * 1,674 *	737 * 1,674 *	737 * 1,674 *	1,424 * 737 *
296 B 4,592	282 B 4,430	282 B 4,321	263 B 4,474	278 B 4,790	290 B 4,107	290 B 4,107	290 3,840	276 3,844	170 3,891

Number of dispositions and qualifying footnotes

TABLE 13: Mandatory	Caseload in Sta	ate Appellate Court	s, 1994-2003	(continued)

					Numbe	er of filings ar	nd qualifying	footnotes			
State/Court name:	1994		1995	1996	1997	1998	1999	2000	2001	2002	2003
PUERTO RICO Supreme Court Court of Appeals	NA NC		209 1,425	363 1,454	95 1,739	54 1,553	129 1,410	140 1,550	104 1,382	125 1,576	104 1,634
SOUTH CAROLINA Supreme Court Court of Appeals	443 461		301 680	275 756	355 907	2,033 * 965	258 925	140 900	329 1,413	213 1,458	262 1,414
TEXAS Supreme Court Court of Criminal Appeals Courts of Appeals	13 3,590 9,297		0 4,232 9,734	9 4,963 10,742	5 6,287 10,754	14 7,910 11,566	4 8,769 12,291	4 8,714 12,343	11 6,822 11,700	6 7,177 11,984	0 7,726 10,559
UTAH Supreme Court Court of Appeals	631 785		584 B 838 B	558 B 842 B	616 B 741 B	577 B 711 B	662 B 748 B	604 B 796 B	530 B 732 B	529 B 735 B	594 B 830
VIRGINIA Supreme Court Court of Appeals	71 663		59 772	88 839	58 712	127 640	150 695	201 623	NA 733	0 737	12 701
WASHINGTON Supreme Court Court of Appeals	113 3,503	В	111 B 3,663	111 B 3,678	94 B 3,618	75 B 3,974	73 B 3,613	63 B 3,797	73 B 3,756	72 B 3,927	59 B 3,975
WISCONSIN Supreme Court Court of Appeals	NJ 3,345	В	NJ 3,532 B	NJ 3,628 B	NJ 3,763 B	NJ 3,577 B	NJ 3,279 B	NJ 3,472 B	45 3,421 B	54 3,342 B	76 3,452 B
				Stat	es with no ir	ntermediate	appellate co	urt			
DELAWARE Supreme Court	488	В	530 B	532 B	551 B	554 B	558 B	656 B	582	715	681
DISTRICT OF COLUMBIA Court of Appeals	1,689		1,832	2,008	2,076	1,943	1,757	1,698	1,604	1,466	1,644
MAINE Supreme Judicial Court	1,038	В	988 B	841 B	724 B	778 B	752 B	442 B	529 B	560	515
MONTANA Supreme Court	633	A	521 A	731 A	729 A	587 A	653	580	562	584	560
NEVADA Supreme Court	1,256		1,350	1,911	1,835	1,943	1,894	1,803	1,803	1,723	1,841
NEW HAMPSHIRE Supreme Court	NJ		NJ	NJ	NJ	NJ	NJ	NJ	NJ	NJ	NJ
NORTH DAKOTA Supreme Court	360		403	367	387	360	370	334	285	340	364
RHODE ISLAND Supreme Court	463		477	406	476	411	383	396	342	339	281

Number of filings and qualifying footnotes

1994	1995	1996	1997	1998	1999	2000	2001	2002	2003
NA NC	212 586	341 948	183 1,442	91 1,615	144 1,551	174 1,670	130 1,486	156 1,538	101 1,460
503 B 515	557 B 523	436 B 694	NA 886	2,159 * 895	2,159 * 1,062	271 B 813	422 1,547	240 1,438	267 1,494
13	0	8	5	10	4	4	15	6	0
3,628 9,543	4,782 9,649	4,555 10,164	6,156 11,249	6,488 11,736	7,914 13,150	7,764 13,429	6,979 13,129	6,965 12,399	7,638 12,420
478 B 887 B	584 B 848 B	604 B 748 B	632 B 805 B	561 B 805 B	622 B 711 B	587 B 755 B	548 B 762 B	NA NA	598 717
77 635	61 725	73 876	70 886	87 616	113 656	193 678	NA 704	0 768	0 747
143 B 3,530	102 B 3,545	109 B 3,725	100 B 4,364	107 B 3,687	76 B 4,079	85 B 3,898	59 B 3,879	75 B 3,893	55 3,742
NJ 3,262 B	NJ 3,465 B	NJ 3,638 B	NJ 3,679 B	NJ 3,777 B	NJ 3,409 B	NJ 3,574 B	45 3,519 B	39 3,486 B	NA 3,452
482 B	495 B	535 B	537 B	582 B	527 B	599 B	598	713	726
1,566	1,482	1,783	2,129	1,901	1,793	1,906	1,768	1,779	1,786
818 B	732 B	800 B	769 B	833 B	719 B	542 B	469 B	600	536
540 A	543 A	493 A	673 A	505 A	564	591	588	594	608
1,131	1,078	1,370	1,471	2,299	2,073	1,932	2,001	1,866	1,889
NJ	NJ	NJ	NJ	NJ	NJ	NJ	NJ	NJ	NJ
383	371	384	389	356	380	347	318	319	333
427	410	403	488	448	369	378	396	396	311

Number of dispositions and qualifying footnotes

TABLE 13: Mandatory Caseload in State Appellate Courts, 1994-2003 (continued)

				Numbe	er of filings a	nd qualifying	footnotes			
State/Court name:	1994	1995	1996	1997	1998	1999	2000	2001	2002	2003
SOUTH DAKOTA Supreme Court	351	B 358 B	412 B	367 B	403 B	436 B	396 B	436 B	383 B	398 B
VERMONT Supreme Court	634	640	633	558	557	555	545	592	514	553
WEST VIRGINIA Supreme Court of Appea	als NJ	NJ	NJ	NJ	NJ	NJ	NJ	NJ	NJ	NJ
WYOMING Supreme Court	335	345	357	380	381	355	364	283	283 *	272
	St	ates with one	court of last	resort and t	wo intermed	iate appellat	te courts			
ALABAMA Supreme Court Court of Civil Appeals Court of Criminal Appea	1,158 906 Is 2,260	879 1,167 2,490	830 1,530 2,364	811 1,447 2,472	889 1,437 2,573	784 1,437 2,513	1,174 1,404 2,630	NA 1,301 2,704	1,254 1,293 2,648	1,151 1,182 2,291
INDIANA Supreme Court Court of Appeals Tax Court	224 1,867 288	231 1,803 135	284 2,126 186	287 2,071 205	279 2,140 207	314 2,053 240	285 2,160 131	318 1,938 106	241 2,055 141	183 2,299 B 60
NEW YORK Court of Appeals Appellate Division of Supreme Court	502 10,788	499 3 10,851 B	451 11,450 B	432 11,676 B	350 11,761 B	350 11,745 B	300 11,110 B	287 10,023 B	292 10,109 B	288 9,967 B
Appellate Terms of Supreme Court	2,209	·	2,455 B	2,136 B	2,121 B	2,250 B	2,078 B	1,843 B	2,089 B	2,017 B
PENNSYLVANIA Supreme Court Superior Court Commonwealth Court	365 7,554 4,380	307 7,606 A 4,939 A	447 7,817 4,594 A	429 9,001 4,453 A	547 8,000 A 5,603 A	507 7,299 4,490	327 8,131 4,210 A	419 7,839 4,447 A	532 8,160 4,722 A	551 8,195 4,540 A
TENNESSEE Supreme Court Court of Appeals Court of Criminal	314 1,103 1.167		400 B 1,152 B 1.338 B	400 B 1,117 B 1.374 B	349 B 1,087 B 1.165 B	264 B 1,278 B 1.182 B	330 B 1,161 B 1.143	200 1,119 1.167	173 1,111 1,042	161 1,004 1,114
Appeals	1,107 1	U00 D,I C	1,330 D	1,3/4 D	1,100 D	1,10Z D	1,143	1,107	1,042	1,114

Number of filings and qualifying footnotes

		Number of d	lispositions a	ind qualifying	footnotes					_
1994	1995	1996	1997	1998	1999	2000	2001	2002	2003	-
406 B	461 B	461 B	504 B	397 B	482 B	407 B	480 B	428 B	417	В
610	632	671	619	563	612	529	580	590	533	
NJ	NJ	NJ	NJ	NJ	NJ	NJ	NJ	NJ	NJ	
282	387	318	344	359	372	389	271	271 *	299	
1,154 823 2,096	1,005 1,949 2,400	830 1,348 2,331	819 1,572 2,323	840 1,458 2,701	701 1,458 2,469	851 1,538 2,676	2,220 B 1,286 2,688	1,334 1,306 2,748	1,186 1,225 2,586	
220 1,864 123	226 1,838 252	266 1,934 121	289 1,763 152	273 2,246 155	295 2,216 134	356 2,157 132	323 2,024 300	307 1,980 132	179 2,242 165	В
249	340	295	260	198	208	170	176	176	176	
13,508 B	18,831 B	19,200 B	18,874 B	19,227 B	19,074 B	20,063 B	17,660 B	19,109 B	17,939	В
2,091 B	2,356 B	2,401 B	2,367 B	2,064 B	2,050 B	2,238 B	2,131 B	1,928 B	1,838	В
348 6,791 4,267 B	446 7,558 4,681 B	683 7,693 4,043 B	676 7,825 4,996 B	802 8,168 5,491 B	1,016 8,597 5,964 B	548 7,165 4,341 B	658 7,944 4,611 A	742 8,150 4,753 A	612 8,081 4,635	A
391 B 1,021 B	418 B 1,201 B	499 B 1,047 B	397 B 1,108 B	392 B 1,102 B	NA 1,144 B	344 B 1,055 B	340 1,187	255 1,178	208 1,266	
937 B	1,099 B	1,015 B	1,164 B	1,542 B	1,372 B	1,289 B	1,218	1,265	1,227	

Number of dispositions and gualifying footnotes

TABLE 13: Mandatory Caseload in State Appellate Courts, 1994-2003 (continued)

COURT TYPE:

COLR = Court of last resort IAC = Intermediate appellate court

NOTE:

- NA = Indicates that the data are unavailable.
- NC = Indicates that the court did not exist during that year.
- NJ = Indicates that the court does not have jurisdiction.

* Alaska—Court of Appeals—Data problem in 1995. The 1994 numbers are repeated again in 1995.

*Massachusetts—Supreme Judicial Court—2003 data not available. The 2002 numbers are repeated in 2003.

* Oklahoma—Supreme Court, Court of Criminal Appeals, and Court of Appeals —2003 data not available. The 1998 numbers are repeated in 1999, 2000, 2001, 2002, and 2003 for the Supreme Court and Court of Appeals. The 1998 numbers are repeated for 1999, 2000, and 2001, and the 2002 number are repeated for 2003 for the Court of Criminal Appeals.

* South Carolina—Supreme Court—**Mandatory** filings and dispositions were counted differently in 1998. Disposed data were not available in 1999. The 1998 numbers were repeated for 1999.

*Wyoming—Supreme Court—2002 data not available. The 2001 numbers are repeated in 2002.

QUALIFYING FOOTNOTES:

An absence of a qualifying footnote indicates that the data are complete.

- A: The following courts' data are incomplete:
 - Arkansas—Supreme Court—Total **mandatory** filed and disposed data for 2002-2003 do not include **attorney disciplinary** cases and **certified questions** from the federal courts.
 - Colorado—Supreme Court—Total mandatory filed data for 1994-2003 and disposed data for 2003 do not include some disciplinary matters and some interlocutory decisions.
 - Maryland—Court of Appeals—Total mandatory filed data for 2001-2003 do not include some civil, criminal, and original proceedings.
 - Massachusetts—Supreme Judicial Court—Total **mandatory** filed and disposed data for 1994-1999 do not include **attorney disciplinary** and other cases filed in the "Single Justice" side of the court.
 - Mississippi—Court of Appeals—Total mandatory filed data for 2001 do not include some civil, criminal, and original proceedings, and interlocutory decisions.

Montana—Supreme Court—Total mandatory filed and disposed data for 1994-1998 do not include administrative agency, advisory opinions, and original proceedings.

Pennsylvania—Commonwealth Court—Total mandatory filed data for 1994-2003 and disposed data for 2001-2002 do not include some original proceedings and some administrative agency appeals.

B: The following courts' data are overinclusive:

Alabama—Supreme Court—Total mandatory disposed data for 2001 include discretionary petitions.

- Connecticut—Appellate Court—Total mandatory filed data for 1996-2003 include discretionary jurisdiction. Disposed data for 1994-2003 include discretionary dispositions.
- Delaware—Supreme Court—Total mandatory filed and disposed data for 1994-2000 include some discretionary petitions. Filed data for 1994-2000 include discretionary petitions that were granted.
- Illinois—Appellate Court—Total mandatory filed and disposed data for 1994-2003 include all discretionary petitions.
- Indiana—Court of Appelas—Total mandatory filed and disposed data for 2003 include all discretionary petitions.

Iowa—Supreme Court—Total mandatory filed and disposed data for 1994-2002 include discretionary original proceedings and discretionary administrative agency cases granted review and disposed. Filed data for 2003 include all discretionary petitions.

Kansas—Supreme Court—Total mandatory disposed data for 1994-2003 include all discretionary petitions.

—Court of Appeals—Total **mandatory** filed data for 1994-2002 include a few **discretionary petitions** that were **granted**. Filed data for 2003 include all **discretionary petitions**. Disposed data for 1994-2003 include all **discretionary petitions**.

- Maine—Supreme Judicial Court—Total mandatory filed and disposed data for 1994-2001 include discretionary petitions.
- Michigan—Court of Appeals—Total mandatory filed and disposed data for 1994-2000 include discretionary petitions.
- Mississippi—Supreme Court—Total mandatory filed data for 1996-2003 include all discretionary petitions.
- Nebraska—Supreme Court—Total mandatory filed data for 1994 include discretionary petitions. Disposed data for 1994-1998 include discretionary petitions.
 - —Court of Appeals—Total mandatory filed data for 1994-2002 include discretionary petitions. Disposed data for 1994-2001 data include discretionary petitions.
- New Mexico—Court of Appeals—Total mandatory disposed data for 1994-2002 include discretionary interlocutory decisions.
- New York—Appellate Divisions of Supreme Court—Total mandatory filed and disposed data for 1994-2003 include all discretionary petitions.
 - —Appellate Terms of Supreme Court—Total mandatory filed and disposed data for 1994-2003 include all discretionary petitions.
- Oregon—Supreme Court—Total mandatory disposed data for 1994-2000 include all discretionary petitions that were granted.
- Pennsylvania—Commonwealth Court—Total mandatory disposed data for 1994-2000 include some discretionary petitions.
- South Carolina—Supreme Court—Total **mandatory** disposed data for 1994-1996 and 2000 include **discretionary petitions**.
- South Dakota—Supreme Court—Total mandatory filed and disposed data for 1994-2003 include discretionary advisory opinions.
- Tennessee—Supreme Court—Total mandatory filed data for 1994-2000 include discretionary petitions that were granted. Disposed data for 1994-1998 and 2000 include discretionary petitions that were granted.

-Court of Appeals-Total mandatory filed and disposed data for 1994-2000 include discretionary petitions that were granted.

—Court of Criminal Appeals— Total **mandatory** filed and disposed data for 1994-1999 include **discretionary petitions** that were **granted**.

- Utah—Supreme Court—Total mandatory filed data for 1994-2003 and disposed data for 1992-2001 include all discretionary petitions.
- Court of Appeals—Total mandatory filed ata for 1994-2002 and disposed data in 1994-2001 include all discretionary petitions.
 Washington—Supreme Court—Total mandatory filed and disposed
- data for 1994-2003 include some discretionary petitions. Wisconsin—Court of Appeals—Total mandatory filed and disposed
- data for 1994-2003 include discretionary interlocutory decisions.
- C: The following courts' data are both incomplete and overinclusive:
 - Arkansas—Supreme Court—Total mandatory filed and disposed data for 1994-2001 include some discretionary petitions, but do not include mandatory attorney disciplinary cases and mandatory advisory opinions.
 - Idaho—Supreme Court—Total mandatory filed and disposed data for 1994-2003 include discretionary petitions that were granted, but do not include mandatory interlocutory decisions and mandatory advisory opinions.

TABLE 14: Discretionary Petitions in State Appellate Courts, 1994-2003

				Numbe	er of filings a	nd qualifying	footnotes			
State/Court name:	1994	1995	1996	1997	1998	1999	2000	2001	2002	2003
	Sta	ates with on	e or more co	ourt of last re	esort and on	e intermedia	ite appellate	court		
ALASKA										
Supreme Court Court of Appeals	199 51	200 51	185 48	200 59	238 43	187 45	194 34	192 36	157 35	189 40
Court of Appeals	51	51	40	57	45	45	54	50	55	40
ARIZONA	1 001	1 204	1 504	1 000	1 2/7	1 200	1 207	1.040	1 050	1 007
Supreme Court Court of Appeals	1,221 198	1,304 201	1,594 188	1,820 218	1,366 151	1,209 157	1,307 159	1,042 95	1,050 116	1,027 173
ARKANSAS										
Supreme Court	NA	NA	NA	877	877	478	453	477	446	467
Court of Appeals	NJ	NJ	NJ	NJ	NJ	136	164	164	145	134
CALIFORNIA										
Supreme Court	6,758	6,299	6,808	7,563	8,627	8,265	9,039	8,860	8,894	8,842
Courts of Appeal	7,119	7,403	8,069	8,879	9,116	8,915	8,895	8,654	8,454	8,606
COLORADO										
Supreme Court	1,115	1,197	1,218	1,332	1,317	1,378	1,485	1,278	1,257	1,300
Appellate Court	NJ	NJ	NJ	NJ	NJ	NJ	NJ	NJ	NJ	NJ
CONNECTICUT										
Supreme Court	120	274	363	453	472	365	394	442	499	484
Appellate Court	59	NA	NA	NA	NA	NA	NA	NA	NA	NA
FLORIDA										
Supreme Court	1,868	2,085	2,428	2,394	2,404	2,629	2,622	2,785	2,634	2,375
District Courts of Appeal	3,123	3,455	3,580	3,579	4,057	3,788	3,901	1,301	1,376	4,413
GEORGIA										
Supreme Court	1,246	1,399	1,257	1,362	1,226	1,148	1,210	1,214	1,190	1,272
Court of Appeals	611	419	483	479	455	434	420	413	435	453
HAWAII										
Supreme Court	38 NJ	23 NJ	32 NJ	86 NJ	92 NJ	78 NJ	79 NJ	70 NJ	67 NJ	79 NJ
Intermediate Ct. of Ap.	U	ГИ	IJ	ЦЛ	IJ	IJ	ГИ	ЦЛ	ЦЛ	IJЛ
IDAHO										
Supreme Court	127	96	127	107	90	82	114	187	184	203
Court of Appeals	NJ	NJ	NJ	NJ	NJ	NJ	NJ	NJ	NJ	NJ
ILLINOIS										
Supreme Court Appellate Court	1,895 NA	2,121 NA	2,374 NA	2,308 NA	2,309 NA	2,200 NA	2,245 NA	2,325 NA	2,579 NA	2,304 NA
Appenate Court	NA.	NA	NA	NA	NA	NA	NA	NA	NA	NA
IOWA										
Supreme Court Court of Appeals	NA NJ	NA NJ	NA NJ	NA NJ	NA NJ	NA NJ	NA NJ	NA NJ	NA NJ	NA NJ
Court of Appeals	LNI	UI	UI	UI	U	U	UJ	UI	LNI	IND
KANSAS					4 6 1 6					
Supreme Court	525	566	604	786	1,019	981 N A	1,087	879 NA	883 N A	748 NA
Court of Appeals	NA	NA	NA	NA	NA	NA	29	NA	NA	NA
KENTUCKY										
Supreme Court	724	806	707	751	779	803	847	763	742	736
Court of Appeals	108	105	102	105	106	84	76	92	75	101

				na quantynig					
1994	1995	1996	1997	1998	1999	2000	2001	2002	2003
212	199	176	206	215	199	179	166	177	177
56	56	51	66	48	38	30	38	36	39
1,220	1,354	1,555	1,500	1,175	1,287	1,196	1,170	1,091	1,017
180	260	193	205	172	163	139	101	111	145
NA	NA	NA	799	424	487	448	475	436	485
NJ	NJ	NJ	NJ	NJ	140	161	164	138	131
6,783	6,554	6,524	7,406	8,219	8,599	8,868	9,036	8,781	8,625
7,290	7,531	8,146	NA	9,496	9,422	9,466	9,096	8,348	8,407
1,290 B	1,316 B	1,369 B	1,432 B	1,561 B	1,615 B	1,563 B	1,425 B	1,415 B	1,333
NA	NJ	NJ	NJ	NJ	NJ	NJ	NJ	NJ	NJ
255	238	238	NA	260	216	426	475 B	539 B	548 E
NA	NA	NA	NA	NA	NA	NA	NA	NA	NA
1,931	2,017	2,448	2,238	2,365	2,422	2,417	2,809	2,838	2,168
2,745	3,326	3,352	3,221	3,475	4,402	3,784	NA	1,237	4,394
992	1,398	1,257	1,330	1,545	1,066	1,171	1,205	1,479	1,790 E
559	595	502	481	455	438	419	451	416	453
42	22	32	86	88	82	80	68	69	75
NJ	NJ	NJ	NJ	NJ	NJ	NJ	NJ	NJ	NJ
112	114	125	105	82	86	109	165	198	195 <i>/</i>
NJ	NJ	NJ	NJ	NJ	NJ	NJ	NJ	NJ	NJ
1,793	2,193	2,118	2,247	2,200	2,208	2,238	2,051	2,407	2,516
NA	NA	NA	NA	NA	NA	NA	NA	NA	NA
186 A	183 A	171	NA	NA	1,694 *	1,822 A	2,201	1,989	1,966
NJ	NJ	NJ	NJ	NJ	NJ	NJ	NJ	NJ	NJ
NA	NA	NA	NA	NA	NA	NA	NA	NA	NA
NA	NA	NA	NA	NA	NA	NA	NA	NA	NA
735	678	700	720	749	746	793	702	725	752
103	109	116	101	106	93	74	83	86	80

Number of dispositions and qualifying footnotes

TABLE 14: Discretionary Petitions in State Appellate Courts, 1994-2003 (continued)

				Number	r of filings an	d qualifying f	ootnotes			
State/Court name:	1994	1995	1996	1997	1998	1999	2000	2001	2002	2003
LOUISIANA Supreme Court Courts of Appeal	3,028 5,084	3,000 5,373	2,955 5,426	3,068 6,134	3,038 6,375	3,457 6,901	3,378 6,127	3,230 5,926	3,029 5,956	3,312 6,257
MARYLAND Court of Appeals Court of Spec. Appeals	688 350	772 509	745 378	683 436	707 428	702 392	741 324	700 441	721 568	700 423
MASSACHUSETTS Supreme Judicial Court Appeals Court	684 A 1,016	753 A 988	728 A 945	768 A NA	980 A 944	781 A NA	706 768	750 751	752 741	752 693
MICHIGAN Supreme Court Court of Appeals	3,182 2,668	3,172 2,768	2,768 3,325	2,844 3,407	2,426 3,469	2,242 3,517	2,154 3,367	2,262 3,028	2,271 3,047	2,276 3,100
MINNESOTA Supreme Court Court of Appeals	774 76	785 51	743 65	741 51	680 65	656 35	622 116	691 100	674 91	596 96
MISSISSIPPI Supreme Court Court of Appeals	60 NC	84 NJ	NA NJ	NA NJ	NA NJ	NA NJ	NA NJ	NA NJ	302 NJ	344 NA
MISSOURI Supreme Court Court of Appeals	781 NJ	791 NJ	690 NJ	645 NJ	586 NJ	577 NJ	786 NJ	752 NJ	623 NJ	563 NJ
NEBRASKA Supreme Court Court of Appeals	192 NA	347 NJ	240 NJ	282 NJ	374 NJ	306 NJ	247 NJ	209 NJ	328 NJ	356 NJ
NEW JERSEY Supreme Court Appellate Div. of Super.	2,953 0	3,038 0	3,060 0	3,340 0	3,248 0	2,969 0	3,111 0	2,812 0	2,949 0	3,108 0
NEW MEXICO Supreme Court Court of Appeals	629 56	613 51	649 55	650 48	736 44	513 60	544 86	531 70	515 85	535 76
NORTH CAROLINA Supreme Court Court of Appeals	489 390	471 428	502 462	544 523	547 582	609 633	577 676	634 762	662 768	677 825
OKLAHOMA Supreme Court Court of Criminal Appeals Court of Appeals	512 NA NJ	578 NA NJ	507 NA NJ	436 NA NJ	502 NA NJ	502 * NA NJ	502 * NA NJ	502 * NJ NJ	502 * NJ NJ	502 NJ NJ
OHIO Supreme Court Court of Appeals	1,957 NJ	1,861 NJ	1,945 NJ	1,839 NJ	1,848 NJ	1,653 NJ	1,735 NJ	1,609 NJ	1,529 NJ	1,601 NJ
OREGON Supreme Court Court of Appeals	801 NJ	768 NJ	736 NJ	918 NJ	962 NJ	1,037 NJ	1,037 NJ	735 NJ	701 NJ	805 NJ
PUERTO RICO Supreme Court Circuit Court of Appeals	NA NC	1,038 1,076	393 1,200	627 2,042	1,047 2,276	1,002 2,121	1,120 2,416	1,138 3,890	1,029 2,349	1,012 2,564

		Number of		ana quaniying	giounoies				
1994	1995	1996	1997	1998	1999	2000	2001	2002	2003
2,832	2,758	3,401	3,400	3,230	3,131	2,842	3,144	3,232	3,172
4,659	5,325	5,502	6,351	6,610	6,984	6,325	6,308	6,426	6,678
767	708	769	784	707	702	712	712	718	707
332	509	378	436	446	392	324	441	568	423
NA	734	728	768	794	781	422	667	633	633 *
996	988	945	NA	944	NA	768	751	741	693
2,516 B	2,799 B	2,898	2,736	2,987	2,568	2,300	2,357	2,052	2,427
NA	NA	NA	NA	NA	3,476	3,699	NA	3,014	3,134
628	747	770	721	NA	573	666	80	83	102
53	54	65	51	54	33	118	90	98	53
38	73	297	NA	NA	NA	NA	238	289	334
NC	NJ	NJ	NJ	NJ	NJ	NJ	NJ	NJ	NJ
712	776	668	522	581	603	764	760	616	598
NJ	NJ	UJ	NJ	NJ	NJ	NJ	NJ	NJ	NJ
NA	NA	NA	NA	NA	327	377	259	311 B	282 E
NJ	NJ	NJ	NJ	NJ	NJ	NJ	NJ	NJ	NJ
2,806	2,958	3,070	3,311	3,343	2,808	3,084	2,901	3,009	3,047
NA	0	0	0	0	0	0	0	0	0
436	632	641	650	692	513	528	532	457	509
0	NA	NA	NA	NJ	NJ	NJ	NA	NA	NA
317	470	443	556	500	616	632	635	601	718
307	376	401	459	523	563	597	690	715	748
652	592	384	431	502	502 *	502 *	502 *	502 *	502 *
NA	NA	NA	NA	NA	NA	NJ	NJ	NJ	NJ
NJ	NJ	NJ	NJ	NJ	NJ	NJ	NJ	NJ	NJ
1,700	1,698	1,831	1,759	1,663	1,565	1,603	1,543	1,365	1,569
NJ	NJ	NJ	NJ	NJ	NJ	NJ	NJ	NJ	NJ
797	732	732	684	929	1,013	1,013	803	808	792
NJ	NJ	NJ	NJ	NJ	NJ	NJ	NJ	NJ	NJ
NA	1,220	487	631	879	1,085	1,136	1,143	1,084	925
NC	670	1,041	1,594	2,524	2,278	2,419	3,954	2,344	2,431

Number of dispositions and qualifying footnotes

TABLE 14: Discretionary Petitions in State Appellate Courts, 1994-2003 (continued)

	Number of filings and qualifying footnotes										
State/Court name:	1994	1995	1996	1997	1998	1999	2000	2001	2002	2003	
SOUTH CAROLINA Supreme Court Court of Appeals	50 NJ	61 NJ	197 NJ	646 * NJ	977 NJ	1,109 NJ	1,066 NJ	1,042 NJ	1,185 NJ	1,353 NJ	
TEXAS Supreme Court Court of Criminal Appeals Courts of Appeal	1,394 5 1,477 NJ	1,407 1,439 NJ	1,340 1,847 NJ	1,373 1,677 NJ	1,829 1,983 NJ	1,818 2,060 NJ	1,376 2,271 NJ	1,301 2,036 NJ	1,295 1,951 NJ	1,275 1,742 NJ	
UTAH Supreme Court Court of Appeals	136 NA	NA NA	NA NJ								
VIRGINIA Supreme Court Court of Appeals	2,169 1,989	2,285 2,259	1,546 2,379	2,671 2,337	2,576 2,371	2,881 2,415	2,878 2,445	2,901 2,766	3,026 2,677	2,985 2,591	
WASHINGTON Supreme Court Court of Appeals	1,142 <i>4</i> 399	A 1,073 A 455	1,135 A 504	1,268 A 430	1,146 A 442	1,355 A 350	1,458 A 391	1,319 A 433	1,297 A 396	1,422 A 386	
WISCONSIN Supreme Court Court of Appeals	1,158 NA	1,123 NA	1,217 NA	1,124 NA	1,189 NA	1,101 NA	1,185 NA	1,198 NA	1,126 NA	1,184 NA	
			State	es with no in	itermediate a	appellate co	urt				
DELAWARE Supreme Court	0	0	0	0	0	0	0	0	0	0	
DISTRICT OF COLUMBIA Court of Appeals	18	16	28	23	25	26	45	55	54	52	
MAINE Supreme Judicial Court	NA	NA	NA	NA	NA	NA	257	192	178	157	
MONTANA Supreme Court	111	67	101	NA	144	53	288	347	214	300	
NEVADA Supreme Court	NJ	NJ	NJ	NJ	NJ	NJ	NJ	NJ	NJ	NJ	
NEW HAMPSHIRE Supreme Court	880	892	850	915	839	826	834	766	813	842	
NORTH DAKOTA Supreme Court	25	26	28	15	20	12	16	22	23	13	
RHODE ISLAND Supreme Court	297	285	268	210	212	191	163	312	415	393	
SOUTH DAKOTA Supreme Court	57 A	A 67 A	53 A	56 A	54 A	62 A	42 A	58 A	74 A	49 A	
VERMONT Supreme Court	23	35	20	24	25	29	27	26	16	29	

		Number of d	ispositions al	na quainying	prootnotes				
1994	1995	1996	1997	1998	1999	2000	2001	2002	2003
NA NJ	NA NJ	NA NJ	1,239 NJ	732 NJ	732 NJ	1,045 NJ	1,164 NJ	1,322 NJ	1,236 NJ
1,574 1,666 NJ	1,376 1,452 NJ	1,362 2,002 NJ	1,308 1,644 NJ	1,466 1,866 NJ	1,454 2,319 NJ	1,381 2,578 NJ	1,297 2,128 NJ	1,306 2,017 NJ	1,274 1,708 NJ
NA NA	106 NA	NA NA	NA NJ						
1,446 2,491	2,260 2,505	2,382 2,460	2,619 2,306	2,769 2,303	2,810 2,458	2,797 2,554	3,007 2,320	2,992 2,691	3,006 2,649
1,058 A 374	1,044 A 385	1,076 A 460	1,180 A 499	1,236 464	1,259 386	1,332 A 340	1,535 A 458	1,253 A 413	1,336 A 353
888 NA	1,008 NA	1,181 NA	1,142 NA	1,177 NA	1,128 NA	1,170 NA	1,192 NA	1,148 NA	1,039 B NA
0	0	0	0	0	0	0	0	0	0
46	13	22	26	19	37	44	52	57	53
NA	NA	NA	NA	NA	NA	256	188	259	147
117	81	186	NA	128	106	252	322	198	270
NJ									
662	875	857	907	767	826	717	1,014	939	893
NA	26	31	17	17	12	22	30	26	13
292	304	302	219	234	208	185	266	422	403
NA									
26	33	23	23	24	29	28	24	13	29

Number of dispositions and qualifying footnotes

TABLE 14:	Discretionary Pe	etitions in State	Appellate Courts,	1994-2003 (continued)

	Number of filings and qualifying footnotes											
State/Court name:	1994	1995	1996	1997	1998	1999	2000	2001	2002	2003		
WEST VIRGINIA												
Supreme Court of Appeals	2,442	2,691	3,099	3,114	3,415	3,539	3,029	2,650	2,653	2,854		
WYOMING												
Supreme Court	NJ	NJ	NJ	NJ	NJ	NJ	NJ	NJ	NJ	NJ		
	Sta	tes with one	court of las	t resort and	two interme	diate appella	te courts					
ALABAMA												
Supreme Court	708	797	915	956	967	1,107	1,224	NA	1,130	1,025		
Court of Civil Appeals	NJ s NJ	NJ NJ	NJ NJ	NJ NJ	NJ NJ	NJ NJ	NJ NJ	NJ NJ	UN NJ	NJ NJ		
Court of Criminal Appeals	S INJ	IЛЛ	IJ	IJ	IJ	IJ	ИJ	IЛЛ	ГИЛ	IJ		
INDIANA												
Supreme Court	672	818	817	711	733	815	827	801	748	902		
Court of Appeals Tax Court	NA NJ	NA NJ	NA NJ	NA NJ	NA NJ	NA NJ	NA NJ	NA NJ	NA NJ	NA NJ		
	NJ	145	145	145	145	145	145	145	115	115		
NEW YORK												
Court of Appeals	4,588	4,861	4,582	4,647	4,466	4,320	4,381	4,266	3,986	3,920		
Appellate Div. Appellate Terms	NA NA	NA NA	NA NA	NA NA	NA NA	NA NA	NA NA	NA NA	NA NA	NA NA		
Appendie Terms	N/A	NA	N/A	N/A	N/A	N/A	N/A	NA	NA	N/A		
PENNSYLVANIA												
Supreme Court	2,695	3,009	2,870	2,890	3,113	3,496	2,884	2,767	2,701	2,584		
Superior Court Commonwealth Court	NJ 151	NJ 172	NJ 110	NJ 997	NJ NA	NJ NA	NJ NA	NJ NA	NJ 63	NJ 95		
	101	172	ΠU	771	NA	NA	NA	NA	03	CK		
TENNESSEE												
Supreme Court	828	903	859	954	1,134	1,001	989	980	1,056	1,105		
Court of Appeals Court of Criminal Appeals	264 s 174	242 166	273 175	233 136	288 NA	260 107	282 86	214 126	269 133	252 129		
Court of Chiminal Appeals	5 1/4	100	C/I	130	NA	107	öÖ	120	133	129		

6.611

.

COURT TYPE:

COLR = Court of last resort

IAC = Intermediate appellate court

NOTE:

- NA = Indicates that the data are unavailable.
- NC = Indicates that the court did not exist during that year.
- NJ = Indicates that the court does not have jurisdiction.

*Massachusetts—Supreme Judicial Court—2003 data not available. The 2002 numbers are repeated in 2003.

* Oklahoma—Supreme Court, Court of Criminal Appeals, and Court of Appeals —2003 data not available. The 1998 numbers are repeated in 1999, 2000, 2001, 2002, and 2003 for the Supreme Court and Court of Appeals. The 1998 numbers are repeated for 1999, 2000, and 2001, and the 2002 number are repeated for 2003 for the Court of Criminal Appeals. * South Carolina—Supreme Court—**Discretionary petitions** were counted differently in 1997.

QUALIFYING FOOTNOTES:

An absence of a qualifying footnote indicates that the data are complete.

- A: The following courts' data are incomplete:
 - Idaho—Supreme Court—Total discretionary petitions filed and disposed data do not include original proceedings.
 - Iowa—Supreme Court—Total discretionary petitions disposed data for 1994-1995 and 2000 do not include some original proceedings.
 - Massachusetts—Supreme Judicial Court—Total discretionary petitions filed data for 1994-1999 do not include certain cases filed in the "Single Justice" side of the court, in which a single justice was asked to allow a certain type of interlocutory appeal to proceed (which, if allowed, could be sent to either appellate court) or to allow an appeal from the denial of a motion for new trial in certain capital cases.

		Number of c	lispositions a	and qualifying	g footnotes				
1994	1995	1996	1997	1998	1999	2000	2001	2002	2003
2,100	2,098	2,583	3,085	3,488	3,089 A	1,412 A	3,703 A	2,686	2,285
NJ	NJ	NJ	NJ	NJ	NJ	NJ	NJ	NJ	NJ
659	807	882	915	918	901	1,386	N A	1,193	1,089
NJ	NJ	NJ	NJ	NJ	NJ	NJ	NJ	NJ	NJ
NJ	NJ	NJ	NJ	NJ	NJ	NJ	NJ	NJ	NJ
641	723	813	752	742	805	904	748	796	871
87	NA	NA	NA	NA	NA	NA	NA	NA	NA
NJ	NJ	NJ	NJ	NA	NA	NJ	NJ	NJ	NJ
4,303	4,872	4,796	4,572	4,532	4,321	4,256	4,314	4,076	3,978
NA	NA	NA	NA	NA	NA	NA	NA	NA	NA
NA	NA	NA	NA	NA	NA	NA	NA	NA	NA
3,340	2,850	2,724	2,943	2,798	3,709	2,996	2,693	2,763	2,353
NJ	NJ	NJ	NJ	NJ	NJ	NJ	NJ	NJ	NJ
NA	NA	NA	1,065	NA	NA	NA	NA	NA	NA
760	785	870	639	921	1,028	817	982	1,014	1,120
194	182	196	424	250	131	80	152	239	241
128	118	115	104	NA	101	74	88	126	122

 South Dakota—Supreme Court—Total discretionary petitions filed data for 1994-2003 do not include some advisory opinions.
 Washington—Supreme Court—Total discretionary petitions filed and disposed data for 1994-2003 do not include some civil and criminal discretionary petition cases.

West Virginia—Supreme Court of Appeals—Total discretionary petitions disposed data for 1999-2001 are not complete.

B: The following courts' data are overinclusive:

Colorado—Supreme Court—Total discretionary petitions disposed data for 1994-2002 include mandatory jurisdiction cases. Connecticut—Supreme Court—Total discretionary petitions dis-

posed data for 2001-2003 include all mandatory jurisdiction cases.

Georgia—Supreme Court—Total discretionary petitions disposed data for 2003 include all mandatory jurisdiction cases.

Michigan—Supreme Court—Total **discretionary petitions** disposed data for 1994-1995 include all **mandatory jurisdiction** cases.

Nebraska—Supreme Court—Total discretionary petitions disposed data for 2002-2003 include all mandatory jurisdiction cases. Wisconsin—Supreme Court—Total discretionary petitions disposed data for 2003 include all mandatory jurisdiction cases.

		Number of incoming cases and qualifying footnotes								
State/Court name:	1994	1995	1996	1997	1998	1999	2000	2001	2002	2003
ALABAMA Circuit	37,695	40,219	42,551	43,596	47,869	43,340	34,707	35,451	36,173	39,587
ALASKA Superior	2,696 A	2,778 A	3,228	3,362	3,588	3,429	3,618	3,337	3,550	4,056
ARIZONA Superior	28,522	30,299	30,817	34,649	39,513	38,262	40,208	43,462	45,322	50,884
ARKANSAS Circuit	35,432	39,273	38,866	39,350	45,925	44,717	48,930	50,903	53,986	56,988
CALIFORNIA Superior	247,589 A	256,959 A	245,587 A	251,575 A	260,311 A	246,306 A	238,685 A	237,491 A	242,760 A	246,034 A
COLORADO District	23,478	26,852	29,994	32,457	38,419	37,144	35,767	36,859	39,146	41,257
CONNECTICUT Superior	37,940 A	39,243 A	37,662 A	38,995 A	37,331 A	36,158 A	33,745 A	33,762 A	36,286 A	36,450 A
DISTRICT OF COLUM Superior	IBIA 17,203	15,240	15,439	13,378	12,594	11,874	10,308	10,234	10,184	9,911
FLORIDA Circuit	177,457	187,207	197,230	199,658	191,067	196,986	193,845	198,822	204,474	302,038
GEORGIA Superior	64,206	66,648	66,375	73,011	74,872	73,476	73,897 B	74,326 B	84,980 B	86,838 B
HAWAII Circuit	4,390 B	4,620 B	4,350 B	4,823 B	5,104 B	4,444 B	4,360 B	4,603 B	4,752 B	4,059
IDAHO District	8,847	10,295	9,663	10,009	10,919	10,531	10,521	11,266	11,300	11,662
ILLINOIS Circuit	81,647 A	88,772 A	90,902 A	97,764 A	101,399 A	91,103 A	97,077 A	101,463 A	103,642 A	96,320 A
INDIANA Superior and Circuit	40,977	44,193	47,451	43,397	51,056	54,548	55,371	60,381	64,626	61,820
IOWA District	14,719	16,603	18,510	19,228	20,729	20,508	22,036	23,402	26,423	26,314
KANSAS District	14,423	15,267	17,150	17,831	17,653	19,007	17,234	16,876	17,437	18,527
KENTUCKY Circuit	17,844 B	18,739 B	19,128 B	20,102 B	20,752 B	21,770 B	22,041 B	22,934 B	24,788 B	26,884 B
LOUISIANA District	31,907 A	30,006 A	48,507 A	46,051 A	54,726 A	48,172 A	53,584 A	54,012 A	53,482 A	60,065 A
MAINE Superior District	3,629 3,898	3,619 3,535	3,473 3,690	3,549 3,906	3,522 4,095	3,517 NA	NA NA	NA NA	NA NA	NA NA

TABLE 15: Felony Caseload in State Trial Courts of General Jurisdiction, 1994-2003

		Number of incoming cases and qualifying footnotes										
State/Court name:	1994	1995	1996	1997	1998	1999	2000	2001	2002	2003		
MARYLAND Circuit	63,854 B	63,415 B	64,061 B	63,001 B	66,033 B	66,537 B	68,418 B	72,197 B	71,821 B	71,025 B		
MASSACHUSETTS Superior Court	8,089	7,999	8,101	8,064	8,334	8,840	5,018	5,009	5,621	5,613		
MICHIGAN Circuit	67,207 B	68,865 B	71,812 B	70,957 B	71,878 B	61,611 B	63,585 B	65,582 B	66,708	65,728		
MINNESOTA District	18,183 A	18,456 A	18,927 A	20,272 A	21,555 A	21,420 A	22,262 A	24,448 A	27,785 A	29,125		
MISSOURI Circuit	67,571	76,235	81,198	84,131	87,803	80,889	81,511	84,468	94,281	93,514		
NEBRASKA District	5,376 B	5,833 B	6,238 B	6,733 B	7,276 B	7,103 B	7,642 B	7,786 B	8,678 B	8,509 B		
NEVADA District	NA	NA	NA	NA	NA	NA	10,284 A	9,950	9,856	9,657		
NEW HAMPSHIRE Superior	6,114	6,036	6,302	6,406	6,031	6,701	6,680	7,914	7,902	9,351		
NEW JERSEY Superior	47,228	46,652	46,437	48,208	49,807	49,075	46,000	51,225	53,295	53,222		
NEW MEXICO District	10,757	12,471	13,854	13,675	14,736	16,186	17,077	19,237	18,893	19,784		
NEW YORK Supreme and County	71,419 B	68,326 B	68,067 B	63,339 B	63,329 B	55,425 B	53,932 B	52,500 B	53,264 B	53,584 B		
NORTH CAROLINA Superior	83,823	83,417	83,212	88,349	92,672	94,517	93,602	95,953	100,729	100,837		
NORTH DAKOTA District	1,840	2,428	3,614	3,223	3,979	4,139	4,500	5,084	5,937	6,296		
OHIO Court of Common Pleas	64,766	67,266	66,850	62,530	64,219	66,689	68,923	76,830	79,063	84,507		
OKLAHOMA District†	36,432 B	40,455 B	38,254 B	45,995 B								
OREGON Circuit	30,725	33,457	30,797	33,719	39,587	37,459	35,727	35,712	36,411	35,176		
PENNSYLVANIA Court of Common Pleas†		143,588 B	144,251 B	149,123 B	155,460 B	155,089 B	162,414 B	167,773 B	173,141 C	170,197 C		
PUERTO RICO Court of First Instance	37,779	35,719	35,473	33,073	37,870	37,183	35,327	36,906	39,333	38,522		

TABLE 15: Fel	y Caseload in State Trial Courts of General Jurisdiction, 1994-2003 (continued)

TABLE 15: F	Felony Caseload in	State Trial Courts of	General Jurisdiction,	1994-2003 (continued)

		Number of incoming cases and qualifying footnotes									
State/Court name:	1994	1995	1996	1997	1998	1999	2000	2001	2002	2003	
RHODE ISLAND Superior	5,682	6,045	6,155	5,698	5,703	4,948	5,554	5,595	5,628	6,026	
SOUTH DAKOTA Circuit	5,467	5,927	5,998	6,099	5,703	5,315	5,698	5,422	6,784	6,277	
TENNESSEE Circuit, Criminal, and Chancery	68,690 B	61,977 B	88,057 B	69,190 B	72,495 B	72,171 B	72,234 B	73,154 B	64,395 C	95,964 C	
TEXAS District	154,257 A	140,381 A	139,529 A	145,748 A	148,965 A	144,365 A	157,430 A	154,116 A	169,212 A	241,525 A	
UTAH District	15,525	19,686	20,996	18,240	17,889	17,520	18,438	17,324	17,269	20,001	
VERMONT District Superior	2,842 1	3,018 1	3,010 1	3,435 0	3,368 2	3,311 1	3,447 0	3,243 2	3,654 1	3,940 0	
VIRGINIA Circuit	77,104	81,328	81,819	88,269	95,806	96,584	105,909	108,164	112,107	115,013 B	
WASHINGTON Superior	28,728	32,296	31,035	34,103	37,592	37,995	39,694	41,387	41,908	44,311	
WEST VIRGINIA Circuit	4,604	4,167	4,424	4,819	4,744	4,751	4,349	5,042	4,871	5,631	
WISCONSIN Circuit	18,777 A	24,246 A	28,388 A	29,117 A	28,236 A	27,184	29,344	31,192	30,564 A	55,108 A	
WYOMING District†	1,733 A	1,789 A	1,835 A	1,983 A	1,993 A	1,449 A	1,963	1,963	1,963	2,115	

c ·

.

.

States that do not appear were unable to provide data.

NA = Data were unavailable or not comparable.

QUALIFYING FOOTNOTES:

The absence of a qualifying footnote indicates that data are complete.

† 1997 data for Oklahoma are repeated for 1998-2003 since data were not available. 2003 data for Pennsylvania are preliminary. 2000 data for Wyoming are repeated for 2001-2002 since data were not available.

A: The following courts' data are incomplete:

Alaska—Superior Court—Total **felony** incoming data for 1994-1995 do not include **DWI/DUI** cases.

California—Superior Court—Total **felony** incoming data for 1994 and 1996 do not include partial data from three courts. Data for 1995 do not include data from two courts. Data for 1997 do not include partial data from five courts. Data for 1998 do not include partial data from six courts. Data for 1999-2003 do not include partial year data from several courts.

- Connecticut—Superior Court—Total **felony** incoming data for 1994-2003 do not include **DWI/DUI** cases.
- Illinois—Circuit Court—Total **felony** incoming data for 1994-2003 do not include **DWI/DUI** cases.
- Louisiana—District Court—Total **felony** incoming data for 1994-2003 do not include **DWI/DUI** cases.
- Minnesota—District Court—Total **felony** incoming data for 1994-2002 do not include **DWI/DUI** cases.
- Nevada—District Court—Total **felony** incoming data for 2000 do not include partial data from several courts.
- Texas—District Court—Total **felony** incoming data for 1994-2003 do not include data from several courts.
- Wisconsin—Circuit Court—Total felony incoming data for 1994-1998 and 2002-2003 do not include DWI/DUI cases. Data for 1994 also do not include some felony cases.
- Wyoming—District Court—Total felony incoming data for 1996 do not include cases from two counties. For 1994-1995 and 1997-1999, one county did not report.

B: The following courts' data are overinclusive:

- Georgia—Superior Court—Total **felony** incoming data for 2000-2003 include **criminal appeals** cases.
- Hawaii—Circuit Court—Total **felony** incoming data for 1994-2002 include **misdemeanor** cases.
- Kentucky—Circuit Court—Total **felony** incoming data for 1994-2003 include **misdemeanor** cases.
- Maryland—Circuit Court—Total felony incoming data for 1994-2003 include misdemeanor, some criminal appeals, and other criminal cases.
- Michigan—Circuit Court—Total **felony** incoming data for 1994-2001 include **other criminal** cases.
- Nebraska—District Court—Total **felony** incoming data for 1994-2003 include **misdemeanor** cases.
- New York—Supreme and County Courts—Total **felony** incoming data for 1994-2003 include **criminal appeals** cases. Data for 1994-2002 also include **misdemeanor** cases.
- Oklahoma—District Court—Total **felony** incoming data for 1994-1997 include some **other criminal** cases.
- Pennsylvania—Court of Common Pleas—Total **felony** incoming data for 1994-2002 include **misdemeanor** and some **criminal appeals** cases.
- Tennessee—Circuit, Criminal, and Chancery Court—Total felony incoming data for 1994-1996 include misdemeanor and some criminal appeals cases. Data for 1997-2001 include misdemeanor DWI/ DUI cases.

C: The following courts' data are incomplete and overinclusive:

Parsylveria Cort of CommPlexe Total hy incoming data for 2003 include **misdemeanor** cases, but do not include partial data from one county.

Tennessee—Circuit, Criminal, and Chancery Court—Total **felony** incoming data for 2002 include **misdemeanor DWI/DUI** cases, but do not include partial data from one county. Data from 2003 include **misdemeanor and criminal appeals** cases, but do not include data from one county.

	Number of incoming cases and qualifying footnotes									
State/Court name:	1994	1995	1996	1997	1998	1999	2000	2001	2002	2003
ALABAMA Circuit	10,893 B	12,254 B	16,658 B	13,202 B	13,112 B	12,124	11,644	11,791	12,073	NA
ALASKA Superior	875	1,024	1,005	1,048	1,026	986	926	1,105	1,077	1,098
ARIZONA Superior*	22,815	13,776	15,116	14,934	15,006	13,480	12,250	11,853	12,246	13,068
ARKANSAS Circuit	5,298	5,254	5,180	4,586	4,331	4,252	4,401	4,834	5,293	5,794
CALIFORNIA Superior	83,721 A	79,490 A	77,402 A	70,039 A	68,297 A	69,666 A	71,141 A	77,205 A	81,787 A	78,836 A
COLORADO District	4,977	4,731	4,763	4,994	4,984	4,882	5,106	4,957	5,286	5,986
CONNECTICUT Superior	15,642	17,932	19,211	19,903	20,036	18,887	18,506	17,562	17,398	17,509
FLORIDA Circuit	43,045	46,025	46,239	47,996	45,886	47,045	49,284	47,339	39,937 A	47,662
HAWAII Circuit	2,517 A	2,934 A	2,468 A	2,205 A	2,105 A	1,824	1,712	1,696	1,682	1,647
IDAHO District	1,221	1,176	1,423	1,363	1,391	1,600	1,474	1,617	1,492	1,520
INDIANA Superior and Circuit	13,473	13,366	13,032	13,033	12,412	12,665	13,902	12,685	13,369	11,845
IOWA District	NA	NA	NA	NA	NA	NA	NA	NA	5,146	4,778
KANSAS District	4,282	5,082	5,641	6,194	6,358	5,762	5,464	4,853	4,850	4,019
MAINE Superior	1,740	1,819	1,657	1,572	1,386	1,271	1,253	1,162	1,113	1,239
MARYLAND Circuit	14,485 A	15,427 A	15,540 A	15,517 A	14,769 A	13,458 A	11,631 A	11,050 A	11,897 A	11,648 A
MASSACHUSETTS Superior Court	13,774	13,854	12,982	12,299	11,602	11,127	8,003	8,808	8,269	8,850
MICHIGAN Circuit Court of Claims	39,538 NA	30,372 NA	52,270 NA	24,891 NA	23,800 NA	22,509 NA	22,243 NA	22,623 NA	21,382 48 A	20,573 40 A
MINNESOTA District	6,751	6,919	6,887	7,312	6,748	6,088	5,552	5,916	5,892	5,742
MISSISSIPPI Circuit†	NA	NA	NA	5,602	5,629	5,097	5,097	5,097	5,660	7,952

TABLE 16: Tort Caseload in State Trial Courts of General Jurisdiction, 1994-2003

		Number of incoming cases and qualifying footnotes									
State/Court name:	1994	1995	1996	1997	1998	1999	2000	2001	2002	2003	
MISSOURI Circuit	16,960	17,506	19,495	19,344	20,757	18,953	19,061	18,627	19,385	20,109	
NEVADA District	7,032	7,444	8,432	8,691	8,116	7,486	7,477 A	7,301	7,359	7,832	
NEW HAMPSHIRE Superior	NA	NA	NA	NA	2,021 A	1,911 A	1,882 A	1,927 A	1,879 A	1,847 A	
NEW JERSEY Superior	63,538 A	60,234 A	57,627 A	57,955 A	82,817	79,142	74,472	69,484	71,692	67,609	
NEW MEXICO District	4,842	5,159	5,437	5,364	4,940	5,247	4,851	3,381	3,800	3,826	
NEW YORK Supreme and County	75,298	81,265	84,126	82,514	81,794	80,863	78,323	80,593	82,013	80,734	
NORTH CAROLINA Superior	9,739	10,256	10,536	10,588	10,683	10,098	9,977	9,456	9,456	9,417	
NORTH DAKOTA District	535	685	531	563	717	638	619	562	614	476	
OHIO Court of Common Pleas	31,181	33,371	36,896	50,472	31,298	31,873	30,197	32,111	33,091	32,032	
OREGON Circuit	7,960	8,374	8,526	8,138	7,369	7,120	6,516	7,009	7,235	7,404	
PENNSYLVANIA Court of Common Pleas†	NA	NA	NA	NA	NA	NA	NA	NA	NA	1,989 A	
PUERTO RICO Court of First Instance	9,803 B	10,236 A	10,024 A	10,311 A	10,788 A	9,834 A	9,950 A	10,211 A	10,279 A	8,900	
RHODE ISLAND Superior	NA	NA	3,923	3,537	3,495	3,496	3,409	3,516	3,415	NA	
TENNESSEE Circuit, Criminal, a Chancery	ind 12,221	13,726	14,054	14,481	13,873	12,186	11,891	12,523	12,166	12,837	
TEXAS District	48,631 A	51,544 A	46,493 A	42,954 A	40,385 A	35,668 A	34,224 A	33,545 A	34,690 A	43,165 A	
UTAH District	1,928 B	2,058 B	1,686	1,827	1,849	2,386	2,303	2,200	2,165	2,493	
WASHINGTON Superior	11,950	12,850	12,776	12,552	12,290	11,674	11,277	10,849	11,483	11,982	
WEST VIRGINIA Circuit	NA	NA	NA	1,015 A	1,349 A	1,050 A	2,604 A	1,287 A	669 A	627 A	

TABLE 16: Tort Caseload in State Trial Courts of General Jurisdiction, 1994-2003 (continued)

(continued on next page)

TABLE 16: Tort Caseload in State Trial Courts of General Jurisdiction, 1994-2003 (continued)

		Number of incoming cases and qualifying footnotes								
State/Court name:	<u>1994</u>	<u>1995</u>	<u>1996</u>	<u>1997</u>	<u>1998</u>	<u>1999</u>	<u>2000</u>	<u>2001</u>	<u>2002</u>	<u>2003</u>
WISCONSIN Circuit	9,583	10,559	6,285	8,495	8,725	8,283	7,713	7,947	NA	NA
WYOMING District†	530 A	505 A	611 A	605 A	536 A	420 A	493	493	493	568

States that do not appear were unable to provide data.

NA = Data were unavailable or not comparable.

QUALIFYING FOOTNOTES:

The absence of a qualifying footnote indicates that data are complete.

† 1999 data for Mississippi Circuit Court are repeated for 2000 and 2001 since data were not available. 2003 data for the Pennsylvania Court of Common Pleas are preliminary data. 2000 data for Wyoming are repeated for 2001 and 2002 since data were not available.

- A: The following courts' data are incomplete:
 - California—Superior Court—Total **tort** incoming data do not include cases valued under \$25,000. Data for 1994 and 1996 also do not include partial data from three courts. Data for 1995 also do not include partial data for five courts. Data for 1997 also do not include partial data for five courts. Data for 1998 also do not include partial data for six courts. Data for 1999 -2003 also do not include partial data from several courts. In 2001, data for 1993-1999 were updated using additional data from California.
 - Florida—Circuit Court—Total **tort** incoming data for 2002 do not include reopened cases.
 - Hawaii—Circuit Court—Total **tort** incoming data for 1994-1998 do not include a small number of District Court transfers reported with other civil cases.
 - Maryland—Circuit Court—Total **tort** incoming data for 1994-2003 do not include some cases reported with other civil cases.
 - Michigan—Court of Claims—Total **tort** incoming data for 2002-2003 do not include some cases reported with other civil cases.

- Nevada—District Court—Total **tort** incoming data for 2000 do not include partial data from several courts.
- New Hampshire—Superior Court—Total tort incoming data for 1998-2003 do not include some cases reported with other civil cases.
- New Jersey—Superior Court—Total **tort** incoming data for 1994-1997 do not include some cases reported with other civil cases.
- Pennsylvania—Court of Common Pleas—Total tort incoming data for 2003 do not include some cases reported with other civil cases.
- Puerto Rico—Court of First Instance—Total **tort** incoming data for 1995-2002 do not include cases from the Municipal Division.
- Texas—District Court—Total **tort** incoming data for 1994-2003 do not include data from several courts.
- West Virginia—Circuit Court—Total **tort** incoming data for 1997-2003 do not include most cases reported with other civil cases.
- Wyoming—District Court—Total **tort** incoming data for 1996 do not include cases from two counties. For 1994-1995 and 1997-1999, one county did not report tort data.

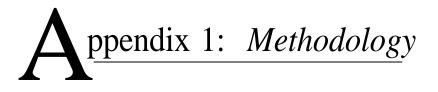
B: The following courts' data are overinclusive:

Alabama—Circuit Court—Total tort incoming data for 1994-1998 include some postconviction remedy proceedings.

- Puerto Rico—Court of First Instance—Total **tort** incoming data for 1994 include **civil appeals** cases.
- Utah—District Court—Total **tort** incoming data for 1994-1995 include de novo **appeals** from the Justice Court.

* Additional court information:

Arizona—Superior Court—Tort reform legislation caused the tort caseload to increase dramatically in 1994.



Court Statistics Project: Goals and Organization

The Court Statistics Project of the National Center for State Courts compiles and reports comparable court caseload data from the 50 states, the District of Columbia, and Puerto Rico. Project publications and technical assistance encourage greater uniformity in how individual state courts and state court administrative offices collect and publish caseload information. Progress toward these goals should result in more meaningful and useful caseload information for judges, court managers, and court administrators.

The *State Court Caseload Statistics: Annual Report* series is a cooperative effort of the Conference of State Court Administrators (COSCA) and the National Center for State Courts (NCSC). Responsibility for project management and staffing is assumed by the NCSC's Court Statistics Project. COSCA, through its Court Statistics Committee, provides policy guidance and review. The Court Statistics Committee includes members of COSCA and representatives of state court administrative offices, the National Conference of Appellate Court Clerks, the National Association for Court Management, and the academic community. Preparation of the 2003 caseload report was funded by an ongoing grant from the Bureau of Justice Statistics (2003-BJ-CX-K103) to the NCSC.

In addition to preparing publications, the Court Statistics Project responds to thousands of requests for information and assistance each year. These requests come from a variety of sources, including state court administrative offices, local courts, individual judges, federal and state agencies, legislators, the media, academic researchers, students, and NCSC staff.

Evolution of the Court Statistics Project

During the Court Statistics Project's original data compilation efforts, the *State of the Art* and *State Court Caseload Statistics: 1975 Annual Report*, classification problems arose from the multitude of categories and terms used by the states to report their caseloads. This suggested the need for a model annual report and a statistical dictionary of terms for court usage.

The *State Court Model Statistical Dictionary* provided the first set of common terminology, definitions, and usage for reporting appellate and trial court caseloads. Terms for reporting data on case disposition methods were provided in the *Dictionary* and in other project publications. The classification scheme and associated definitions served as a model framework for developing comparable and useful data. A second edition of the *State Court Model Statistical Dictionary* was published in 1989, consolidating and revising the original 1980 version and the 1984 *Supplement*.

Once a set of recommended terms was adopted, the project's focus shifted to

assessing the comparability of caseload data reported by the courts to those terms. It became particularly important to detail the subject matter jurisdiction and methods of counting cases in each state court. Problems related to categorizing and counting cases in the trial and appellate courts were resolved through the development of the *1984 State Trial Court Jurisdiction Guide for Statistical Reporting* and the *1984 State Appellate Court Jurisdiction Guide for Statistical Reporting*. The introduction to the 1981 report detailed the impact of the *Trial Court Jurisdiction Guide* on the Court Statistics Project data collection and the introduction to the 1984 report described the effect of the *Appellate Court Jurisdiction Guide*.

The *State Court Guide to Statistical Reporting*, originally published in 2004, represents the Court Statistics Project's new data reporting format. Building upon the *State Court Model Statistical Dictionary*, the *Guide* includes expanded case type classification matrices, definitions for case types that were not included in the original *Dictionary*, and more detailed manner of disposition categories. The *Guide* serves as the model reporting framework for developing comparable and useful data.

The *State Court Organization* series serves as a valuable complement to the *Report* series. *State Court Organization 1998* is a reference book that describes in great depth the structure, organization, and management of the state trial and appellate courts. An updated edition of *State Court Organization* is scheduled for publication in late 2005.

Sources of Data

Information for the national caseload databases comes from published and unpublished sources supplied by state court administrators and appellate court clerks. Published data typically come from official state court annual reports, which vary widely in form and detail. Although constituting the most reliable and valid data available at the state level, they arrive from statistical data filed monthly, quarterly, or annually by numerous local jurisdictions and, in most states, several trial and appellate court systems. Moreover, these caseload statistics are primarily collected to assist states in managing their own systems and are not prepared specifically for inclusion in the COSCA/NCSC caseload statistics report series.

Some states either do not publish an annual report or publish only limited caseload statistics for either trial or appellate courts. The Court Statistics Project receives unpublished data from those states in a wide range of forms, including internal management memos, computer-generated output, and the project's statistical and jurisdictional profiles, which are updated by state court administrative office staff.

Extensive telephone contact and follow-up correspondence are used to collect missing data, confirm the accuracy of available data, and determine the legal jurisdiction of each court. Information is also collected concerning the number of judges per court or court system (from annual reports, offices of state court administrators, and appellate court clerks); the state population (based on Bureau of the Census revised estimates); and special characteristics regarding subject matter jurisdiction and court structure. Appendix 2 lists the source of each state's 2003 caseload statistics.

Data Collection Procedures

The following outline summarizes the major tasks involved in compiling the 2003 caseload data reported in this volume:

A. The 2003 state reports were evaluated to note changes in the categories and terminology used for data reporting, changes in the range of available data, and changes in the state's court organization or jurisdiction. This entailed a direct comparison of the 2003 material with the contents of individual states' 2002 annual reports. Project staff used a copy of each state's 2002 trial and appellate court statistical spreadsheets, trial and appellate court jurisdiction guides, and the state court structure chart as worksheets for gathering the 2003 data. Use of the previous year's spreadsheets provides the data collector with a reference point to identify and replicate the logic used in the data collection and ensures consistency over time in the report series. The caseload data were entered onto the 2003 spreadsheets. Caseload terminology is defined by the *State Court Guide to Statistical Reporting*.

In 2003, project staff also implemented the trial court "Caselaod Summary" matrices of the *State Court Guide to Statistical Reporting*. The implementation of the *Guide* matrices necessitated a review of all the trial court data elements reported by each state to ensure that the 2003 data was consistent with the *Guide's* recommended case type definitions and classifications. Trial court trend data was also reviewed and updated, when needed, to ensure consistency both with the *Guide* recommendations and over time.

B. Caseload numbers were screened for significant changes from the previous year. A record that documents and, where possible, explains such changes is maintained. This process serves as another reliability check by identifying statutory, organizational, or procedural changes that potentially had an effect on the size of the reported court caseload.

C. The data were then transferred from the handwritten copy to computer databases that are created as Excel spreadsheets. Mathematical formulas are embedded in each spreadsheet to compute the caseload totals. Linked spreadsheets contain the information on the number of judges, court

jurisdiction, and state population needed to generate caseload tables for the 2003 report.

D. After the data were entered and checked for entry errors and internal consistency, individual spreadsheets were generated for the appellate and trial courts using Excel software. The spreadsheet relates the total for each model reporting category to the category or categories the state used to report its caseload numbers.

E. Trial and appellate court spreadsheets for all 50 states, the District of Columbia, and Puerto Rico are sent directly to the states' administrative offices of the courts and/or the appellate court clerks' offices for verification. This step in the data collection process (which began with the 1989 report) provides further assurance of data accuracy and often yields the bonus of additional caseload data or improved information on the content and accuracy of the data.

F. The final databases are stored in SPSS and Excel at the NCSC. The annual CSP databases are also archived with the Inter-University Consortium for Political and Social Research (ICPSR) at the University of Michigan.

Ongoing Data Collection

Four basic types of data elements are collected by the Court Statistics Project: (1) trial court caseload statistics, (2) trial court jurisdictional/organizational information, (3) appellate court caseload statistics, and (4) appellate court jurisdictional/organizational information.

For trial courts, emphasis is placed on reporting the total number of civil, domestic relations, criminal, juvenile, and traffic/other violation cases according to the model reporting format. Each of these major case categories can be reduced to more specific case sub-categories and/or case types. For example, civil consists of the sub-categories of tort, contract, real property, probate/estate, civil appelas, and miscellaneous civil as well as the case types of small claims,mental health, and "other" civil. The sub-categories, however, can be further refinedinto specific case types; for example, the tort sub-category can be divided into automobile tort, intentional tort, medical and legal malpractice, premises liability, product liability, and slander/libel/defamation cases.

The *State Court Guide to Statistical Reporting* recommends that trial court caseload statistics be collected for "pending", "incoming", and "outgoing" cases. Pending caseloads are the sum of active and inactive pending cases at the beginning and end of the reporting period. Incoming caseloads are the sum of those cases that are *newly filed*, *reopened*, and *reactivated*. Outgoing caseloads are the sum of *entries of judgment*, *reopened disposi-*

tions, and cases that were *placed on inactive status*. With the implementation of the *Guide's* trial court "Caseload Summary" matrix, project staff requested that each state report caseloads in each of these ten categories. All numbers that are received are entered into the database for each case type.

The trial court jurisdictional profile collects an assortment of information relevant to the organization and jurisdiction of each trial court system. Before the use of Excel spreadsheets for reporting statistical data, the main purpose of the profile was to translate the terminology used by the states when reporting statistical information into generic terms recommended by the *State Court Model Statistical Dictionary*, *1989*. The jurisdictional profile currently collects information on number of courts, number of judges, methods of counting cases, availability of jury trials, and dollar amount jurisdiction of the court.

There are also statistical spreadsheets and jurisdiction guides for each state appellate court. Two major case types are used on the statistical spreadsheet: mandatory cases that the court must hear on the merits as appeals of right and discretionary petition cases that the court decides whether to accept and then reach a decision on the merits. The statistical spreadsheet also contains the number of petitions granted if it can be determined. Mandatory and discretionary petitions are further differentiated by whether the case is a review of a final trial court judgment or some other matter, such as a request for interlocutory or postconviction relief. When possible, the statistics are classified according to subject matter, chiefly civil, criminal, juvenile, disciplinary, or administrative agency.

The appellate court jurisdiction guide contains information about each court, including number of court locations, number of justices/judges, number of legal support personnel, point at which appeals are counted as cases, procedures used to review discretionary petitions, and use of panels.

Supplementary Data Collection

The Court Statistics Project supplements its ongoing, general data collection efforts by collecting manner of disposition data from the states' general jurisdiction courts. All of the states, the District of Columbia, and Puerto Rico were contacted and asked to supply manner of disposition data to the project. Disposition statistics from these courts present a picture of the way cases are disposed in state trial courts nationally. They are useful in comparing court backlogs, case management systems, and the impact of specialized programs such as arbitration and mediation.

Several obstacles hinder the achievement of comprehensive national statistics on manner of disposition for court cases. First, some states do not collect any disposition data. Second, other states define disposition categories differently, so information may not be comparable. For example, many states have a different definition of what a bench trial is and what is considered a hearing before a judge. States with a very high bench trial rate are using a more liberal definition of what constitutes a bench trial. Third, the mix of cases included in disposition totals may vary. For example, some states report contested and uncontested divorce cases together, while others do not. Also, differences in subject matter jurisdiction, court structure, and units for counting cases will affect the use of manner of disposition statistics.

Completeness

States vary in their ability to report comprehensive and complete manner of disposition data. For example, in criminal cases, Arizona and Maryland reported only trial dispositions while Louisiana provided the number of criminal cases disposed by jury trials only.

Comparability

Comparability is possible when states count trials similarly, use similar methods for counting cases, and report information for a similar range of case types. The point at which a state counts a jury trial varies widely. The table below shows the relative use of alternative trial definitions.

The definitional differences for trials explain some of the variation in trial rates. Generally, most states providing data define a trial in a way that inflates the number of cases disposed at trial.

Definitions	Number of states which use definition for criminal	Number of states which use definition for civil
 A jury trial is counted when a jury is selected, empaneled, or sworn. A nonjury trial is counted when evidence is first introduced or first witness is sworn. 	36	35
B) A jury trial is counted at introduction or swearing of first witness. A nonjury trial is counted when evidence is first introduced or swearing of first witness.	2	2
C) A jury trial is counted at verdict or decision.A nonjury trial is counted at the decision.	14	15

On the criminal side, courts vary in the point at which they count a case as initially filed. Most states count a criminal case as filed at the information or indictment, although some use the arraignment. Courts also differ in case unit of count. As shown on the opposite page, states differ on whether they count charges, defendants, or indictments.

Definitions for unit of count—Criminal	Number of states
Single Defendant/Single Charge	3
Single Defendant/Single Incident	30
Single Defendant/Single Incident (maximum number of charges)	0
Single Defendant/One or More Incidents	6
Single Defendant/Varies with Prosecutor	3
Single Defendant/Single Charge	0
One or More Defendants/Single Incident	4
One or More Defendants/One or More Incidents	5
One or More Defendants/Varies with Prosecutor	0
Varies with Prosecutor/Varies with Prosecutor	1
Definition of point of count—Criminal	Number of states
At the filing of the Information or Indictment	38
At the filing of the Information or Complaint	1
At the filing of Complaint (Warrant/Accusation)	6
At the Arraignment (First Appearance)	5
Varies (at filing of the complaint, information, indictment)	2

Footnotes

Footnotes indicate the degree to which a court's statistics conform to the Court Statistics Project's reporting categories defined in the *State Court Guide to Statistical Reporting*. Footnoted caseload statistics are either overinclusive in that they contain case types other than those defined for the term in the *Guide* or underinclusive in that some case types defined for the term in the *Guide* are not included. It is possible for a caseload statistic to contain inapplicable case types while also omitting those which are applicable, making the total or subtotal simultaneously overinclusive and underinclusive.

The 2003 report uses a simplified system of footnotes. An "A" footnote indicates that the caseload statistic for a statewide court system does not include some of the recommended case types; a "B" footnote indicates that the statistic includes some extraneous case types; a "C" footnote indicates that the data are both incomplete and overinclusive. The text of the footnote explains for each court system how the caseload data differ from the reporting category recommended in the *State Court Guide to Statistical Reporting*. Caseload statistics that are not qualified by a footnote conform to the *Guide*'s definition.

Incoming and outgoing caseloads are also affected by the unit and method of count used by the states, differing subject matter and dollar amount jurisdiction, and different court system structures. Most of these differences are described in the figures found in this volume and are summarized in the court structure chart for each state. The most important differences are reported in summary form in the main caseload tables.

Variations in Reporting Periods

As indicated in Figure A, most states report data by calendar year, others by fiscal year, and a few appellate courts by court term. Therefore, the 12-month period covered in this report is not the same for all courts.

This report reflects court organization and jurisdiction in 2003. Since 1975, new courts have been created at both the appellate and trial level, additional courts report data to the Court Statistics Project, and courts may have merged and/or changed counting or reporting methods. The dollar amount limits of civil jurisdiction in many trial courts also vary. Care is therefore required when comparing 2003 data to previous years. The trend analysis used in this report offers a model for undertaking such comparisons.

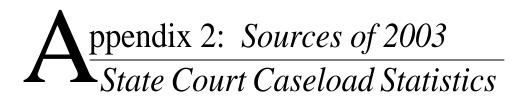
Final Note

Comments, corrections, suggestions, and requests for information can be sent to:

Director, Court Statistics Project National Center for State Courts 300 Newport Avenue Williamsburg, VA 23185-4147

Phone: (800) 616-6109 Fax: (757) 564-2098

www.ncsconline.org/D_Research/csp/CSPFORM.HTM



Sources of 2003 State Court Caseload Statistics

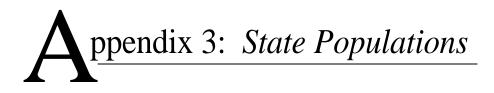
State	Courts of Last Resort	Intermediate Appellate	General Jurisdiction	Limited Jurisdiction
Alabama	The Unified Judicial System of Alabama, 2003 Annual Report & Statistics www.alacourt.gov	Data provided by the Clerk of the Court of Civil Appeals and The Unified Judicial System of Alabama, 2003 Annual Report & Statistics www.alacourt.gov	The Unified Judicial System of Alabama, 2003 Annual Report & Statistics www.alacourt.gov	
Alaska	Alaska Court System, 2003 Annual Report.	Alaska Court System, 2003 Annual Report.	Alaska Court System, 2003 Annual Report	Alaska Court System, 2003 Annual Report.
Arizona	The Arizona Courts 2003 Data Book Volume 1 www.supreme.state.az.us	The Arizona Courts 2003 Data Book Volume 1 www.supreme.state.az.us	The Arizona Courts 2003 Data Book Volumes 1 & 2 www.supreme.state.az.us	The Arizona Courts 2003 Data Book Volume 2 www.supreme.state.az.us
Arkansas	Data provided by the Clerk of Court and Statistical Supple- ment to the 2003 Annual Report of the Arkansas Judiciary.	Data provided by the Clerk of Court and Statistical Supple- ment to the 2003 Annual Report of the Arkansas Judiciary.	Data provided by the Clerk of Court and Statistical Supplement to the 2003 Annual Report of the Arkansas Judiciary.	Statistical Supplement to the 2003 Annual Report of the Arkansas Judiciary.
California	Judicial Council of California, 2004 Court Statistics Report www.courtinfo.ca.gov	Judicial Council of California, 2004 Court Statistics Report www.courtinfo.ca.gov	Judicial Council of California, 2004 Court Statistics Report www.courtinfo.ca.gov	
Colorado	Colorado Judicial Branch FY2003 Annual Statistical Report www.courts.state.co.us	Colorado Judicial Branch FY2003 Annual Statistical Report www.courts.state.co.us	Colorado Judicial Branch FY 2003 Annual Statistical Report www.courts.state.co.us	Colorado Judicial Branch FY 2003 Annual Statistical Report www.courts.state.co.us
Connecticut	Data provided by the Clerk of the Appellate Court.	Data provided by the Appellate Court Clerk.	Data provided by the Office of the Chief Court Administrator.	Data provided by the Office of the Chief Court Administrator.
Delaware	2003 Statistical Report of the Delaware Judiciary www.courts.state.de.us		2003 Statistical Report of the Delaware Judiciary www.courts.state.de.us	2003 Statistical Report of the Delaware Judiciary www.courts.state.de.us
District of Columbia	District of Columbia Courts, 2003 Annual Report.		District of Columbia Courts, 2003 Annual Report.	
Florida	Data provided by the Office of the State Court Administrator.	Data provided by the Office of the State Court Administrator.	Florida's Trial Courts FY2002- 2003 Statistical Reference Guide	Florida's Trial Courts FY2002- 2003 Statistical Reference Guide
Georgia	Data provided by the Clerk of the Supreme Court.	Data provided by the Clerk of the Court of Appeals.	Data provided by the State Court Administrator.	Data provided by the State Court Administrator.
Hawaii	The Judiciary, State of Hawaii: 2003 Statistical Supplement www.courts.state.hi.us	The Judiciary, State of Hawaii: 2003 Statistical Supplement www.courts.state.hi.us	The Judiciary, State of Hawaii: 2003 Statistical Supplement www.courts.state.hi.us	The Judiciary, State of Hawaii: 2003 Statistical Supplement www.courts.state.hi.us
Idaho	2003 Annual Report of the Idaho Courts www.isc.idaho.gov	2003 Annual Report of the Idaho Courts www.isc.idaho.gov	2003 Annual Report of the Idaho Courts www.isc.idaho.gov	2003 Annual Report of the Idaho Courts www.isc.idaho.gov
Illinois	Annual Report of the Illinois Courts, Statistical Summary 2003 www.state.il.us/court	Annual Report of the Illinois Courts, Statistical Summary 2003 www.state.il.us/court	Annual Report of the Illinois Courts, Statistical Summary 2003 www.state.il.us/court	
Indiana	Data provided by the Clerk of the Supreme Court.	Data provided by the Appellate Court Clerk.	Data provided the Supreme Court Division of State Court Administration.	Data provided by the Supreme Court Division of State Court Administration

State	Courts of Last Resort	Intermediate Appellate	General Jurisdiction	Limited Jurisdiction
lowa	Data provided by the Clerk of the Appellate Court.	Data provided by the Clerk of the Appellate Court.	Data provided by the State Court Administrator.	
Kansas	Annual Report of the Courts of Kansas: FY 2003.	Annual Report of the Courts of Kansas: FY 2003.	Annual Report of the Courts of Kansas: FY 2003.	Annual Report of the Kansas Municipal Courts: FY 2003.
Kentucky	Data provided by the Clerk of the Supreme Court.	Data provided by the Clerk of the Court of Appeals.	FY2004 Historical Reports www.kycouts.net	FY2004 Historical Reports www.kycouts.net
Louisiana	Supreme Court of Louisiana Annual Report 2003 of the Judicial Council of the Supreme Court.	Data provided by the Judicial Administrator.	Data provided by the Judicial Administrator.	Data provided by the Judicial Administrator.
Maine	Data provided by the Adminis- trative Office of the Courts.		Data provided by the Administrative Office of the Courts.	Data provided by the Administrative Office of the Courts.
Maryland	Maryland Judiciary Annual Report 2002-2003: Statistical Abstract and Court Related Agencies www.courts.state.md.us	Maryland Judiciary Annual Report 2002-2003: Statistical Abstract and Court Related Agencies www.courts.state.md.us	Maryland Judiciary Annual Report 2002-2003: Statistical Abstract and Court Related Agencies www.courts.state.md.us	Maryland Judiciary Annual Report 2002-2003: Statistical Abstract and Court Related Agencies www.courts.state.md.us
Massachusetts	Data not available.	Data provided by the Clerk of the Appeals Court.	Trial Court Statistics www.mass.gov/courts	Trial Court Statistics www.mass.gov/courts
Michigan	Data provided by the Clerk of the Supreme Court.	Data provided by the Clerk of the Court of Appeals.	Michigan Supreme Court, 2003 Annual Reporting Statistical Supplement www.courts.michigan.gov	Michigan Supreme Court, 2003 Annual Reporting Statistical Supplement www.courts.michigan.gov
Minnesota	Data provided by the State Court Administrator.	Data provided by the State Court Administrator.	Data provided by the State Court Administrator.	
Mississippi	Data provided by the Appellate Court Clerk.	Data provided by the Appellate Court Clerk.	Data provided by the Administrative Office of the Courts.	Data provided by the Administrative Office of the Courts.
Missouri	Missouri Judicial Report Supplement, FY 2003.			
Montana	Data provided by the State Court Administrator.		Judiciary of the State of Montana, 2003 Annual Report www.lawlibrary.state.mt.us	Judiciary of the State of Montana, 2003 Annual Report www.lawlibrary.state.mt.us
Nebraska	The Courts of Nebraska, 2003 Supreme Court and Court of Appeal Annual Caseload Report. court.nol.org	The Courts of Nebraska, 2003 Supreme Court and Court of Appeal Annual Caseload Report. court.nol.org	2003 Annual Caseload Report for all Nebraska Courts. court.nol.org	2003 Annual Caseload Report for all Nebraska Courts. court.nol.org
Nevada	Annual Report of the Nevada Judiciary, FY 2003		Annual Report of the Nevada Judiciary, FY 2003	Annual Report of the Nevada Judiciary, FY 2003
New Hampshire	Data provided by the Clerk of the Supreme Court.		Data provided by the Director, Administrative Office of the Courts.	Data provided by the Director, Admininistrative Office of the Courts.
New Jersey	Judiciary of the State of New Jersey, 2002-2003 Annual Report. www.judiciary.state.nj.us	Judiciary of the State of New Jersey, 2002-2003 Annual Report. www.judiciary.state.nj.us	Data provided by the Administrative Office of the Courts.	Data provided by the Administrative Office of the Courts.

State	Courts of Last Resort	Intermediate Appellate	General Jurisdiction	Limited Jurisdiction	
New Mexico	Data provided by the Clerk of the Supreme Court.	Data provided by the Clerk of the Court of Appeals.	New Mexico State Court 2003 Annual Report www.nmcourts.com	New Mexico State Court 2003 Annual Report www.nmcourts.com	
New York	Data were provided by the Clerk of the Court of Appeals.	Data provided by the Office of Court Administration.	Data were provided by the Chief Administrator of Courts.	Data were provided by the Chief Administrator of Courts.	
North Carolina	2002-03 North Carolina Courts Statistical and Operational Summary. www.nccourts.org2002-03 North Carolina Courts Statistical and Operational Summary. www.nccourts.org2002-03 North Carolina Courts Statistical and Operational Summary. www.nccourts.org		Statistical and Operational Summary. Statistical and Operational		
North Dakota	Data provided by the Clerk of the Supreme Court.		Data provided by the Administra- tive Office of the Courts.	North Dakota Courts Annual Report, 2003. www.court.nd.us	
Ohio	Data provided by the Clerk of the Supreme Court.	The Ohio Courts Summary, 2003.	The Ohio Courts Summary, 2003.	The Ohio Courts Summary, 2003.	
Oklahoma	Data not available.	Data not available.	Data not available.	Data not available.	
Oregon	Data provided by the Clerk of the Supreme Court.	Data provided by the Clerk of Court of Appeals.	Data provided by the State Court Administrator.	Data provided by the State Court Administrator.	
Pennsylvania	2003 Caseload Statistics of the Unified Judicial System of Pennsylvania www.aopc.org	Annual Report 2003, Superior Court of Pennsylvania www.superior.court.state.pa.us & Commonwealth Court of Pennsylvania, 2003 Statistical Report www.superior.court.state.pa.us	Data provided by the State Court Administrator.	Data provided by the State Court Administrator.	
Puerto Rico	Data provided by the Office of Courts Administration.	Data provided by the Office of Courts Administration.	Data provided by the Administra- tive Director of Courts.		
Rhode Island	Data provided by the Clerk of the Supreme Court.		Data provided by the Administra- tive Office of the Courts.	Data provided by the Administrative Office of the Courts.	
South Carolina	Data provided by the Clerk of the Supreme Court.	Data provided by the Clerk of the Court of Appeals.	Data provided by the Office of South Carolina Court Administra- tion.	Data provided by the Office of South Carolina Court Administration and Probate Court Workload Reports www.judicial.state.sc.us. Magistrate Court and Municipal Court data not available.	
South Dakota	FY 2003 Annual Report of South Dakota Unified Judicial System.		FY 2003 Annual Report of South Dakota Unified Judicial System.		
Tennessee	Annual Report of the Tennessee Judiciary, 2002-2003.	Annual Report of the Tennessee Judiciary, 2002- 2003 and some data provided by the Clerk of the Court of Criminal Appeals.	Annual Report of the Tennessee Judiciary, 2002-2003.	Annual Report of the Tennes- see Judiciary, 2002-2003 and 2003 TCJFCJ Annual Report www.state.tn.us/tcjfcj	

_

State	Courts of Last Resort	Intermediate Appellate	General Jurisdiction	Limited Jurisdiction
Texas	Texas Judicial System FY 2003 Annual Report. www.courts.state.tx.us	Texas Judicial System FY 2003 Annual Report. www.courts.state.tx.us	Texas Judicial System FY 2003 Annual Report. www.courts.state.tx.us	Texas Judicial System FY 2003 Annual Report. www.courts.state.tx.us
Utah	Utah State Courts: 2004 Annual Report to the Community. www.utcourts.gov	Utah State Courts: 2004 Annual Report to the Community. www.utcourts.gov	Utah Courts Caseload Statistics www.utcourts.gov	Utah Courts Caseload Statistics www.utcourts.gov
Vermont	Vermont Judiciary Statistics, FY 2003 www.vermontjudiciary.org		Vermont Judiciary Statistics, FY 2003 www.vermontjudiciary.org	Vermont Judiciary Statistics, FY 2003 www.vermontjudiciary.org
Virginia	The Virginia 2003 State of the Judiciary Report. www.courts.state.va.us	The Virginia 2003 State of the Judiciary Report. www.courts.state.va.us	The Virginia 2003 State of the Judiciary Report. www.courts.state.va.us	The Virginia 2003 State of the Judiciary Report. www.courts.state.va.us
Washington	Supreme Court 2003 Annual Caseload Report www.courts.wa.gov	Court of Appeals 2003 Annual Caseload Report www.courts.wa.gov	Superior Court 2003 Annual Caseload Report www.courts.wa.gov	Courts of Limited Jurisdiction 2003 Annual Caseload Report www.courts.wa.gov
West Virginia	Data provided by the Clerk of the Supreme Court.		Data provided by the Administrative Office of the Courts.	Data provided by the Administrative Office of the Courts.
Wisconsin	Supreme Court Monthly Statistical Report: Cumulative January 1, 2003 through December 31, 2003 www.courts.state.wi.us	Court of Appeals Annual Report, 2003 www.courts.state.wi.us	Circuit Court 2003 Statistical Reports www.courts.state.wi.us	Municipal Court 2003 Statistical Reports www.courts.state.wi.us
Wyoming	Data provided by the Clerk of the Supreme Court.		Data provided by the Administrative Office of the Courts.	Data provided by the Administrative Office of the Courts.



State Populations

Resident Population, 2003

		Population (in thousands)	
	2003	2003	2003
State or territory	Juvenile	Adult	Total
Alabama	1,139	3,362	4,501
Alaska	197	452	649
Arizona	1,484	4,096	5,581
Arkansas	692	2,033	2,726
California	9,687	25,797	35,484
Colorado	1,165	3,386	4,551
Connecticut	860	2,623	3,483
Delaware	203	615	817
District of Columbia	113	450	563
Florida	3,880	13,139	17,019
	2 201		0 5/0
Georgia	2,301	6,259	8,560
Hawaii	307	951	1,258
Idaho	389	977	1,366
Illinois	3,303	9,351	12,654
Indiana	1,605	4,591	6,196
lowa	739	2,205	2,944
Kansas	722	2,002	2,724
	1,013	3,105	4,118
Kentucky	1,227	3,103	4,496
Louisiana	308	998	1,306
Maine	308	770	1,300
Maryland	1,410	4,099	5,509
Massachusetts	1,518	4,915	6,433
Michigan	2,631	7,449	10,080
Minnesota	1,326	3,734	5,059
Mississippi	787	2,095	2,881
		4.250	5 704
Missouri	1,455	4,250	5,704
Montana	234	684	918
Nebraska	457	1,282	1,739
Nevada	574	1,667	2,241
New Hampshire	322	966	1,288
NewJersey	2,142	6,496	8,638
NewMexico	525	1,350	1,875
NewYork	4,740	14,450	19,190
North Carolina	2,051	6,356	8,407
North Dakota	158	475	634
			001
Ohio	2,905	8,531	11,436
Oklahoma	909	2,602	3,512
Oregon	879	2,680	3,560
Pennsylvania	2,943	9,422	12,365
Puerto Rico	1,113	2,765	3,879
	1,110	2,700	0,017

Resident Population, 2003 (continued)

	Population (in thousands)						
	2003	2003	2003				
State or territory	Juvenile	Adult	Total				
Rhode Island	254	822	1.076				
South Carolina	1,045	3,102	4,147				
SouthDakota	205	559	764				
ennessee	1,437	4,405	5,842				
Texas	6,237	15,881	22,119				
Itah	757	1,594	2,351				
ermont	150	469	619				
'irginia	1,817	5,569	7,386				
Vashington	1,576	4,556	6,131				
Vest Virginia	404	1,407	1,810				
Visconsin	1,395	4,077	5,472				
Vyoming	131	370	501				

Source: U.S. Bureau of the Census, 2004.

Total State Population for Trend Tables, 1994-2003

				F	Population (in	thousands)					
State or territory	1994	1995	1996	1997	1998	1999	2000	2001	2002	2003	
olate of territory	1771	1770	1770	1777	1770	1777	2000	2001	2002	2000	
Alabama	4,219	4,253	4,273	4,319	4,352	4,370	4,447	4,464	4,487	4,501	
Alaska	606	604	607	609	614	620	627	635	644	649	
Arizona	4,075	4,218	4,428	4,555	4,669	4,778	5,131	5,307	5,456	5,581	
Arkansas	2,453	2,484	2,510	2,523	2,538	2,551	2,673	2,692	2,710	2,726	
California	31,431	31,589	31,878	32,268	32,667	33,145	33,872	34,501	35,116	35,484	
Colorado	3,656	3,747	3,823	3,893	3,971	4,056	4,301	4,418	4,507	4,551	
Connecticut	3,275	3,275	3,274	3,270	3,274	3,282	3,406	3,425	3,461	3,483	
Delaware	706	717	725	732	744	754	784	796	807	817	
District of Columbia	570	554	543	529	523	519	572	572	571	563	
Florida	13,953	14,166	14,400	14,654	14,916	15,111	15,982	16,397	16,713	17,019	
	7 055	7.004	7.050	7 404	7 (10	7 700	0.407		0 5 (0	0.5/0	
Georgia	7,055	7,201	7,353	7,486	7,642	7,788	8,186	8,384	8,560	8,560	
Hawaii Idaho	1,179 1,133	1,187 1,163	1,184 1,189	1,187 1,210	1,193 1,229	1,185 1,252	1,212 1,294	1,224 1,321	1,245 1,341	1,258 1,366	
Illinois	1,133	11,830	1,109	11,896	12,045	12,128	12,419	12,482	12,601	12,654	
Indiana	5,752	5,803	5,841	5,864	5,899	5,943	6,080	6,115	6,159	6,196	
	-,										
lowa	2,829	2,842	2,852	2,852	2,862	2,869	2,926	2,923	2,937	2,944	
Kansas	2,554	2,565	2,572 3,884	2,595 3,908	2,629 3,936	2,654 3,961	2,688	2,695	2,716	2,724	
Kentucky Louisiana	3,827 4,315	3,860 4,342	3,884 4,351	3,908 4,352	3,930 4,369	3,901 4,372	4,042 4,469	4,066 4,465	4,093 4,483	4,118 4,496	
Maine	1,240	1,241	1,243	4,352	4,309	1,253	1,275	1,287	1,294	1,306	
Wallie	1,210	1,271	1,210	1,212	1,211	1,200	1,275	1,207	1,277	1,500	
Maryland	5,006	5,042	5,072	5,094	5,135	5,172	5,296	5,375	5,458	5,509	
Massachusetts	6,041	6,074	6,092	6,118	6,147	6,175	6,349	6,379	6,428	6,433	
Michigan	9,496	9,549	9,594	9,774	9,817	9,864	9,938	9,991	10,050	10,080	
Minnesota	4,567	4,610	4,658	4,686	4,725	4,776	4,919	4,972	5,020	5,059	
Mississippi	2,669	2,697	2,716	2,731	2,752	2,769	2,845	2,858	2,872	2,881	
Missouri	5,278	5,324	5,359	5,402	5,439	5,468	5,595	5,630	5,673	5,704	
Montana	856	870	879	879	880	883	902	904	909	918	
Nebraska	1,623	1,637	1,652	1,657	1,663	1,666	1,711	1,713	1,729	1,739	
Nevada New Hampshire	1,457 1,137	1,530 1,148	1,603 1,162	1,677 1,173	1,747 1,185	1,809 1,201	1,998 1,236	2,106 1,259	2,173 1,275	2,241 1,288	
New Hampshire	1,137	1,140	1,102	1,175	1,100	1,201	1,230	1,209	1,275	1,200	
New Jersey	7,904	7,945	7,988	8,053	8,115	8,143	8,414	8,484	8,590	8,638	
New Mexico	1,654	1,685	1,713	1,730	1,737	1,740	1,819	1,829	1,855	1,875	
New York	18,169	18,136	18,185	18,137	18,175	18,197	18,976	19,011	19,158	19,190	
North Carolina	7,070	7,195	7,323	7,425	7,546	7,651	8,049	8,186	8,320	8,407	
North Dakota	638	641	644	641	638	634	642	634	634	634	
Ohio	11,102	11,151	11,173	11,186	11,209	11,257	11,353	11,374	11,421	11,436	
Oklahoma	3,258	3,278	3,301	3,317	3,347	3,358	3,451	3,460	3,494	3,512	
Oregon	3,086	3,141	3,204	3,243	3,282	3,316	3,421	3,473	3,522	3,560	
Pennsylvania	12,052	12,072	12,056	12,020	12,001	11,994	12,281	12,287	12,335	12,365	
Puerto Rico	3,686	3,719	3,733	3,806	3,857	3,890	3,809	3,857	3,859	3,879	
Rhode Island	997	990	990	987	988	991	1,048	1,059	1,070	1,076	
South Carolina	3,664	3,673	3,699	3,760	3,836	3,886	4,012	4,063	4,107	4,147	
South Dakota	721	729	732	738	738	733	755	757	761	764	
Tennessee	5,175	5,256	5,320	5,368	5,431	5,484	5,689	5,740	5,797	5,842	
Texas	18,378	18,724	19,128	19,439	19,760	20,044	20,852	21,325	21,780	22,119	
Utah	1,908	1,951	2,000	2,059	2,100	2,130	2,233	2,270	2,316	2,351	
Vermont	580	585	589	589	591	594	609	613	617	619	
Virginia	6,552	6,618	6,675	6,734	6,791	6,873	7,079	7,188	7,294	7,386	
Washington	5,343	5,431	5,533	5,610	5,689	5,756	5,894	5,988	6,069	6,131	
West Virginia	1,822	1,828	1,826	1,816	1,811	1,807	1,808	1,802	1,802	1,810	
Wisconsin	5,082	5,123	5,160	5,170	5,224	5,250	5,364	5,402	5,441	5,472	
Wyoming	476	480	481	480	481	480	494	494	499	501	
TOTAL	264,027	266,475	269,017	271,442	274,156	276,580	285,231	288,654	292,228	294,564	
	204,027	200,473	207,017	271,442	2/4,100	210,000	203,231	200,034	272,220	274,304	

Source: U.S. Bureau of the Census, 2004.

State Court Organization 1998

The Bureau of Justice Statistics and the National Center for State Courts announce *State Court Organization*, *1998*. Copies are available from the National Criminal Justice Reference Service and also on the Internet at http:// www.ojp.usdoj.gov/bjs/abstract/sco98.htm. The newest edition covers most of the topics included in the 1993 edition and several new topics as well. Notable additions are tables on court automation, specialized courts, the administrative authority of presiding trial court judges, and the processing of domestic violence cases. A table of contents appears below:

1. Courts and Judges

- 1 Appellate Courts in the United States
- 2 Number of Appellate Court Justices
- 3 Trial Courts and Trial Court Judges of the United States

2. Judicial Selection and Service

- 4 Selection of Appellate Court Judges
- 5 Terms of Appellate Court Judges
- 6 Qualifications to Serve as an Appellate Court Judge
- 7 Selection and Terms of Trial Court Judges
- 8 Qualifications to Serve as a Trial Court Judge
- 9 Judicial Nominating Commissions
- 10 Provisions for Mandatory Judicial Education
- 11 Judicial Performance Evaluation
- 12 Judicial Discipline: Investigating and Adjudicating Bodies

3. The Judicial Branch: Governance, Funding, and Administration

- 13 Governance of the Judicial Branch
- 14 The Rule Making Authority of Courts of Last Resort by Specific Areas
- 15 Judicial Councils and Conferences: Composition and Function
- 16 Judicial Compensation Commissions
- 17 Preparation and Submission of the Judicial Branch Budget
- 18 Sources of Trial Court Funding and Staffing by Selected Expenditure Items
- 19 Appellate Court Responsibilities and Staffing by Function
- 20 Administrative Office of the Courts: Trial Court Responsibilities and Staffing by Function
- 21 Court Automation

4. Appellate Courts: Jurisdiction, Staffing, and Procedures

- 22 Mandatory and Discretionary Jurisdiction of Appellate Courts
- 23 Structure of Panels Reviewing Discretionary Petitions
- 24 Clerks of Appellate Courts: Numbers and Method of Selection
- 25 Provisions of Law Clerks to Appellate Court Judges
- 26 Expediting Procedures in Appellate Courts
- 27 Special Calendars in Appellate Courts
- 28 Limitations on Oral Argument in Appellate Courts

- 29 Type of Court Hearing Administrative Agency Appeals
- 5. Trial Courts: Administration, Procedures, Specialized Jurisdiction
 - 30 Authority of Administrative Judges
 - 31 Trial Court Clerks
 - 32 Trial Court Administrators
 - 33 Specialized Court Jurisdiction: Drug Courts
 - 34 Specialized Court Jurisdiction: Family Courts
 - 35 Provisions for Processing Domestic Violence Cases
 - 36 Tribal Courts
 - 37 Media Coverage of Trial and Appellate Courts
 - 38 The Defense of Insanity: Standards and Procedures

6. The Jury

- 39 Trial Juries: Qualifications and Source Lists for Juror Service
- 40 Trial Juries: Exemptions, Excusals, and Fees
- 41 Trial Juries: Who Conducts Voir Dire and the Allocation of Peremptory Challenges
- 42 Trial Juries: Size and Verdict Rules
- 43 Grand Juries: Composition and Functions

7. The Sentencing Context

- 44 Sentencing Statutes: Key Definitions and Provisions for Sentence Enhancement
- 45 Jurisdiction for Adjudication and Sentencing of Felony Cases
- 46 Sentencing Procedures in Capital and Non-Capital Felony Cases
- 47 The Availability of Intermediate Sanctions
- 48 Active Sentencing Commissions/Sentencing Guideline Systems
- 49 Collateral Consequences of a Felony Conviction
- 50 Good Time Accumulation and Parole

8. Court Structure Charts

State Court Organization, 1998, the fourth in a series initiated in 1980, is a joint effort by the Bureau of Justice Statistics, the Conference of State Court Administrators, and the National Center for State Courts.

THE NATIONAL CENTER FOR STATE COURTS



WILLIAMSBURG, VA

300 Newport Avenue Williamsburg, VA 23185-4147

DENVER, CO 1331 17th St., Ste. 402 Denver, CO 80202-1554

ARLINGTON, VA 2425 Wilson Blvd., Ste. 350 Arlington, VA 22201

Association Services (800) 616-6165 Consulting (800) 466-3063 **Education** (800) 616-6206 **Government Relations** (800) 532-0204 Information (800) 616-6164 **International Programs** (800) 797-2545 **Publications** (888) 228-6272 Research (800) 616-6109 **Technology** (888) 846-6746

The National Center for State Courts is an independent, nonprofit, taxexempt organization in accordance with Section 501(c)(3) of the Internal Revenue code. To find out about supporting the work and mission of The National Center, contact The National Center's Development Office at 1-800-616-6110, or development@ncsc.dni.us.